

# **Official Statistics Release**

Early years and childcare inspections and outcomes						
Education, children's services and skills						
5 December 2013						
England						
1 September 2008 to 31 August 2013						
Provisional						
Office for Standards in Education, Children's Services and Skills (Ofsted) Aviation House 125 Kingsway London WC2B 6SE						
Rob Pike						
Louise Butler						
enquiries@ofsted.gov.uk						
pressenquiries@ofsted.gov.uk						
http://www.ofsted.gov.uk/resources/official-statistics-early- years-and-childcare-registered-providers-inspections-and- outcomes						
Ofsted website						
Annual						



# Introduction

This official statistics release reports on early years and childcare inspections that occurred between 1 September 2008 and 31 August 2013 under Section 59 and 60 of the Childcare Act 2006. The arrangements for the regulation and inspection of providers on the Early Years Register changed in September 2012.

Data for inspections carried out between 1 September 2012 and 31 August 2013 under the new arrangements are provisional and subject to change.

## Contents

Introduction2
Key findings
Methodology4
Additional information
Chart 1: Overall effectiveness of early years registered providers inspected between 1 September 2012 and 31 August 2013, by provider type (provisional)
Chart 2: Overall effectiveness of active early years registered providers at their most recent inspection as at 31 August 2013, by provider type (provisional)
Chart 3: Overall effectiveness of active early years registered providers at their most recent inspection as at 31 August 2013, by region (provisional)7
Table 1: Number of early years and childcare provider inspections between 1 September 2012 and31 August 2013, by inspection type (provisional)7
Table 2: Inspection outcomes of early years registered providers inspected between 1 September2012 and 31 August 2013 (provisional)
Table 3: Inspection outcomes of active early years registered providers at their most recentinspection as at 31 August 2013 (provisional)9
Glossary



# **Key findings**

- This report covers the first year of the new inspection framework which began on 1 September 2012. A revised version of this framework was launched on 4 November 2013 and will be covered in subsequent releases.
- Ofsted carried out 16,485 inspections of childcare provision between 1 September 2012 and 31 August 2013. A large majority (90%) were full inspections of providers on the Early Years Register who deliver the Early Years Foundation Stage.
- Of the 14,870 full Early Years Register inspections, two thirds of providers (67%) were judged good or outstanding for overall effectiveness and seven per cent were judged inadequate. The proportion of childminders and providers of childcare on non-domestic premises judged good or outstanding is lower than last year. Although non-domestic providers are still performing slightly better than childminders the proportion judged good or outstanding has dropped more for non-domestic providers than childminders this year, causing the gap between the two provider types to narrow to 2 percentage points (compared to 7 percentage points last year).
- The lower grade profile seen in inspections this year may be partly because the new framework has raised the bar half of providers previously rated outstanding declined by at least one grade at their re-inspection this year. However, it is also due to focusing on the inspection of provision that causes concern, by prioritising the re-inspection of providers previously graded satisfactory, and by bringing forward inspections of providers where information has suggested they may not be meeting requirements and are posing a risk to children. Inspection outcomes for childminders who registered with Ofsted from September 2012 onwards have been particularly strong. These providers underwent a new, tougher registration process including compulsory training prior to registration, and 78% of those inspected were judged good or better at their first inspection. The proportion of inspections of newly registered providers, those where information has suggested they may not be meeting requirements, and re-inspections of satisfactory provision varies considerably by type of provider. This is likely to be the main reason why the gap between the proportion of childminders and non-domestic providers judged good or better has reduced this year.
- In terms of the most recent inspection grades for all providers open at the end of August 2013, 77% of all providers were judged as good or outstanding for overall effectiveness compared to 74% last year. A higher proportion of childcare providers on non-domestic premises were judged to be good or outstanding compared to childminders, at 82% and 75% respectively. Both of these figures are higher than at the end of last year. This increase is a result of 58% of satisfactory providers improving at their inspections this year, as well as weaker providers leaving the early years register.



# Methodology

- 1. The data in this release are from inspections carried out between 1 September 2008 and 31 August 2013.
- 2. This report includes data from inspections carried out since September 2012 under the new inspection arrangements for Early Years providers. A key change is the reduction in the number of judgements that are reported. From September there are now four, including an overall effectiveness judgement. This judgement is comparable with the overall effectiveness judgement made in the previous inspection cycle.
- 3. Statistics relating to inspections carried out between 1 September 2012 and 31 August 2013 are provisional and include inspections in the period where the inspection report was published by 30 September 2013.
- 4. Statistics relating to the most recent inspection outcome of providers include inspections up to the end of the period (31 August 2013), where the inspection report was also published at that date. This means that where the most recent inspection outcome of a provider took place during the period, but the report was not published at the end of the period, it will be excluded from the analysis. Where there is one, the outcome of the next most recent inspection will be included in the analysis instead.
- 5. Early years and childcare providers are allocated to local authority areas according to their postcode, using the National Statistics Postcode Directory. For a small number of providers, local authority and region information was not available at the time of analysis. These providers are categorised as 'Local authority not recorded' and 'Region not recorded'.
- 6. A small proportion of early years registered providers are inspected as part of a school inspection. The outcomes from these providers are not included in this release, but will be covered within Ofsted's official statistics on maintained schools inspection and outcomes and independent schools inspections and outcomes.
- 7. Revisions are published in line with Ofsted's revisions policy for official statistics. For more information about the policy please visit the Ofsted website:

www.ofsted.gov.uk/resources/statistical-notice-ofsted-revisions-policy-for-official-statistics

8. A new inspection framework for providers on the Early Years Register and on the Childcare Register commenced in September 2012, and replaced the framework published in September 2008. The new framework has since been revised for inspections from 4 November 2013 onwards. For more information about the new framework please go to the Ofsted website:

http://www.ofsted.gov.uk/resources/framework-for-regulation-of-provision-early-yearsregister

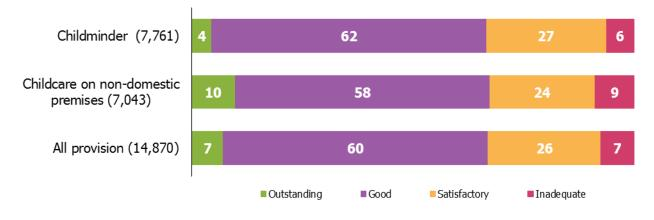


# **Additional information**

All the tables and charts shown in this release, along with additional analysis by provider type, at regional and local authority level, and about other aspects of Ofsted's inspection of early years and childcare providers, are available in Excel format on the Ofsted website in the same location as this document.



#### Chart 1: Overall effectiveness of early years registered providers inspected between 1 September 2012 and 31 August 2013, by provider type (provisional)<sup>123</sup>

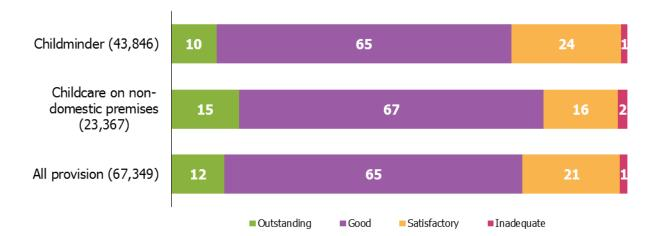


1. Percentages are rounded and do not always add exactly to 100.

2. Childcare on domestic premises is not shown due to the small number of inspections.

3. Includes inspections published by 30 September 2013.

#### Chart 2: Overall effectiveness of active early years registered providers at their most recent inspection as at 31 August 2013, by provider type (provisional) <sup>123</sup>

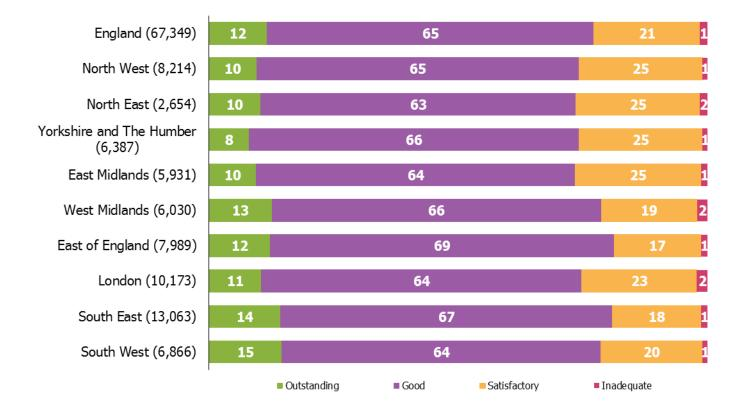


Percentages are rounded and do not always add exactly to 100. 1.

- 2. Data are based on inspections carried out since the introduction of the Early Years Foundation Stage in September 2008 and includes inspections carried out under the new arrangements introduced in September 2012. Includes inspections published by 31 August 2013. 3. Childcare on domestic premises is not shown due to the small number of inspections.



# Chart 3: Overall effectiveness of active early years registered providers at their most recent inspection as at 31 August 2013, by region (provisional) <sup>12</sup>



1. Percentages are rounded and do not always add exactly to 100.

and 31 August 2013, by inspection type (provisional) 12

2. Data are based on inspections carried out since the introduction of the Early Years Foundation Stage in September 2008 and includes inspections carried out under the new arrangements introduced in September 2012. Includes inspections published by 31 August 2013.

# Table 1: Number of early years and childcare provider inspections between 1 September 2012

	All provision	Childminder	Childcare on non- domestic premises	Childcare on domestic premises	Home childcarer
Early years register (full inspection)	14,870	7,761	7,043	66	-
Early years register (no children on roll)	258	236	22	0	-
Childcare register	1,357	181	415	0	761
Total	16,485	8,178	7,480	66	761

1. Figures represent all inspections in this period, including re-inspections and inspections of providers who have since closed.

2. Includes inspections published by 30 September 2013.



# Table 2: Inspection outcomes of early years registered providers inspected between 1 September 2012 and 31 August 2013 (provisional)<sup>1</sup> <sup>2</sup> <sup>3</sup>

	Total	Number of Providers				Percentage of Providers			
	number inspected	Outstanding	Good	Satisfactory	Inadequate (	Outstanding	Good	Satisfactory I	Inadequate
Overall effectiveness: the quality and standards of the provision	14,870	1,052	8,917	3,795	1,106	7	60	26	7
The quality of leadership and management	14,870	1,057	8,914	3,794	1,105	7	60	26	7
The contribution of the provision to the wellbeing of children	14,870	1,228	9,327	3,324	991	8	63	22	7
How well the provision meets the needs of the children who attend	14,870	1,089	9,174	3,699	908	7	62	25	6

1. Percentages are rounded and do not always add exactly to 100.

2. Figures represent all inspections in this period, including re-inspections and inspections of providers who have since closed.

3. Includes inspections published by 30 September 2013.



# Table 3: Inspection outcomes of active early years registered providers at their most recent inspection as at 31 August 2013 (provisional) <sup>1 2 3</sup>

	Total	Number of Providers				Percentage of Providers			
	number inspected	Outstanding	Good	Satisfactory	Inadequate	Outstanding	Good	Satisfactory	Inadequate
<sup>2</sup> Overall effectiveness: the quality and standards of the provision	67,349	7,918	44,061	14,397	973	12	65	21	1
<sup>3</sup> The quality of leadership and management	13,247	960	8,121	3,362	804	7	61	25	6
<sup>3</sup> The contribution of the provision to the wellbeing of children	13,247	1,111	8,503	2,903	730	8	64	22	6
<sup>3</sup> How well the provision meets the needs of the children who attend	13,247	984	8,355	3,250	658	7	63	25	5

1. Percentages are rounded and do not always add exactly to 100.

2. This judgement includes the outcome '*How well does the setting meet the needs of children in the Early Years Foundation Stage?*' from the previous EYFS framework that began in September 2008. Includes outcomes for the most recent inspections that were published by 31 August 2013.

3. Judgements only made at inspections from 1 September 2012 onwards so the number of inspections shown for these judgements is lower than the numbers for overall effectiveness.



### Glossary

### Actions

Inspectors raise actions to bring about compliance with the statutory requirements of the Early Years Foundation Stage where these are not met at inspection. Usually actions result in one or more judgements being inadequate. In some cases where a specific requirement or part of a requirement is not met but the inspector considers that the overarching general legal requirement is met, the provider has a history of compliance and the impact on children is not significant, then the inspector may judge the relevant judgement to be 'satisfactory' or, on very rare occasions, 'good'. Providers are given a short timescale to put things right.

## Childminder

This is a person who is registered to look after one or more children, to whom they are not related, for reward. Childminders work with no more than two other childminders or assistants.

They care for:

- children on domestic premises that are not usually the home of one of the children, unless they care for children from more than two families wholly or mainly in the homes of the families
- at least one individual child for a total of more than two hours in any day. This is not necessarily a continuous period of time.

### **Childcare providers**

Childcare providers care for at least one individual child for a total of more than two hours in any day. This is not necessarily a continuous period of time. They must register to care for children under the age of eight, unless under exceptional circumstances; and can choose to register to care for older children. The early years and childcare sector comprises four main categories of provider: childminders, childcare providers on non-domestic premises, childcare providers on domestic premises and home childcarers.

### Childcare providers on domestic premises

These are people providing care on domestic premises with at least three other people. They can provide the care directly or employ people to work with them. The difference between childminding and childcare on domestic premises is the number of people involved; if four or more people look after children at any time they are providing childcare on domestic premises, not childminding.



### Childcare providers on non-domestic premises

These are people or organisations providing care for individual children in premises that are not someone's home. These premises can range from converted houses to purpose built nurseries.

# **Childcare Register**

The Childcare Register has providers who care for children from birth to 17 years. It has two parts:

## ■ the compulsory part

Providers must register if they care for one child or more from the 1 September following their fifth birthday until they reach their eighth birthday for a period of more than two hours in any day.

### the voluntary part

Providers who are not eligible for compulsory registration may choose to register here. These are mainly people looking after children aged eight and over, or providing care in the child's home like a nanny.

Ofsted inspects a random 10% sample of providers who are registered only on the Childcare Register, and not on the Early Years Register, each financial year.

### **Early Years Foundation Stage**

The Early Years Foundation Stage (EYFS) is a comprehensive statutory framework introduced in September 2008 that sets the standards for the learning, development and care of children from birth to five.

# **Early Years Register**

The Early Years Register records providers who look after children from birth to school age (that is 31 August after the child's fifth birthday). It is compulsory for such providers. Providers on this register must meet the requirements of the Early Years Foundation Stage. Ofsted inspects all providers on this register at least once in a 47-month period to judge each provider's overall effectiveness.

### **Home childcarers**

Home childcarers are usually nannies who care for children of any age up to their 18th birthday wholly or mainly in the child's own home, and care for children from no more than two families. They are not required to register with Ofsted but may choose to do so on the voluntary part of the Childcare Register.



### No children on roll inspections

If an inspection is scheduled and there are no children on roll at the time of the inspection it should be deferred and the no children on roll letter EYL 409 sent to the provider. This letter explains to the provider that the inspection is being deferred as there are no children on roll. The provider must inform Ofsted when they start to care for children. The only exceptions to this are:

- if it is towards the end of a provider's prescribed period for inspection and an inspection needs to be carried out for Ofsted to fulfil its regulatory role
- it is a reinspection of those judged inadequate for overall effectiveness at their last inspection and it has reached the trigger point for the reinspection

#### **Inactive providers**

A childcare provider may be inactive because they have resigned or they have had their registration suspended or cancelled by Ofsted.

#### Recommendations

Inspectors make recommendations to improve the quality of the provision. These recommendations relate to the principles, practice guidance and statutory guidance of the Early Years Foundation Stage.

#### © Crown copyright

You may re-use this information (not including logos) free of charge in any format or medium, under the terms of the Open Government Licence. To view this licence, visit <u>http://www.nationalarchives.gov.uk/doc/open-government-licence/</u> or write to the Information Policy Team, The National Archives, Kew, London, TW9 4DU or e-mail: <u>psi@nationalarchives.gsi.gov.uk</u>.