

Statistical First Release



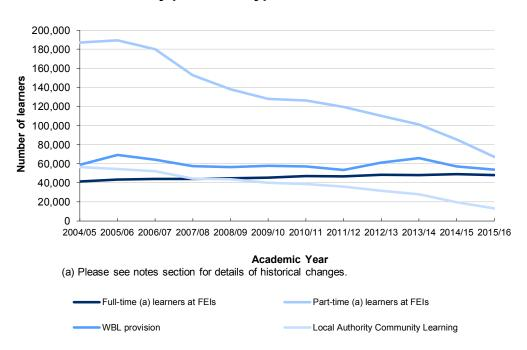


Further Education, Work-based Learning and Community Learning in Wales, 2015/16

30 March 2017 SFR 36/2017

There was a decline in overall learner numbers in post-16 education between 2014/15 and 2015/16 continuing the trend seen since its peak in 2005/06.

Chart 1: Learners by provision type



- In 2015/16 there were 172,460 distinct learners at FE Institutions, Local Authority Community Learning or Work-based Learning (WBL) providers, a 12 per cent decrease when compared to 2014/15.
- Total numbers at FE institutions fell by 14 per cent, with the reduction driven primarily by falling numbers in part-time learning.
- There were 25 per cent fewer learners in Local Authority Community Learning than in 2014/15.
- At 53,735, the total number of unique learners pursuing WBL programmes fell by 5.7 per cent, relative to 2014/15.

About this release

This Statistical First Release for 2015/16 summarises information on post-16 learning collected through the Welsh Government's Lifelong Learning Wales Record (LLWR). The data coverage includes provision at Further Education (FE) institutions, work-based Learning (WBL) providers and Local Authority Community Learning providers, but excludes enrolments at Higher Education institutions and at school sixth forms. Additional detail is available on the Welsh Government's interactive data dissemination service StatsWales.

In this release

Trends	3
FE, WBL and	
Community Learning	4
Notes	8

Statistician: Alex Fitzpatrick ~ 0300 025 9016 ~ post16ed.stats@wales.gsi.gov.uk

Enquiries from the press: 0300 025 8099 Public enquiries : 0300 025 5050 Twitter: @statisticswales

Learners enrolled with FE institutions, work-based learning or local authority community learning providers

- 172,460 unique learners pursued one or more learning activities with FE Institutions, Local
 Authority Community Learning or WBL providers during 2015/16. Of these, 94,270 (54.7 per
 cent) were female and 78,190 (45.3 per cent) were male. The number in-learning in the week of
 1 December 2015 was 110,705 [Table 1].
- With the percentage of learners under 25 increasing over the last 10 years, the age profile of post-16 learners is gradually getting younger. In 2015/16, 30.0 per cent of learners were aged under 19 and 50.3 per cent were aged under 25, an increase of 2.0 and 2.3 percentage points, respectively, when compared to 2014/15.
- Males outnumbered females for all ages below 20. However, the number of females aged 20 or above was 44.0 per cent higher than the number of males (a slight decrease from the 48.0 per cent difference in 2014/15).

Table 1: Numbers of learners at further education institutions, local authority community learning and work-based learning providers by age and gender, 2015/16 (a)

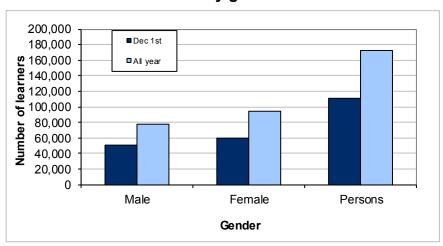
	Male	es	Fema	les	Persons		
Age	1 st	All Year	1 st	All Year	1 st	All Year	
	December		December		December		
Under 16	130	1,120	90	980	220	2,100	
16	8,600	9,610	7,455	8,505	16,055	18,120	
17	8,430	9,615	7,580	8,595	16,010	18,210	
18	5,980	7,235	4,895	6,005	10,875	13,240	
19	3,445	4,485	2,740	3,780	6,185	8,265	
20-24	8,195	12,845	8,595	13,845	16,790	26,690	
25-49	11,985	24,760	21,260	38,375	33,245	63,135	
50-64	2,800	6,605	5,230	10,460	8,030	17,065	
65+	1,095	1,865	2,185	3,675	3,280	5,540	
Not Specified	5	40	10	55	15	95	
Total	50,670	78,190	60,035	94,270	110,705	172,460	

Source: Lifelong Learning Wales Record

(a) Age at 31 August 2015

Reports on WALES contain the information provided in table 1 with a breakdown by ethnicity.

Chart 2: Learner numbers by gender



Trends in full year learner numbers

Table 2 illustrates the trend in learner numbers for three (overlapping) areas of learning: total learners at FE institutions (including WBL at FEIs); total WBL provision (also including WBL at FEIs); and local authority community learning (including learners enrolled at FEIs, at local authorities, and through franchise arrangements between the two types of organisation).

Table 2: Trends in learner numbers at further education institutions, local authority community learning and work-based learning providers, 2011/12 to 2015/16 (a)(b)(c)

	2011/12	2012/13	2013/14	2014/15	2015/16
Further Education Institutions (c)					
Full-time learners at FEIs	46,590	48,340	48,055	48,935	48,270
Part-time learners at FEIs	119,640	110,080	101,135	85,280	65,345
WBL provision at FEIs	16,125	16,505	18,520	16,010	15,935
Total at FEIs	182,355	174,925	167,715	150,225	129,550
Work-based learning provision (d)					
All WBL provision	53,480	61,255	65,875	57,100	53,735
Learners pursuing WBL programmes	51,980	59,955	64,635	57,005	53,735
Local Authority Community Learning (e)	35,785	31,475	28,050	19,375	14,510
Total learners at FE Institutions, Local Authority Community Learning and Work-base	231,250	229,555	223,140	195,700	172,460

Source: Lifelong Learning Wales Record

- 2015/16 shows a reduction of 11.9 per cent for all learners when compared to 2014/15, continuing the trend seen each year since a peak in 2005/06. The decline has been driven primarily by the decreasing number of learners within part-time FE provision, but there has been a decline in all types of provision.
- Local authorities and FEIs have seen a decrease in numbers of learners in 2015/16. This can
 be attributed to a number of different issues including reductions in public funding for adult and
 part-time learning. In delivering adult learning, providers are encouraged to target their provision
 at developing the basic skills of adults and to deliver their leisure and recreational activity on a
 full cost recovery basis.

⁽a) Counts are of unique learners, so removing, from each individual row, multiple counting of learners present at more than one learning provider and/or provision type.

⁽b) In calculating each in-learning count, the population is largely determined by the actual start and end dates of learning programmes and activities. However an additional constraint is applied to each year in that learning activities with an expected end date more than two years before the start of the given academic year are excluded.

⁽c) Learner numbers at FE institutions (FEIs) include learners pursuing w ork-based learning (and Pathw ays to Apprenticeships) programmes at FEIs and franchised ACL learners, enrolled at FEIs, w hose teaching is contracted out to local authorities.

⁽d) Work-based learning (WBL) provision includes learners pursuing WBL programmes (and the FE programme Pathw ays to Apprenticeships which had new starts primarily in the years 2009/10 to 2013/14) at FEIs and provision at other training providers.

⁽e) Includes both those learners enrolled at local authorities directly and learners who are enrolled at FEIs but whose teaching is contracted out to local authorities.

⁽f) The use of unique learner counts and definitional overlaps mean, for any given year, that the total for FE/WBL/CL learners is low er than the sum of the figures in the preceding row s.

- Within the overall 11.9 per cent decline relative to 2014/15, the reductions were 13.8 per cent for FEIs, 25.1 per cent for local authority community learning and 5.7 per cent for WBL programme learners.
- There was a 1.4 per cent fall in the full-time component at FE institutions and a decline of 23.4 per cent in the number of part-time learners at FE institutions between 2014/15 and 2015/16.

Learning programmes

Table 3: Enrolments on learning programmes at further education institutions, community learning or work-based learning providers by provision type, mode of study and gender, 2015/16 (a)

	Males		Fema	ales	Persons	
	1 st Dec	All Year	1 st Dec	All Year	1 st Dec	All Year
Further Education						
excluding Local Authority CL at F⊟s						
Full-time	22,490	25,310	22,985	25,935	45,475	51,245
Part-time	15,635	40,760	21,370	50,525	37,005	91,285
Total	38,125	66,070	44,355	76,460	82,480	142,530
Higher Education at FEIs (b)						
Full-time	0	0	0	0	0	0
Part-time	725	750	710	770	1,435	1,520
Total	725	750	710	770	1,435	1,520
Work-based Learning Provision						
WBL programmes at FEIs	5,910	9,605	3,525	7,615	9,435	17,220
Programmes at other training providers	8.060	17,840	11,435	24,845	19,500	42,685
Total	13,970	27,445	14,960	32,460	28,930	59,905
Local Authority Community						
Learning (b)						
Full-time: enrolled at FEIs	0	0	*	*	*	*
Part-time: enrolled at FEIs	1,100	2,170	2,255	4,140	3,350	6,310
Full-time: enrolled at local authorities	0	0	0	0	0	. 0
Part-time: enrolled at local authorities	1,545	3.715	3.995	10.430	5.540	14,145
Total	2,640	5,885	6,250	14,570	8,895	20,455
All Levels of Study						
Full-time	22,490	25,310	22,985	25,935	45,475	51,245
Part-time	19,000	47,395	28,335	65,865	47,335	113,260
Work-based Learning	13,970	27,445	14,960	32,460	28,930	59,905
Total	55,460	100,155	66,280	124,255	121,745	224,410

Source: Lifelong Learning Wales Record

- Over the academic year 2015/16 there were 224,410 enrolments on learning programmes in total, of which 50.5 per cent were part-time, 22.8 per cent were full-time and 26.7 per cent WBL [Table 3].
- Further commentary on the individual areas of provision is given below.

⁽a) See notes for definitions of level and mode.

⁽b) Excludes franchised higher education at FEIs

⁽c) Excludes 'assisted' Community Learning provision and direct FE community learning not involving local authorities (see notes).

FE provision (excluding local authority community learning)

During the 2015/16 academic year, 142,530 Further Education learning programmes (excluding all Local Authority Community Learning) were pursued, 51,245 of which were full-time (a similar number to 2014/15) and 91,285 were part-time (a 21.4 per cent decrease from 2014/15).

Work-based learning programmes

59,905 learning programmes were pursued in 2015/16 within work-based provision, of which 17,220 were provided by FE institutions (including those participating as members of consortia) and 42,685 by other training providers. Table 4 provides a breakdown by programme type.

Table 4: Work-based learning provision: Numbers of learning programme (LP) starts, leavers and in-training and of learners by programme type, 2015/16 (a)

	Full year learning programmes (a)			Learner	Learners (b)		
	Starts	Leavers (c)	In learning	Starts	1st Dec (d)	31 st July (d)	All year
Work-based Learning programmes							
Foundation Apprenticeship	8,410	8,890	16,715	8,040	9,055	7,720	14,680
Apprenticeship (Level 3)	9,300	7,120	17,810	9,205	9,280	10,640	17,210
Higher Apprenticeship	5,980	3,870	10,765	5,890	5,800	6,875	10,430
Traineeships	7,970	7,640	11,340	6,200	3,535	3,675	8,300
Work Ready	2,125	2,820	2,890	2,080	820	65	2,740
Other WBL Programme	185	340	380	185	125	40	365
Work-based Learning programmes total	33,970	30,675	59,905	31,600	28,615	29,015	53,735
Total	33,970	30,675	59,905	31,600	28,615	29,015	53,735

Source: Lifelong Learning Wales Record

The first column of Table 4 gives the number of new learning programme starts during 2015/16 and the fourth column gives the number of distinct learners starting new programmes (including early leavers).

The number of new learning programme starts for all WBL programmes was 33,970 during 2015/16 - this is 5.7 per cent higher than in 2014/15.

The number of individuals in learning on 31 July 2016, the last day of the academic year 2015/16, was 6.1 per cent higher than at 31 July 2015 for all WBL programmes.

The full year learner count for those pursuing WBL programmes during 2015/16 (taking each learner's most recent learning programme of the year only) was 5.9 per cent lower than in 2014/15. Learner numbers declined for those on Foundation Apprenticeship programmes by 22.9 per cent and for Level 3 Apprenticeship programmes by 1.0 per cent. However the number of Higher Apprentices grew by 36.4 per cent, reflecting a policy focus on expanding this provision. In 2015/16 the number of learners pursuing an apprenticeship (Foundation Apprenticeship, Apprenticeship and Higher Apprenticeship) was 42,325 – 57.5 per cent of which were being undertaken by females and 42.5 per cent being undertaken by males.

⁽a) Represents cumulative count of learning programmes enrolled at any point during the academic year.

⁽b) Distinct learners categorised according to their most recent learning programme of the year.

⁽c) Counts of leavers exclude those who have transferred to another learning programme at the same provider. They are also restricted to those identifiable from the standard database of learning providers for 2015/16. (All figures include early leavers.)

⁽d) Number of learners on the reference date.

Higher education learning programmes

1,520 Higher Education learning programmes were pursued at FE Institutions during 2015/16. This is an apparent decrease from 1,875 in 2014/15, however, we recognise that some learners now being recorded through Higher Education Institutions (via HESA data) rather than LLWR data - reflecting local partnership arrangements (see Notes section 5.2 for additional information). Note that these figures exclude franchised HE and only include programmes which are designated in their entirety (and coded on LLWR) as 'HE' and exclude, for instance, work-based learning programmes (Higher Apprenticeships in particular) with HE learning activities.

Local authority community learning provision

20,455 learning programmes were pursued in 2015/16. The number of distinct learners pursuing local authority CL learning activities was 14,510 (see <u>Table 2</u>), 25.1 per cent lower than in 2014/15.

Learning activities and qualifications

A learning programme is a defined period of learning undertaken by the learner. A learner can pursue multiple learning programmes in a single academic year and therefore learning programme counts can be larger than learner counts, which do not include this element of multiple counting. Further details can be found in the notes at the end of this release.

Table 5: Enrolments on learning activities at further education institutions, community learning or work-based learning providers by qualification level and gender, 2015/16

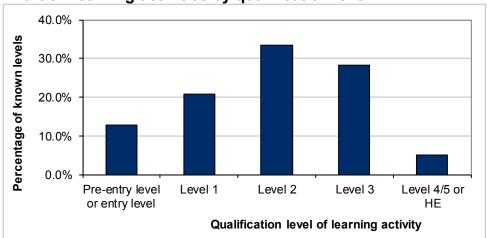
		nd Higher Educ k-based Learn		Local Authority Community Learning			
Qualification level	Males	Females	Persons	Males	Females	Persons	
Pre-Entry Level	1,060	1,230	2,290	115	340	460	
Entry Level	26,930	25,240	52,170	2,555	4,130	6,685	
Level 1	48,545	47,705	96,250	1,145	3,110	4,250	
Level 2	74,295	84,345	158,645	1,105	2,880	3,985	
Level 3	58,550	78,690	137,240	80	330	410	
Level 4 and above / HE	8,940	15,380	24,320	0	0	0	
Unknow n or not required	23,055	26,340	49,395	2,620	7,475	10,095	
Total	241,375	278,930	520,305	7,625	18,260	25,885	

Source: Lifelong Learning Wales Record

- Of learning activities for which the qualification level was known^(a), 20.7 per cent were at level 1, 33.4 per cent were at level 2 and 28.3 per cent were at level 3 [Table 5 and <u>Chart 3</u>]. Compared with 2014/15, a lower proportion were at both level 1 and level 2 (22.8 per cent and 34.9 per cent in 2014/15, respectively) and a slightly higher proportion at level 3 (27.9 per cent in 2014/15).
- Over the last 5 years, the overall trend in the proportion of learning activities has been decreasing for levels 1, 2 and increasing for level 3.

⁽a) 11 per cent of qualification levels were unknown or not applicable. For Further Education and Work-based Learning provision the figure was 9 per cent but for Local Authority Community Learning provision 39 per cent of qualification levels were unknown or undefined, as is the case for some leisure-related learning activities.

Chart 3: Learning activities by qualification level



- The proportion of pre-entry and entry level learning activities (combined) rose from 11.2 per cent in 2014/15 to 12.7 per cent in 2015/16, the highest proportion of pre-entry and entry level learning activities since 2012/13.
- The most popular subjects for learning activities (whose subject was specified) were
 Care/Personal Development (28 per cent), Science/Mathematics (10 per cent), Information
 Technology (8 per cent), Media/Communications (including Communication Skills) (8 per cent)
 and Business/Marketing (7 per cent), although popularity varied across types of provision.

Notes

1. Context

1.1 General

This Statistical First Release (SFR) summarises data on learner numbers in post-16 education and training at providers receiving funding from the Welsh Government (Economy, Skills and Natural Resources Group) for the academic year 2015/16. However, the figures are not restricted to fundable learners at those providers. The release contains information on the post-16 sector including Further Education institutions, Work-based Learning providers and Local Authority Community Learning providers but excluding HE institutions, HEI-based Welsh for Adults centres and school sixth forms. Further information on this series, the first release of which was SDR 38/2005, and earlier sources is given in the 'Data for previous years' section.

1.2 Policy context

Within the Welsh Government the release and other outputs from the underlying LLWR data play a role in supporting decision making processes in relation to:

- The Welsh Government has introduced a <u>Post-16 Planning and Funding Framework</u> from the 2014/15 academic year onwards. The framework aims to relax the direct link between funding and learning activity. This enables the delivery of relevant learning to support the Government priorities and improves institutional efficiency and effectiveness. It focuses on the quality of the learning offer in terms of the outcome for individual learners. Programmes rather than qualifications are at the core of the framework with each programme having a defined purpose and outcome against which it will be monitored.
- The Learning and Skills (Wales) Measure 2009 "aims to provide wider learner choice, reduce duplication of provision and encourage higher quality learning and teaching, but it applies to all post-16 provision. These aims cannot be achieved by any single provider. Consequently providers are expected to establish effective collaboration to underpin 14-19 entitlement and maximise the chances of successful learner outcomes."

Learning and Skills (Wales) Measure 2009

See also section 5.1 on 'Relevance'.

2. Data source

Lifelong Learning Wales Record (LLWR)

The Lifelong Learning Wales Record is the data collection system employed by the Welsh Government to enable FE, WBL and local authority community learning providers to submit on-line individualised data on learners, their learning programmes, activities and awards. Welsh Government (Economy, Skills and Natural Resources Group) systems load the data on to a post-16 database to facilitate analysis. Further information on LLWR including user support manuals.:

Our statement of administrative sources, which also refers to this data source.

The primary purpose of the LLWR is to provide FE/WBL/CL data to facilitate the planning and funding of learning delivery. The LLWR data are also a basis for the Welsh Government's Quality and Effectiveness Framework, monitoring of performance and outcomes, informing strategy and development and the provision of statistics on FE/WBL/CL learners in Wales.

3. Definitions and methods

Learner numbers, learning programmes and learning activities

- The Lifelong Learning Wales Record (LLWR) from which tables 1 to 5 were derived, has datasets based on learners, their learning programmes and their constituent learning activities (as well as awards which are not included in the current release.) Table 1 and 2 are based on counts of individual learners using a methodology which counts only once a learner present at more than one provider. Table 3 is based on counts of learning programmes, as are the first three columns of table 4, the remainder of which uses unique learners. A learner represented in table 1 or table 2 will have one or more learning programmes in table 3. Table 5 is based on counts of learning activities, there being one or more of these constituents to each learning programme.
- A learning activity, typically, is a specific qualification or course pursued by a learner. A learning programme is a group of related activities (and awards where applicable) such as a work-based learning framework (e.g. Apprenticeship).

Learners at further education institutions, local authority community learning or work-based learning providers (tables 1,2,3 and 5)

- Information was collected from FE institutions, local authorities and work-based learning providers via the LLWR, from which data were extracted on 23 February 2017.
- Community Learning is a broad definition that can encompass, for instance, provision at FE
 institution outreach centres and Adult Basic Education. This release only identifies Local
 Authority Community Learning provision (see 'Provision Type' notes) and hence this is the term
 used throughout.
- WBL provision is included whether at an FE college, at a WBL subsidiary of an FE institution or at another training provider.
- Where a provider is part of a WBL consortium, the assignment to 'WBL at FEIs' or to 'WBL at
 Other training providers' has been made according to the status of the consortium member
 (which may differ from the status of the lead provider of the consortium).
- December 1st counts are based on a snapshot of the week of 1 December 2015. All-year counts are based on all learners enrolled during the academic year.
- Learner ages are as at 31 August 2015.
- Includes learners on courses at Adult Learning Wales.
- Between 2006/07 and 2011/12, learners at Merthyr Tydfil College were included within the University of South Wales data collected by HESA (the Higher Education Statistics Agency).

Now submitted as part of LLWR data, Merthyr Tydfil College's FE data are included in this release both for the more recent figures and also retrospectively in year on year comparisons and in time series, but the LLWR-based StatsWales cubes exclude Merthyr Tydfil College between 2006/07 and 2011/12.

Work-based Learning (Table 4)

This table summarises enrolments on work-based learning programmes.

- Starts and leavers in the first two columns denote the cumulative number of new starts and leavers of learning programmes during the academic year. The fourth column reduces the numbers of starts to an individual learner basis.
- Counts of leavers exclude those who have transferred to another learning programme at the same provider. They are also restricted to those leavers who are identifiable from the standard database population used for this release. All figures (starts, leavers and in-learning) include early leavers.
- In-learning figures are expressed as learning programme counts (in the third column), as the
 number of distinct learners at any time during the full year (final column) and also as learner
 counts on December 1st 2015 and July 31st 2016. The latter counts are for single days, in
 contrast to the December 1st figures in tables 1 and 3 which are based on a full week (and are
 therefore slightly higher).

Provision type

The provision type is determined at the learning programme level. Note that this is not a funding report and definitions can differ from those used for funding purposes. For example, some of the WBL provision included in this release will not have been included in the calculation of funding for WBL providers.

For the purpose of this statistical release,

- Further Education (FE) provision is defined as that submitted to the LLWR by an FE provider excluding:
 - learning programmes categorised below as HE or WBL; and
 - learning delivered by a Local Authority via a subcontracted arrangement with an FE provider.
- Higher Education (HE) provision comprises learning programmes categorised as higher education namely:
 - Higher National Certificate; Higher National Diploma;
 - HE professional / HE vocational programme;
 - Foundation Degree; HE First Degree; other undergraduate qualification;
 - HE postgraduate;

The figures for HE include learners whose programme is designated as HE level but exclude learning programmes where the overarching learning programme is not designated as 'HE' although an element of the learning (i.e. one or more learning activities) is at HE level. The figures also do not

include franchised higher education which is recorded through HESA (Higher Education Statistics Agency) data rather than LLWR. We recognise that some other Higher Education learners are now being recorded through the partner Higher Education Institution (through their HESA data). From 2016/17 it is intended that all HEFCW (Higher Education Funding Council for Wales) funded learners are recorded through HESA rather than LLWR data.

- Local Authority Community Learning provision is defined as that submitted to the LLWR:
 - by a Local Authority directly ('maintained' or 'contracted-out' provision); or
 - by an FE provider but where the learning is delivered by a Local Authority through a partnership, franchise or subcontracted arrangement ('contracted-in' provision).

The Local Authority Community Learning figures **exclude** 'assisted' provision, i.e. courses controlled and managed by another organisation but which the local authority supports either financially or by providing premises or other facilities free of charge or at subsidised rates.

- **WBL programmes** are submitted to the LLWR by contracted WBL providers (including some FE institutions) and include the following (or their predecessor) programmes:
 - Apprenticeship (Level 3);
 - Foundation Apprenticeships (Level 2; including Young Recruits programme);
 - Higher Apprenticeship (Level 4 plus);
 - Traineeships;
 - Work Ready;

Other WBL programmes (including Flexible Learning, 'Young Person's Guarantee: Routes into Work', bespoke programmes and smaller programmes).

The Pathways to Apprenticeships scheme, which was introduced in 2009/10 in the context of the economic downturn and concluded in the 2013/14 academic year, was included in the WBL provision category in previous years (see Table 2). As the number of these programmes is now negligible, they are no longer shown as a separate category, and have been counted within Further Education at FEIs for 2015/16.

Subjects

References to subjects are based on an abbreviated form of the category associated with the first character of the LDCS code under the LearnDirect Classification System (LDCS).

4. Rounding

Figures are rounded to the nearest 5 and there may be apparent slight discrepancies between the sum of the constituent items and the total. An asterisk '*' represents numbers greater than 0 and less than 5.

Percentages are also calculated using the unrounded figures; therefore, it may not be possible to recreate the percentages quoted throughout this release from the information included in the tables.

5. Key Quality Information

5.1 Relevance

The statistics are used both within and outside the Welsh Government to monitor educational trends and as a baseline for further analysis of the underlying data. Some of the key users are:

- Ministers and the Members Research Service in the National Assembly for Wales;
- Officials in the Welsh Government;
- Other government departments;
- Further Education Institutions, Work-Based Learning providers and local authorities;
- Estyn, Her Majesty's Inspectorate of Education and Training in Wales;
- Students, researchers, and academics;
- Individual citizens, private companies, and the media.

These statistics are used in a variety of ways. Some examples of these are:

- general background and research;
- inclusion in reports and briefings;
- advice to Ministers;
- informing and evaluating the education policy-making process in Wales. (See section 1.2 on 'Policy Context'.)

LLWR data are used to underpin funding and performance reports for learning providers, to calculate NEET (Not in Education, Employment or Training) figures and in student finance modelling.

5.2 Accuracy

Statisticians within the Welsh Government review the data and query any anomalies with the LLWR data management team and, where relevant, with learning providers before tables are published.

The LLWR data underlying this release are intended to be final, for non-funding purposes.

Provisional figures for 2015/16 were published on 30 November 2016 in SFR 162/2016. Since then, learning providers have updated their data, such updates being permissible only in the interests of improving accuracy and data quality. An overview of revisions to data between previous provisional and final releases is presented below (with populations adjusted to be on a comparable basis where necessary for a small number of the historical years).

Percentage change between provisional and final release	Learr	ners	Learning pro	ogrammes	Learning activities
	Dec 1 st	All year	Dec 1 st	All year	All year
2003/04	+1.3	+1.4	+1.3	+2.0	+1.5
2004/05	+0.4	+1.7	+1.2	+3.0	+1.4
2005/06	+1.0	+1.3	-1.3	0.0	+0.4
2006/07	-0.6	+0.5	-1.0	+0.5	+0.2
2007/08	+0.2	+0.9	+0.4	+1.3	+0.9
2008/09	-1.5	-0.8	-1.4	-0.7	-2.2
2009/10	-1.3	-0.5	-1.6	-0.5	-2.1
2010/11	-0.9	+0.3	-1.5	+0.2	-0.9
2011/12	-0.3	+0.8	-0.3	+1.2	+1.2
2012/13		-0.1		+0.1	
2013/14	-1.3	+0.2	-1.2	+1.2	+0.2
2014/15	-0.9	+0.0	-0.4	+1.1	-0.4
2015/16	-1.6	-0.4	-1.4	+0.1	+0.5

5.3 Timeliness and punctuality

The annual timescale for the production of data balances timeliness against the need for accurate data quality. Final statistics on a given academic year are drawn from a database based on the LLWR as at February following the end of the academic year. The corresponding first release is produced and published as soon as possible during March. Provisional statistics for the same academic year are released the previous November.

The statistics of the current release for 2015/16 are drawn from the database as at 23 February 2017.

5.4 Accessibility and clarity

This statistical release is pre-announced and then published on the Statistics section of the Welsh Government website. It is accompanied by more detailed tables on StatsWales, a free to use service that allows visitors to view, manipulate, create and download data.

5.5 Comparability and coherence

Data for previous years

This series, the first Release of which was SDR 38/2005 containing provisional data for 2003/04 (finalised in SDR67/2005), replaces an earlier quarterly series on work-based learning enrolments (final edition SDR 22/2005) and an annual Statistical Bulletin on Adult Continuing Education (SB 52/2003) published by the Welsh Government.

The 2003/04 releases were based on LLWR data for Further Education, Community Learning and the component of Work-based Learning provided through FE institutions. However, WBL figures at other training providers (such as those included in a specific table of SDR 38/2005) were, then and previously, based on data collected through the National Trainee Database (NTD). Release SDR22/2005 contained the final data from the NTD as at June 2004. Data on all Welsh Government funded Work-based Learning providers have subsequently been collected solely via the LLWR and contribute to all areas of WBL provision in post-16 education releases in Wales from 2004/05 onwards.

Earlier data on Local Authority Community Learning (then referred to as Adult Continuing Education) were published in May 2003 in the National Assembly for Wales Statistical Bulletin 'Adult Continuing Education in Wales 2001/02 & 2002/03' (SB52/2003).

Owing to changes in data collection, comparisons with years prior to 2003/04 should be made with caution. Previously data on Further Education provision, sourced from the Individualised Student Record (ISR), were available through the ELWa/HEFCW annual volume 'Higher Education, Further Education and Training Statistics in Wales' ending with the edition covering the 2002/03 academic year, published in November 2004.

The first equivalent volume to be based on the LLWR, 'Further Education, Work-based Learning and Community Learning in Wales Statistics 2003/04', was published by ELWa in March 2006. The tenth of the series, based on 2012/13, was published by the Welsh Government in June 2014 and was the final version to be produced in pdf format.

From 2013/14 onwards 'Further Education, Work-based Learning and Community Learning in Wales Statistics' is now hosted in its entirety on StatsWales. Published in May each year it embraces all aspects of the previous pdf volume while also allowing the extraction of additional detail.

5.6 In-learning population

In-learning counts for all years in the current release (and in the other bulletins using LLWR data listed at the end of this release) are on an adjusted population basis. The effect of introducing this population was described in the Key Quality section of the <u>2008/09 release</u>.

The in-learning population is adjusted by excluding unclosed activities with an expected end date more than two years earlier than the start of the given academic year. Having excluded these activities, the population is then determined from the remaining activities by means of the actual start and end dates (in conjunction with the learning programme end date, where available separately for WBL programmes).

The adjusted population was introduced in order to produce a more accurate reflection of 'live' activity after identifying an increasing number of unclosed activities since the inception of the LLWR.

5.7 Mode of learning

Prior to 2014/15, Mode of learning was been derived using guided contact hours sourced from the LLWR field LA19. Non-WBL learning programmes were classified for statistical purposes as full-time if they contained at least 450 guided contact hours per year and other non-WBL learning programmes were designated as part-time. Owing to a change in LLWR data collection, this is no longer possible on the same basis. Instead, from 2014/15 onwards, the mode is determined directly from a marker in the new Learning Programme Code LLWR field (LP74).

The LLWR field LA19 used in derivation of the former mode of learning was not collected after the end of 2013/14 and the new field LP74 was not collected before the start of 2014/15. This lack of a period of overlap means that a direct comparison cannot be made. However the trend from the one mode to the other appears smooth. In the context of FE and community learning data, the new mode appears to have very similar characteristics to the old.

National Statistics status

The <u>United Kingdom Statistics Authority</u> has designated these statistics as National Statistics, in accordance with the Statistics and Registration Service Act 2007 and signifying compliance with the Code of Practice for Official Statistics.

National Statistics status means that official statistics meet the highest standards of trustworthiness, quality and public value.

All official statistics should comply with all aspects of the Code of Practice for Official Statistics. They are awarded National Statistics status following an assessment by the UK Statistics Authority's regulatory arm. The Authority considers whether the statistics meet the highest standards of Code compliance, including the value they add to public decisions and debate.

It is Welsh Government's responsibility to maintain compliance with the standards expected of National Statistics. If we become concerned about whether these statistics are still meeting the appropriate standards, we will discuss any concerns with the Authority promptly. National Statistics status can be removed at any point when the highest standards are not maintained, and reinstated when standards are restored.

Well-being of Future Generations Act (WFG)

The Well-being of Future Generations Act 2015 is about improving the social, economic, environmental and cultural well-being of Wales. The Act puts in place seven well-being goals for Wales. These are for a more equal, prosperous, resilient, healthier and globally responsible Wales, with cohesive communities and a vibrant culture and thriving Welsh language. Under section (10)(1) of the Act, the Welsh Ministers must (a) publish indicators ("national indicators") that must be applied for the purpose of measuring progress towards the achievement of the Well-being goals, and (b) lay a copy of the national indicators before the National Assembly. The 46 national indicators were laid in March 2016.

Information on indicators and associated technical information - <u>How do you measure a nation's</u> progress? - National Indicators

Further information on the Well-being of Future Generations (Wales) Act 2015.

The statistics included in this release could also provide supporting narrative to the national indicators and be used by public services boards in relation to their local well-being assessments and local well-being plans.

Further details

This release is available at:

http://gov.wales/statistics-and-research/further-education-work-based-learning-community-learning/

StatsWales

Only summary tables have been provided in this release. Additional tables supplying greater detail, including analysis by programme and qualification type, subject, age, disability status and ethnicity, are available via the Welsh Government's online dissemination service StatsWales. Tables related to this SFR can be found at:

Other statistical outputs using the LLWR data underlying this release

This release and other statistical outputs can be found on the <u>Welsh Government's Statistics and Research</u> site. Versions of the following outputs for 2015/16 will be available on the site:

- 'Further Education, Work-based Learning and Community Learning in Wales Statistics, 2015/16'
 - StatsWales cubes and tables containing substantial detail. The 2015/16 edition, to be published in May 2017, embraces all aspects of the previous pdf volume and allows the extraction of additional detail, with users able to develop their own tables interactively.
- <u>'Learner Outcome Measures for Further Education, Work-based Learning and Adult Community Learning, 2015/16'</u> Statistics on learner outcomes at FE institutions, WBL providers and Adult Community Learning providers.

UK nations

Examples of similar outputs from other UK nations can be found at:

England - Further education and skills: statistical first release - gov.uk

Northern Ireland - Further Education Activity - Department for Employment and Learning

Scotland – Scottish Government: Lifelong learning

However, owing to differences in methodology and data collection, caution should be exercised in making direct comparisons with the figures contained in this release.

Next update

November 2017 (provisional)

Period covered: 2016/17 (August to July)

Statistical First Release report and StatsWales cubes.

We want your feedback

We welcome any feedback on any aspect of these statistics which can be provided by email to post16ed.stats@wales.gsi.gov.uk.

Open Government Licence

All content is available under the Open Government Licence v3.0, except where otherwise stated.

