

May 2019

Troubled Families Programme National Evaluation

Survey among Troubled Families keyworkers

Conducted by Ipsos MORI on behalf of MHCLG

Contents

Background	1	Introduction	1
2 Overall views of the Troubled Families Programme Overall effectiveness Embedding the approach 3 The keyworker role Keyworker profile Frequency of visits to families Keyworker types of support Actions used to help change behaviour 4 Multi-agency working Overall success Working with partner agencies Barriers to effective partnership working 5 Workforce development Development of keyworker skills Training, support and supervision 6 Conclusions		Background	1
Overall effectiveness Embedding the approach 3 The keyworker role Keyworker profile Frequency of visits to families Keyworker types of support Actions used to help change behaviour. 4 Multi-agency working. Overall success Working with partner agencies Barriers to effective partnership working. 5 Workforce development. Development of keyworker skills Training, support and supervision.		Methodology	1
Embedding the approach	2	Overall views of the Troubled Families Programme	5
3 The keyworker role		Overall effectiveness	5
Keyworker profile		Embedding the approach	10
Frequency of visits to families Keyworker types of support Actions used to help change behaviour 4 Multi-agency working Overall success Working with partner agencies Barriers to effective partnership working 5 Workforce development Development of keyworker skills Training, support and supervision 6 Conclusions	3	The keyworker role	17
Keyworker types of support		Keyworker profile	17
Actions used to help change behaviour		Frequency of visits to families	21
4 Multi-agency working		Keyworker types of support	24
Overall success Working with partner agencies Barriers to effective partnership working 5 Workforce development Development of keyworker skills Training, support and supervision 6 Conclusions		Actions used to help change behaviour	27
Working with partner agencies Barriers to effective partnership working 5 Workforce development Development of keyworker skills Training, support and supervision 6 Conclusions	4	Multi-agency working	30
Barriers to effective partnership working		Overall success	30
5 Workforce development Development of keyworker skills Training, support and supervision		Working with partner agencies	31
Development of keyworker skills		Barriers to effective partnership working	34
Training, support and supervision	5	Workforce development	38
6 Conclusions		Development of keyworker skills	38
		Training, support and supervision	40
Appendices	6	Conclusions	46
	Α	Appendices	50

1. Introduction

Background

Methodology

1 Introduction

Background

This report presents findings from the fourth wave of research among Troubled Families Programme keyworkers or front-line practitioners, conducted on behalf of the Ministry for Housing, Communities and Local Government (MHCLG). Keyworkers are those who lead work with individual families to overcome their problems.

The Troubled Families Programme aims to support up to 400,000 complex families with multiple high-cost problems. It is designed to help families with severe and persistent problems make significant and sustained progress towards their goals. Key features include promoting a whole family early help approach across partner agencies including the police, housing, schools, voluntary sector and health.

This research is one element of the national evaluation, alongside a longitudinal quantitative family survey, qualitative case studies and monitoring via data collected as part of the National Impact Study and Family Progress Data.

The evaluation aims to explore the level of service transformation driven by the programme as well as the impact of the whole family working approach on outcomes for families themselves, and the cost benefits that this has for the taxpayer. In 2018 new questions were asked to further explore whole family intervention and the efficacy of the programme in relation to children at risk of becoming looked after.

Methodology

Data was gathered from Troubled Families Programme keyworkers through an online survey. MHCLG provided email addresses for Troubled Families Co-ordinators (TFCs) across all 152 local authorities, who were sent an email with a link for the keyworker survey and asked to forward it on to keyworkers in their local authority. In total, responses were received from 1,398 keyworkers with responses covering 109 of the 152 local authorities. The majority of these participating local authorities (93 of the 109) also had responses from keyworkers in 2017. Fieldwork was conducted between 17 October and 16 December 2018.

Separate reports present findings for similar surveys of Troubled Families Co-ordinators (TFCs) and Troubled Families Employment Advisors (TFEAs).

The staff surveys among keyworkers, TFCs and TFEAs are designed to run annually over the five years of the evaluation; this is the fourth in the series.

The questionnaire for the keyworkers survey was updated between waves to reflect changes in the delivery of the programme. However, many questions are consistent allowing for comparison over time. Keyworkers were asked to complete all questions in the survey.

The following table outlines the fieldwork dates and sample sizes for each wave of research. As a guide, when looking at how a result varies, differences should be between ± 2 to 4 percentage points to be sure they represent statistically significant (or 'real') differences and are not due to chance (based on 95% confidence intervals).

	Fieldwork dates	Sample size
Wave 1	26 th October - 30 th November 2015	1,360 keyworkers
Wave 2	31 st October - 9 th December 2016	1,274 keyworkers
Wave 3	23 rd October - 13 th December 2017	1,400 keyworkers
Wave 4	17 th October – 16 th December 2018	1,398 keyworkers

Where the 2018 result is significantly greater than in previous years this is highlighted by the use of a blue box, where it is lower it is highlighted by the use of a yellow box.



Notes for the reader

'N/A' is used to signify that a year-on-year comparison is unavailable due to the survey question not being asked in a comparable format, or at all.

Percentages are rounded to the nearest whole number. Where percentages do not add up to 100, this may be due to computer rounding or multiple responses. To ensure the bar charts are easy to read, where a response is three per cent or lower the figure is not shown.

Where data is available for more than two waves of the survey, this is shown in a line chart or included in tables in the report appendices.

2. Overall views of the Troubled Families Programme

Overall effectiveness

Embedding the approach

2 Overall views of the Troubled Families Programme

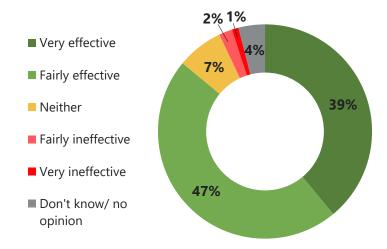
Keyworkers continue to be positive about the programme in terms of achieving whole family working.

Overall effectiveness

Most keyworkers (86%) agree that the delivery of the Troubled Families Programme is effective at achieving whole family working; with two in five (39%) who say that it is *very* effective.

Keyworkers have consistently regarded the programme as effective at achieving whole family working across all waves of the research

How effective or ineffective would you say the delivery of the Troubled Families Programme is at achieving... Whole family working?



	2016	2017	2018
Effective	85%	88%	86%
Ineffective	3%	3%	3%

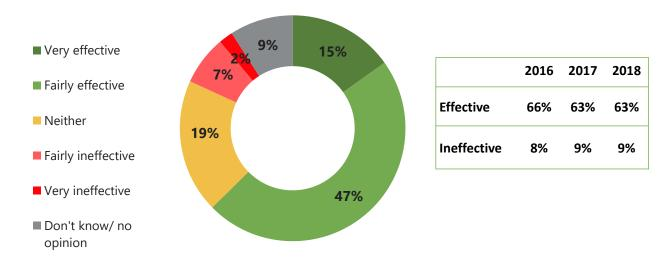
Base: All Keyworkers (1398): Fieldwork dates 18 October to 16 December 2018. (KW22B)

The majority of keyworkers feel that the programme is effective at achieving long term positive change in wider system reform, but fewer than for whole family working.

Consistent with the findings from previous waves, three in five keyworkers (63%) say the Troubled Families Programme is effective at achieving long-term positive change in wider system reform or service transformation.

However, this view is only held strongly by a minority of keyworkers; 15% say it is *very* effective, while 19% are not able to express an opinion either way.

How effective or ineffective would you say the delivery of the Troubled Families Programme is at achieving... Long term positive change in wider system reform/ service transformation in your local authority?



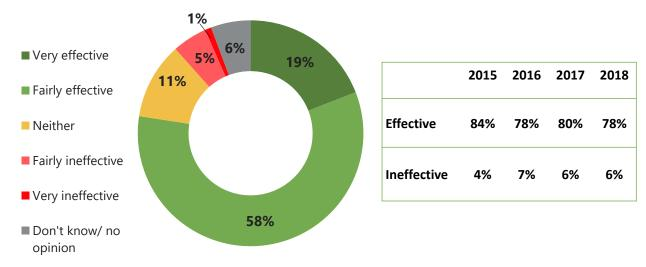
Base: All Keyworkers (1398): Fieldwork dates 18 October to 16 December 2018. (QKW22C)

The Troubled Families Programme is consistently regarded by keyworkers as effective at achieving long-term positive change in families' circumstances.

Over three-quarters of keyworkers (78%) say that the delivery of the Troubled Families Programme is **effective at achieving long term positive change in families' circumstances**. However, keyworkers are more likely to say that it is *fairly* effective in this respect, rather than *very* effective (58%, compared with 19%).

In line with previous years, very few (six per cent) say that the programme is *ineffective* at achieving long term positive change in families' circumstances.

How effective or ineffective would you say the delivery of the Troubled Families Programme is at achieving... Long term positive change in families' circumstances?



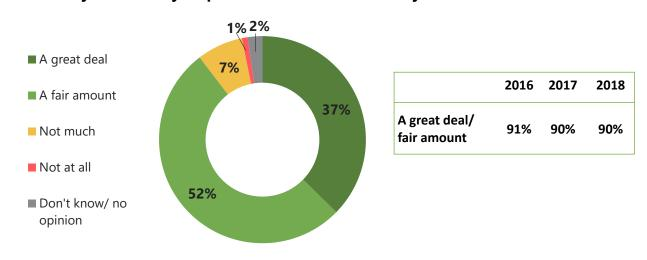
Base: All Keyworkers (1398): Fieldwork dates 18 October to 16 December 2018. (QKW22A)

Helping families avoid statutory intervention is regarded as a major success of the Troubled Families Programme.

In line with previous years, almost all keyworkers (90%) think that the Troubled Families Programme in their local authority helps families avoid statutory intervention.

Nearly two in five keyworkers (37%) say that the programme helps a *great deal* in this respect and half (52%) say *a fair amount*.

To what extent, if at all, would you say that the Troubled Families Programme in your local authority successfully helps families to avoid statutory intervention?



Base: All Keyworkers (1398): Fieldwork dates 18 October to 16 December 2018. (QKW2C)

2018

60%

40%

39%

36%

34%

27%

19%

12%

9%

7%

6%

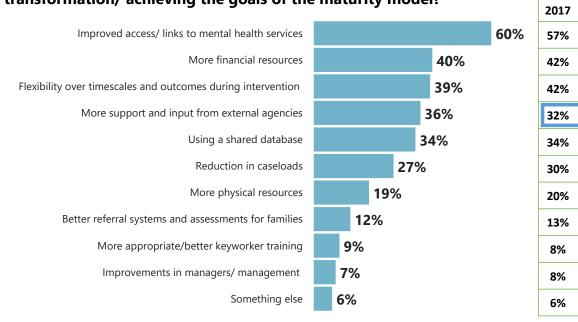
Improving access to mental health services is identified as key to making the programme more effective for service transformation and achieving the goals of the maturity model.

Keyworkers were asked which three things would make the Troubled Families Programme more effective for service transformation and achieving the goals of MHCLG's early help service transformation maturity model. Consistent with previous waves of the survey, **improved access to mental health services** is most often selected by keyworkers (60%).

Two in five keyworkers say that having more financial resources and flexibility over timescales and outcomes during intervention would make the programme more effective (40% and 39%, respectively).

Keyworkers tend to identify the same key priorities year-on-year. However, as highlighted in the chart below, the proportion of keyworkers who feel that more support and input from external agencies would make the programme more effective for service transformation has increased from 32% in 2017 to 36% in 2018.

What three things do you think would make the programme more effective for service transformation/ achieving the goals of the maturity model?



Base: All Keyworkers (1398): Fieldwork dates 18 October to 16 December 2018. (QKW23)

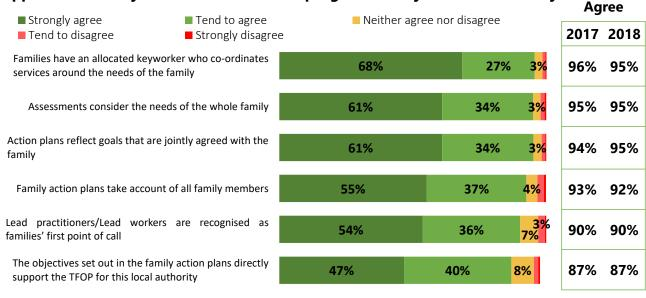
Keyworkers remain overwhelmingly positive about how the programme in their local authority engages families.

Embedding the approach

Keyworkers continue to express a high level of support for the way in which the Troubled Families Programme in their local authority engages families. In response to a range of statements, shown in the chart below, almost all keyworkers agree that 1:

- families have an allocated keyworker who co-ordinates services around the needs of the family (95%), and 68% *strongly* agree
- assessments consider the needs of the whole family (95%), with three in five (61%) who strongly agree
- action plans reflect goals that are jointly agreed with the family (95%), with again three in five (61%) who *strongly* agree
- family action plans take account of all family members (92%), including 55% who strongly agree
- lead practitioners or lead workers are recognised as families' first point of call (90%), and 54% strongly agree
- the objectives set out in the family action plans directly support the Troubled Families Outcome Plan for their local authority (87%), including 47% who *strongly* agree.

To what extent would you agree or disagree with the following statements about the approach taken by the Troubled Families programme in your local authority?



Base: All Keyworkers (1398): Fieldwork dates 18 October to 16 December 2018. Percentages only shown if 3% or more. (QKW1)

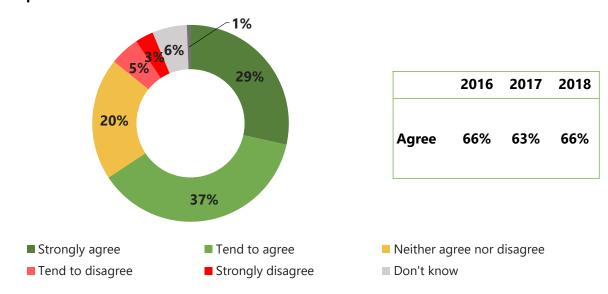
¹ A full table of results for all previous waves (2015 onwards) is included in the appendix.

Keyworkers are largely positive that the programme in their area is driving whole system reform across local partners

In line with findings from previous years, two-thirds of keyworkers (66%) agree that the programme in their local authority is **driving whole system reform**; including three in ten (29%) who *strongly* agree.

However, fewer keyworkers agree that the Troubled Families Programme is successful in this respect, compared with aspects of family engagement (outlined in the chart on the previous page).

To what extent would you agree or disagree with the following statement: The Troubled Families programme in your local authority is driving whole system reform across local partners?



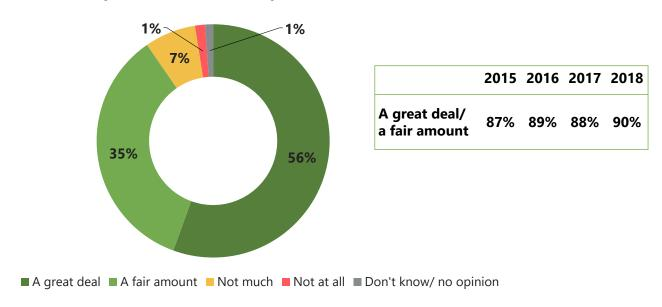
Base: All Keyworkers (1398): Fieldwork dates 18 October to 16 December 2018. (QKW1)

Keyworkers are consistently positive about their local programme in regards to it's focus on early intervention with families

Most keyworkers (90%) say that the Troubled Families Programme in their local authority area is focused on early intervention with families, including more than half (56%) who think the programme is focused on this a *great deal*.

This finding is consistent with previous years.

To what extent, if at all, would you say that the Troubled Families Programme in your local authority . . . is focused on early intervention with families



Base: All Keyworkers (1398): Fieldwork dates 18 October to 16 December 2018. (QKW2B)

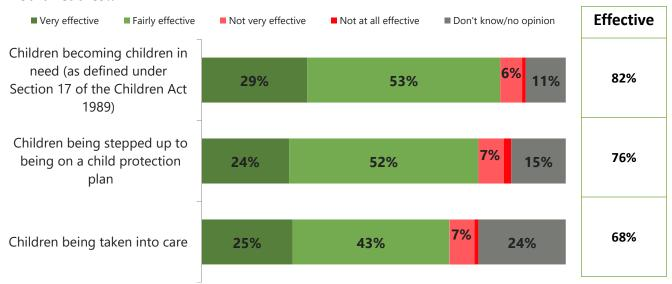
Keyworkers consider the programme to be effective at *preventing* issues that lead to children becoming children in need or stepped up to a child protection plan, but are relatively less confident that it prevents children being taken into care.

For the first time in 2018, both Keyworkers and TFCs were asked about the Troubled Families Programme in their local area in relation to **preventing** certain issues for families who have been on the programme.

Most keyworkers (82%) feel that the programme effectively prevents children becoming children in need (as defined under Section 17 of the Children Act 1989). Three-quarters also consider the programme effective at preventing children being stepped up to a child protection plan (76% agree).

While still positive, most keyworkers are relatively less inclined to rate the Troubled Families Programme as effective at preventing children being taken into care (68% agree).

Among families that have been on the Troubled Families Programme, how effective, if at all, has the programme in your local authority area been in preventing issues that would lead to..



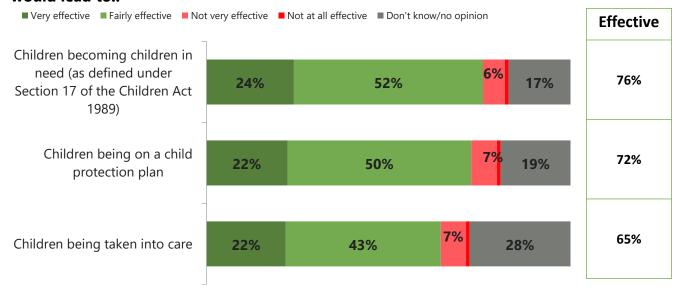
Base: All Keyworkers (1398): Fieldwork dates 18 October to 16 December 2018. Percentages only shown if 3% or more. (W4Q6KW)

Keyworkers also highlight the programme's effectiveness at resolving issues relating to children becoming children in need, being on a child protection plan, or being taken into care.

In 2018, keyworkers were also asked, for the first time, how effective the Troubled Families Programme in their local area has been at **resolving** the same issues relating to children in families who have been on the programme.

Findings reflect the same pattern found in terms of prevention: the majority of keyworkers (76%) feel that the programme is effective at resolving issues leading to children becoming children in need (as defined under Section 17 of the Children Act 1989) and leading to children being stepped up to being on a child protection plan (72% agree). However, slightly fewer (65%) feel that the programme in their local authority has resolved issues relating to children being taken into care.

Among families that have been on the Troubled Families Programme, how effective, if at all, has the programme in your local authority area been in resolving issues that would lead to..



Base: All Keyworkers (1398): Fieldwork dates 18 October to 16 December 2018. Percentages only shown if 3% or more. (W4Q7KW)

Overall views of the Troubled Families Programme – Summary

Keyworkers consistently regard the Troubled Families Programme as effective in terms of achieving whole family working and achieving long-term change in families' circumstances. Year-on-year the programme is also viewed by keyworkers as successful in terms of helping families avoid statutory intervention and is focused on early intervention with families.

While keyworkers are positive about the effectiveness of the programme in achieving long term positive change in wider system reform or service transformation and driving whole system reform across local partners, these views are less strongly held.

Overall, the approach taken by Troubled Families Programmes in regards to engaging families is viewed positively by keyworkers, including assessing the needs of the whole family, producing jointly agreed action plans that take into account all family members and their goals, and supporting the Troubled Families Outcome Plan (TFOP), alongside recognising lead practitioners as families' first point of call.

In line with findings from previous waves of the research, keyworkers think that improving access and links to **mental health services** would make the programme more effective. This is identified as a key step in making the programme more effective for service transformation or achieving the goals of MHCLG's early help service transformation maturity model.

Keyworkers are positive about the Troubled Families Programme in their local area in relation to both preventing and resolving children becoming children in need (as defined under Section 17 of the Children Act 1989) and being stepped up to being on a child protection plan. However, slightly fewer are confident about the Troubled Families Programme in terms of preventing, and resolving, children being taken into care.

3. The Keyworker role

Keyworker profile

Frequency of visits to families

Keyworker activities and types of supports

Actions used to help change behaviour

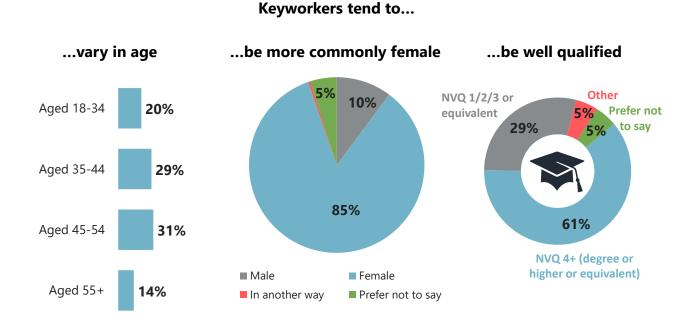
3 The keyworker role

Keyworkers are mostly female, well qualified and vary in age.

Keyworker profile

Most keyworkers who completed the survey are female (85%). The age profile is varied, but with three in five (60%) saying they are aged 35-54.

Three in five (61%) report they have a NVQ 4+ or equivalent qualification, and three in ten (29%) have a NVQ 1-3, or equivalent.

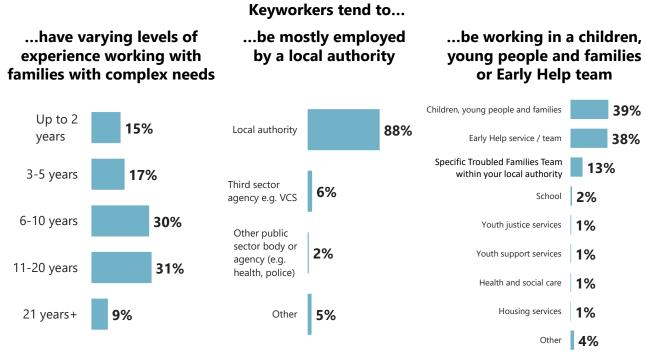


Base: All Keyworkers (1398): Fieldwork dates 18 October to 16 December 2018. (QD2, QD1, QD3)

Keyworkers are mostly employed by a local authority and work in children, young people and families or Early Help teams.

Keyworkers report that they are mainly employed by the local authority (88%), with two in five either representing a children, young people and families team (39%) or an Early Help service or team (38%). The number of keyworkers that report working for a specific Troubled Families Team within their local authority has reduced from 29% in 2017, to 13% in 2018. Early help is commonly defined as support for families before problems reach a stage where statutory services such as children's social care need to intervene.

Many of the keyworkers surveyed have extensive experience of working with families with complex needs: seven in ten (70%) have more than five years experience, including 30% who have six to ten years and 31% with 11-20 years.

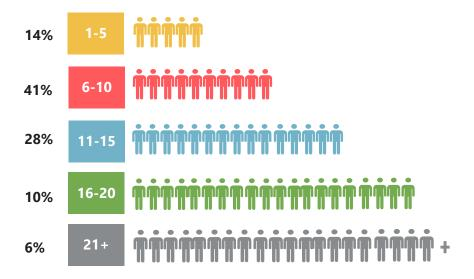


Base: All Keyworkers (1398): Fieldwork dates 18 October to 16 December 2018. (QA7, QA4, QA5)

Keyworkers' average caseload is 14 families, but a minority work with more than 21 families.

On average, keyworkers are working with around 14 families. This is slightly higher than the caseload reported in 2017 (an average of 12 families). The most common caseload is between six and ten families (41%). However, there is a wide range, and 15% have a caseload of between one and five families and six per cent working with more than 21 families.

What is your current caseload of families? If unsure, please give your best estimate.

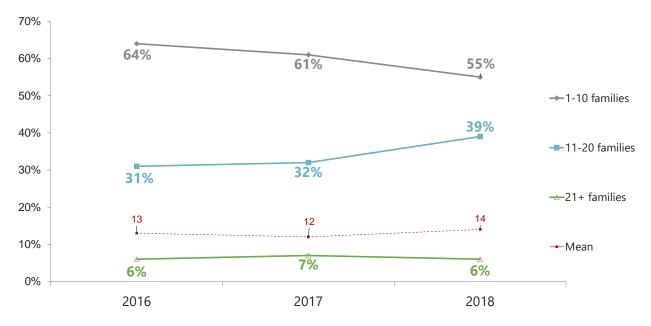


Base: All Keyworkers (1398): Fieldwork dates 18 October to 16 December 2018. (W2Q1KW)

Keyworker caseloads: Trend data (2016-2018)

The proportion of keyworkers with an average caseload of between one and ten families has fallen since 2016, with an increase in the proportion who say their caseload is between 11-20 families. However, overall the mean number has remained consistent between 2016 and 2018.

What is your current caseload of families? If unsure, please give your best estimate.



Base: All Keyworkers (1398): Fieldwork dates 18 October to 16 December 2018. (W2Q1KW)

The frequency of keyworker visits to families continues to be related to the intensity of engagement.

Frequency of visits to families

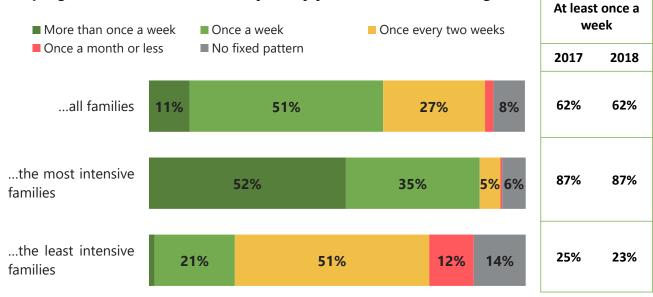
Most keyworkers (62%) report visiting each family they work with at least once a week, and one in ten (11%) visit families more than once a week.

In line with findings from the 2017 survey, the frequency of visits can be seen to be related to the intensity of engagement:

- Almost nine in ten (87%) visit the families that they are working with **most intensively** at least once a week, and over half (52%) visit more often.
- For the families that keyworkers are working with **least intensely** around one in five (21%) make visits at least once a week and half (51%) visit these families once every two weeks.

While there has been no change in the frequency of visits over the last year, the longer-term trend of a fall in the number of visits appears to have levelled out.

Thinking about all the families that you work with at the moment who are involved in the programme, how often would you say you visit each on average?

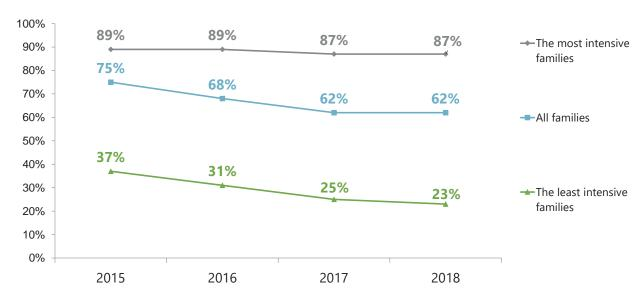


Base: All Keyworkers (1398): Fieldwork dates 18 October to 16 December 2018. Percentages only shown if 3% or more. (QKW4, QKW5, QKW6)

Keyworker visits to families: Trend data (2015-2018)

Thinking about all the families that you work with at the moment who are involved in the programme, how often would you say you visit each on average?

% at least once a week



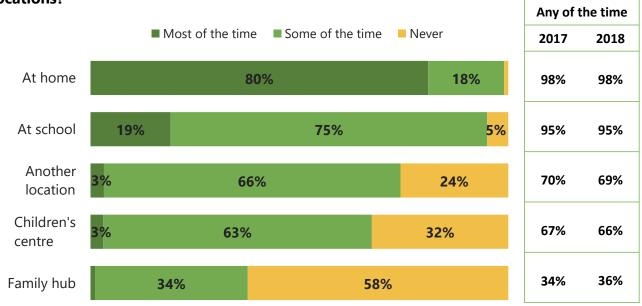
Base: All Keyworkers (1398): Fieldwork dates 18 October to 16 December 2018. (QKW4, QKW5, QKW6)

Most keyworkers work with families at home, but other locations are also commonly used.

Consistent with previous years, keyworkers typically work with families in their home: the majority (80%) visit families here *most* of the time.

Other locations are used at least *some* of the time, including schools (95%), children's centres (65%), and family hubs (36%), as well as 'other locations' (69%).

How frequently, if at all, do you see the families you work with at each of the following locations?



Base: All Keyworkers (1398): Fieldwork dates 18 October to 16 December 2018. Percentages only shown if 3% or more. (W3QKW1)

Keyworker activities are varied but the majority focus on working with families to address parenting issues.

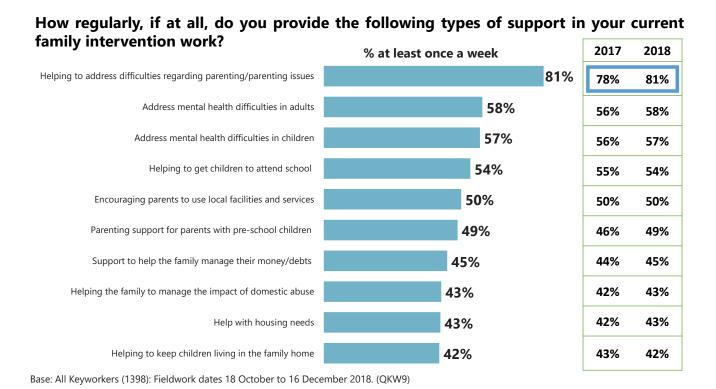
Keyworker types of support

In line with previous years, keyworkers continue to provide a wide range of support to families. However, support for families to address difficulties regarding **parenting or parenting issues** is most frequently offered; 81% say they do this at least once a week. This is an increase since 2017 (previously 78%).

Addressing mental health difficulties in both adults and children continues to feature highly in terms of the support keyworkers are offering in their family intervention work: three in five say they regularly provide support to address mental health difficulties in adults (58%) and children (57%).

Keyworkers continue to have a key role in supporting parents with helping to get children to attend school (54%), encouraging parents to use local facilities and services (50%), and providing parenting support for parents with pre-school children (49%).

Other key areas of support, provided regularly by keyworkers, are shown in the chart below and have remained consistent with findings in 2017. A full table of results for all previous waves (2015-2018) is included in the appendix.

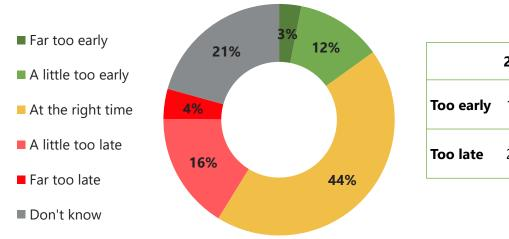


Keyworkers tend to think that employment support is being offered at the right time, as opposed to too early or late.

More than two in five keyworkers (44%) think that employment support is being offered to families at about the right time (44%).

In line with previous years, 15% think employment support is being offered to families *too early*, and one in five (21%) continue to say that employment support is being offered *too late*.

In general, would you say that employment support is being offered to families too early, too late or at about the right time during their time on the programme?



	2016	2017	2018
Too early	17%	16%	15%
Too late	21%	22%	21%

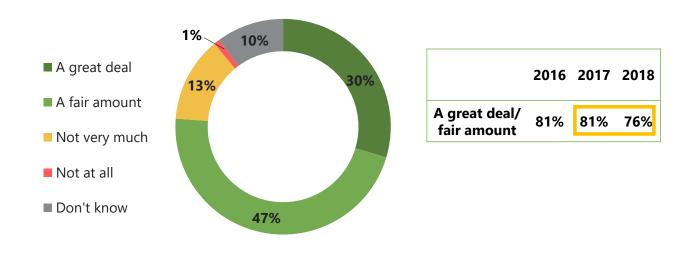
Base: All Keyworkers (1398): Fieldwork dates 18 October to 16 December 2018. (W2Q3KW)

Most keyworkers continue to agree that employment support is an integrated part of the programme

The majority of keyworkers feel that **employment support is an integrated part of the Troubled Families Programme** in their local authority: 76% think it is integrated a *great deal* or *fair amount*.

Although this remains high, the proportion who agree that employment support is integrated has declined since 2017 (81% in 2017, to 76% in 2018).

And to what extent, if at all, do you think employment support is an integrated part of the Troubled Families Programme in your local authority?



Base: All Keyworkers (1398): Fieldwork dates 18 October to 16 December 2018. (W2Q4KW)

2018

87%

76%

75%

58%

52%

20%

19%

14%

5%

Actions used to help change behaviour in families continue to focus on parenting, mental health and safeguarding.

Actions used to help change behaviour

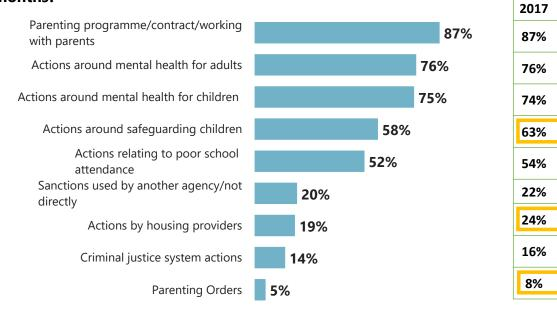
Keyworkers continue to use a variety of actions to encourage behaviour change in families. Consistent with previous years actions focus on parenting, mental health, and safeguarding children.

Parenting programmes or contracts (used by 87% of keyworkers) are most commonly used to help change behaviour. The majority of keyworkers also use actions around mental health for adults and for children (76% and 75% respectively).

Other popular actions include the **safeguarding of children** (58%) and taking action to tackle **poor school attendance** (52%).

Compared with 2017 there has been a drop in the proportion of keyworkers using actions around safeguarding children to help change behaviour, actions by housing providers and in the use of parenting orders. A full table of results for all previous waves is included in the appendix.

Which of the following, if any, have you used to help change behaviour in the last 6 months?



Base: All Keyworkers (1398): Fieldwork dates 18 October to 16 December 2018. (QKW10)

The keyworker role – Summary

The role of keyworkers remains largely unchanged over the last year. The frequency of visits to families continues to be related to the intensity of engagement: the vast majority (87%) visit families requiring the most intensive support at least once a week. For families requiring the least intensive support only one in five (21%) visit at least once a week.

Most keyworkers continue to work with families at home, but other locations are also used including schools and children centres and family hubs.

Helping to address difficulties regarding parenting remains the most common type of support that keyworkers provide. Other types of support that keyworkers currently offer include addressing mental health difficulties in adults and children (58% and 57% respectively) and helping to get children to attend school (54%). This reflects the variety of actions used by keyworkers to encourage behaviour change in families, namely parenting programmes or contracts and actions around mental health for adults and for children.

While the majority of keyworkers feel that employment support is an integrated part of the Troubled Families Programme in their local authority, the proportion who agree has declined since 2017 (81% in 2017, to 76% in 2018). However, consistent with 2017, more than two in five (44%) think that employment support is being offered at the right time. One in five believe that it is being offered too late (21%), and one in six say that it is offered too early (15%).

Keyworkers continue to use a variety of actions to help change families' behaviour, with most focus on parenting, mental health and safeguarding children.

4. Multi-agency working

Overall success

Working with partner services

Barriers to effective partnership working

4 Multi-agency working

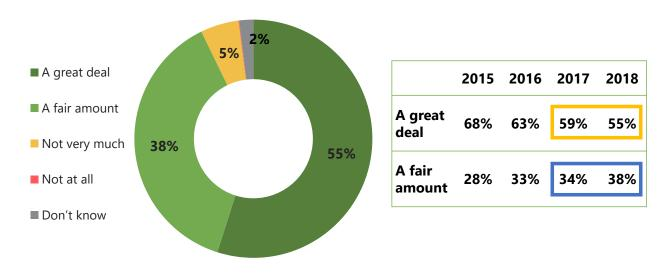
Keyworkers continue to believe that multi-agency working contributes significantly to the success of the programme.

Overall success

The vast majority of keyworkers are positive about the contribution of multi-agency partnership working towards the success of the Troubled Families Programme: 93% feel that the **multi-agency** partnership working contributes significantly.

While overall this is very positive, the longer term trend sees a decline in the proportion of keyworkers who feel that the multi-agency partnership contributes a *great deal* to the success of the programme, as shown in the chart below.

And to what extent does multi-agency partnership working contribute towards the success of the programme in your local authority?



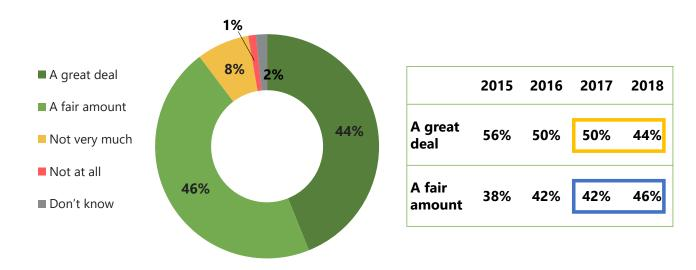
Base: All Keyworkers (1398): Fieldwork dates 18 October to 16 December 2018. (QKW12)

Keyworkers agree that local programmes encourage input from partner agencies.

Working with partner agencies

Consistent with previous years, nine in ten keyworkers (90%) think that the Troubled Families Programme encourages effective input from all agencies relevant to each case. While this is very positive overall, there has been a fall in the number of keyworkers who say the Programme encourages effective input from all agencies a *great deal* (44%), and a rise in the number who say it does so a *fair amount* (46%).

To what extent, if at all, would you say that the Troubled Families programme in your local authority . . . encourages effective input from all agencies relevant to each case



Base: All Keyworkers (1398): Fieldwork dates 18 October to 16 December 2018.(QKW2A)

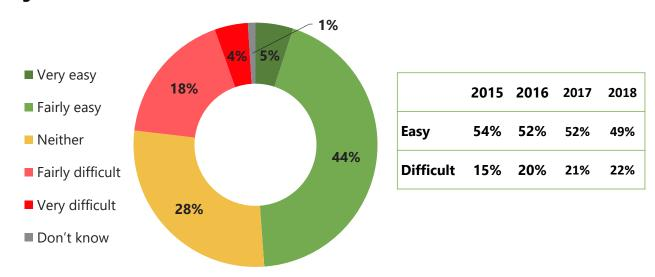
Just half of all keyworkers find it easy to get support from partner organisations

Despite keyworker's belief that multi-agency partnership working contributes to the success of the programme, they are less positive about their ability to get the support they need from partner organisations to deliver solutions for families: half (49%) say it is easy to get support, with most (44%) saying it is *fairly* easy, rather than *very* easy (five per cent).

One in five (22%) admit to finding it difficult to get support from partner organisations, and three in ten (28%) are unable to express a view either way.

While findings are consistent with 2017, looking across all four waves of the research, the proportion who find it difficult to get the support they need to deliver solutions for families from partner organisations has increased (from 15% in 2015, to 22% in 2018).

In general, how easy would you say it is to get the support you need from partner organisations to deliver solutions for families?



Base: All Keyworkers (1398): Fieldwork dates 18 October to 16 December 2018. (QKW11)

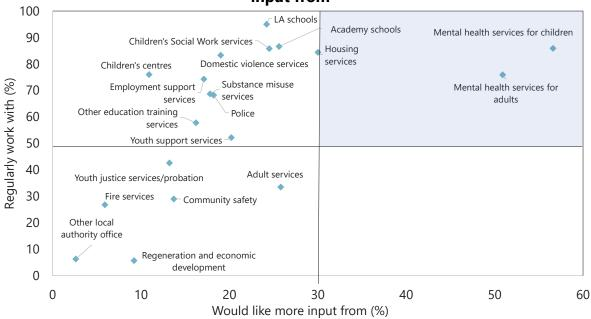
Keyworkers would like to receive more input from mental health and housing services

Keyworkers regularly work with a wide variety of services in order to support families. The organisations they most commonly work with are schools; either local authority (95%) or academies (87%), mental health services for children (86%), and Children's Social Work services (86%).

The chart below plots those services keyworkers work with most regularly against those they would like more input from; the bottom left hand quadrant includes the services they work with less frequently but feel they have sufficient input from; the top left indicates those worked with more frequently but feel again, that they receive sufficient input from; the top right includes those services that keyworkers would like more input from even though they are among those they already work with most regularly.

Consistent with the findings from 2015, 2016 and 2017, the analysis shows that keyworkers require greater engagement with mental health services for both children and adults (51% and 57%), along with housing services (30%).

Services keyworkers regularly work with compared with those they would like more input from



Base: All Keyworkers (1398): Fieldwork dates 18 October to 16 December 2018. (QKW13, QKW14)

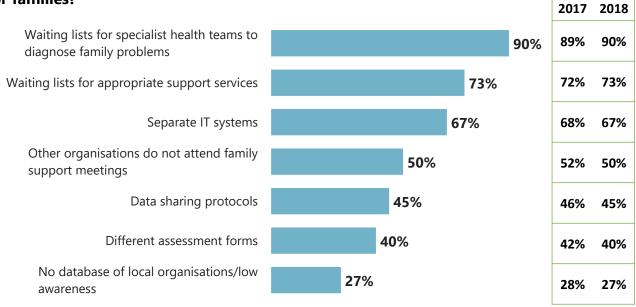
Keyworkers consistently identify waiting lists as the main barrier to effective partnership working.

Barriers to effective partnership working

Keyworkers identify the main barriers to effective partnership working as waiting lists for specialist health teams to diagnose family problems (e.g. Child and Adolescent Mental Health Services) (90%), along with waiting lists for appropriate support services (73%).

Other key barriers identified by keyworkers include **separate IT systems** (67%) and **other organisations not attending family support meetings** (50%). These are mostly consistent with the barriers in previous waves but, looking further back, waiting lists (for specialist health teams and appropriate support services) are considered more of an issue and concerns around data sharing protocols have declined.

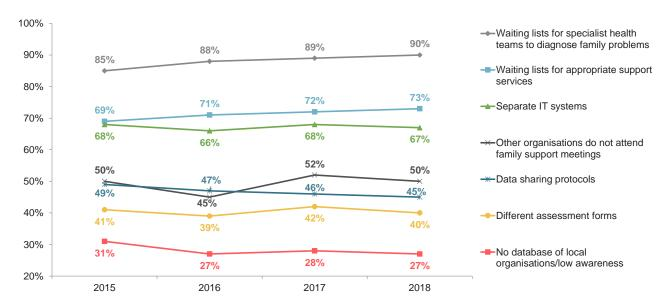




Base: All Keyworkers (1398): Fieldwork dates 18 October to 16 December 2018. (QKW15)

Barriers to effective partnership working: Trend data (2015-2018)

What are the main barriers, if any, to effective partnership working to deliver solutions for families?



Base: All Keyworkers (1398): Fieldwork dates 18 October to 16 December 2018. (QKW15)

Multi-agency working - Summary

A key component of the Service Transformation model is multi-agency working, which underpins the Troubled Families Programme. This is reflected in keyworkers' views of multi-agency working, with 93% saying it contributes to the success of the programme. In addition, 90% of keyworkers think that the programme encourages effective input from all agencies relevant to each case. However, there continues to be evidence of keyworkers finding it difficult to get support from partner organisations. Only half say that is easy (49%), with one in five (22%) finding it difficult.

As was the case in 2017, keyworkers continue to identify waiting lists both for specialist health teams to diagnose family problems and other appropriate support services as the main barriers to effective partnerships working. Reflecting this, and following a similar pattern to 2017, keyworkers would like to receive greater input from mental health services for both adults and children in order to support families.

5. Workforce development

Development of keyworker skills

Training, support and supervision

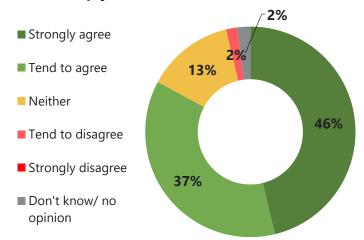
5 Workforce development

Keyworkers remain keen to develop their skills further in order to deliver more effective services.

Development of keyworker skills

Consistent with findings from previous waves, more than four in five keyworkers (83%) agree they would like to develop their skills further to help them deliver effective services for families; 46% strongly agree.

Troubled Families involves different ways of working for staff across the public service. To what extent do you agree or disagree that you would like to develop your skills further to help you deliver effective services for families?



	2016	2017	2018
Agree	82%	84%	83%
Disagree	3%	3%	2%

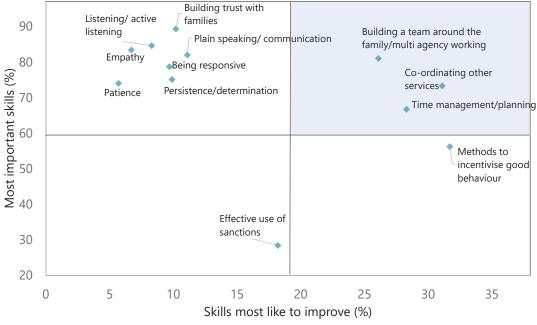
Base: All Keyworkers (1398): Fieldwork dates 18 October to 16 December 2018. (W2Q5KW).

Keyworkers identify incentivising good behaviour, co-ordinating other services and time management as skills they would like to improve.

In line with findings from previous waves of the research, keyworkers identify communication and relationship skills as most important in enabling them to deliver their role. Almost all keyworkers highlight the importance of **building trust with families** (89%), **active listening** (85%) and **empathy** (83%).

It is encouraging to note that these skills are less likely to be identified as ones they feel the need to improve upon. Instead keyworkers would like to develop methods to incentivise good behaviour among families (32%), to co-ordinate other services (31%) and to improve their time management and planning (28%). A quarter would like help to improve multi-agency working to build a team around the family (26%), and one in five would like to improve upon their effective use of sanctions.

Skills keyworkers identify as important compared with those they would like to improve



Base: All Keyworkers (1398): Fieldwork dates 18 October to 16 December 2018. (QKW17, QKW18)

The majority of keyworkers are positive about the quality, relevance and amount of training they receive.

Training, support and supervision

Keyworkers are positive about the training they receive: three quarters (74%) rate the **quality of training** as good, and a similar proportion (71%) rate the **relevance of training** as good.

Although slightly lower, three in five keyworkers also rate the **amount of training** as good, as shown in the chart below.

There has been a downward trend in the proportion rating training as good across the board since 2015, though overall attitudes remain very positive.

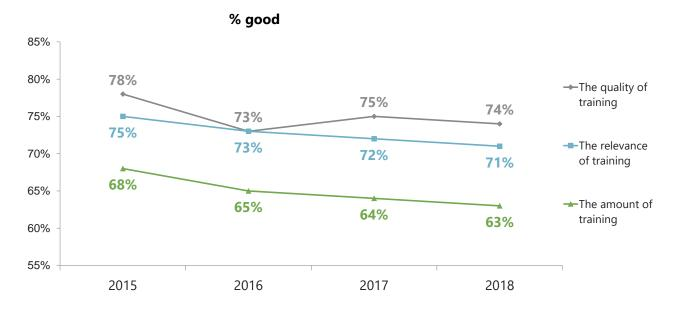
How would you rate the quality of the following aspects of the training you have received in relation to delivering your role with troubled families?



Base: All Keyworkers (1398): Fieldwork dates 18 October to 16 December 2018. Percentages only shown if 3% or more. (QKW19)

Keyworkers attitudes to the quality, relevance and amount of training they receive: Trend data (2015-2018)

How would you rate the quality of the following aspects of the training you have received in relation to delivering your role with troubled families?



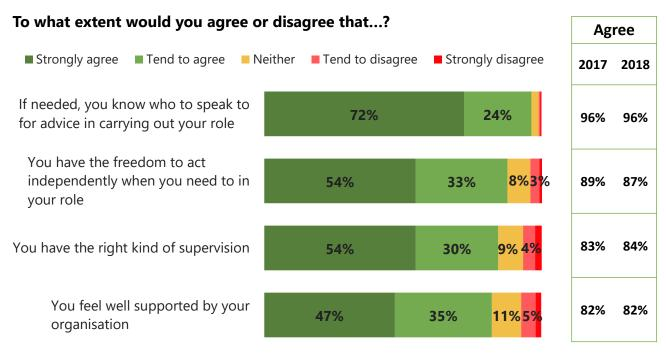
Base: All Keyworkers (1398): Fieldwork dates 18 October to 16 December 2018. (QKW19)

Keyworkers continue to feel well supported, with the right level of supervision in their role.

Consistent with previous years, keyworkers are overwhelmingly positive in terms of knowing who to speak to for advice in carrying out their role (96%). Nine in ten keyworkers also agree that they have the freedom to act independently in their role (87%).

Most keyworkers agree that they have the right kind of supervision, and feel well supported by their organisation (84% and 82%, respectively).

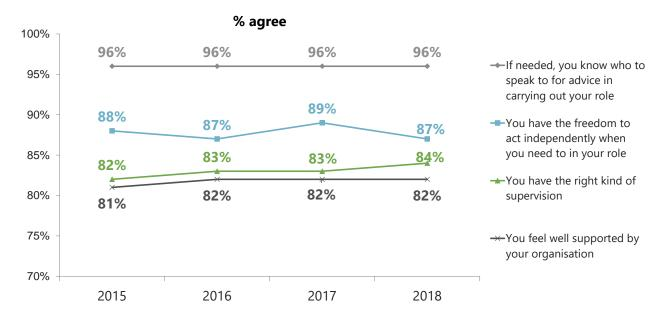
These positive attitudes towards support and supervision have remained consistent across all four waves of the research.



Base: All Keyworkers (1398): Fieldwork dates 18 October to 16 December 2018. Percentages only shown if 3% or more. (QKW20)

Support and supervision: Trend data (2015-2018)

To what extent would you agree or disagree that ...?



Base: All Keyworkers (1398): Fieldwork dates 18 October to 16 December 2018. (QKW20)

Workforce development - Summary

In line with previous years, keyworkers are overwhelmingly positive about the support and supervision they receive within their role and continue to agree that they have freedom to act independently when they need to.

The majority remain positive about the quality, relevance and amount of training they receive in relation to delivering their role. However, across the four waves of the survey there has been a significant fall in the proportion of keyworkers who rate both the amount and the relevance of training as good.

Looking ahead, keyworkers are keen to **develop their current skills further**, so they can deliver services more effectively, specifically they would like to improve multi-agency working, co-ordinate other services and develop their time management/planning skills, alongside knowing more about how to incentivise good behaviour

6 Conclusions

6 Conclusions

This is the **fourth annual survey of keyworkers** involved in delivering the Troubled Families Programme. The research set out to explore their views on the overall programme, their everyday roles, multi-agency working and their own development as keyworkers.

Overall, keyworkers remain positive about the Troubled Families Programme in their area in terms of engaging with families and achieving long-term positive change in whole family working, through early intervention.

Delivering the Troubled Families Programme – the keyworker role

The profile of keyworkers has remained consistent year-on-year: they are **well qualified** (61% hold an NVQ4+), and are more likely to be **women** (85%). The majority (70%) have **more than five years' experience** of working with families with complex needs, including 31% who have 11 or more years' experience.

Keyworkers are typically employed by a local authority (88%) and working within a children, young people and families team (39%) or an Early Help team (38%).

Their average caseload is 14 families and most of the time keyworkers visit families at home (80%). The survey findings do highlight a fall in the frequency of regular (at least once a week) visits to families, specifically to those keyworkers are working with *least* intensively; from 37% in 2015 to 23% in 2018. However, the majority of keyworkers maintain close contact with the families they work with *most* intensively; which is consistent across all four waves of research.

Keyworkers continue to offer a wide range of support to families: The focus is on providing help to address difficulties regarding parenting (81%) and helping to get children to attend school (54%). However, supporting adults (58%) and children (57%) with mental health difficulties is also a large part of their role.

The range of support offered to families is reflected in the actions keyworkers typically use to encourage changes in behaviour, notably parenting programmes or contracts (87%), and actions around mental health for adults (76%) and children (75%). The 2018 survey highlighted a significant fall in the proportion of keyworkers using actions around safeguarding children (from 63% in 2017, to 58% in 2018) and actions by housing providers (24% in 2017, to 19% in 2018) to change behaviour

Keyworkers continue to feel well supported by their organisation; they know who to speak to for advice and have the freedom to act independently. However, there remains an appetite among most keyworkers (83%) to develop their skills further. The skills they would like to improve are methods to incentivise good behaviour, co-ordination of other services and time management and planning.

Attitudes towards the Troubled Families Programme

Overall, keyworkers remain positive about the Troubled Families Programme. There is continued belief that it is effective in achieving whole family working (86%) and long-term positive change in families' circumstances (78%).

Most keyworkers (90%) continue to recognise that the programme in their area is focused on early intervention and say that this approach successfully helps families to avoid statutory intervention (90%).

Keyworkers are particularly positive about the approach taken by the Troubled Families Programme in their area to engaging families. Almost all say that assessments consider the needs of the whole family and action plans reflect goals that are jointly agreed with the family, with allocated keyworkers co-ordinating services around the needs of the family. The objectives set out in family action plans are regarded as directly supporting the Troubled Families Outcome Plan for their local authority and are seen as taking account of all family members. Lead practitioners or lead workers are recognised as families' first point of call.

Keyworkers are also positive about the Troubled Families Programme in their local authority in relation to both **preventing** and **resolving** children becoming **children in need** (as defined under Section 17 of the Children Act 1989) and being **stepped up to being on a child protection plan**. They are relatively less confident success in terms of preventing, and resolving, **children being taken into care**.

Employment support continues to be regarded as an integrated part of the Troubled Families Programme, although slightly fewer keyworkers feel this way than last year (76% say 'a great deal/ a fair amount' in 2018, compared with 81% in 2017). However, keyworkers continue to feel that employment is being offered at the right time, as opposed to too early or too late.

While overall views are positive, a minority of keyworkers continue to have reservations about the Troubled Families Programme's ability to achieve long-term positive change in wider system reform or service transformation. Further, they continue to believe in multi-agency partnership working; 93% say that it contributes to the success of the programme in their area, and 90% say it encourages effective input from all agencies relevant to each case (90%). However, there continues to be

evidence that keyworkers find it difficult to get support from partner organisations. Only half say that is easy (49%), with one in five (22%) finding it difficult.

As was the case in 2017, keyworkers identify **waiting lists**, both for specialist health teams to diagnose family problems and other appropriate support services, as the main barriers to effective partnership working. Reflecting this, and following a similar pattern to 2017, keyworkers would like to receive greater input from **mental health services** for both adults and children in order to support families.

Areas for development

The Troubled Families programme aims to bring about change in the delivery and management of local services for families, through whole family working, using a multi-agency approach. Keyworkers are consistently positive about both of these aspects of the programme, but persistent challenges remain:

The continued development of multi-agency working: the service transformation model is underpinned by multi-agency working. While almost all keyworkers agree that multi-agency working contributes to the success of the programme, one in five say it is difficult to get support from partner organisations to deliver solutions for families.

Achieving the goals of MHCLG's early help service transformation maturity model: keyworkers pinpoint improved access to mental health services, increased financial resources and flexibility over timescales and outcomes during intervention, as the top three things that would make the programme more effective for service transformation and to achieve the goals of the maturity model. In 2018, there was an increase in the proportion who call for more support and input from external agencies to help achieve these goals.

Improving relationships with health services: keyworkers consistently highlight the importance of improving links to mental health services in achieving the goals of the maturity model and making the programme more effective for service transformation. Year-on-year they highlight the need for more input from mental health services (for both adults and children) in order to support families, and they continue to identify waiting lists for specialist health teams to diagnose family problems as the main barrier to effective partnership working.

Improving skills to develop their role: keyworkers have a continued appetite to develop their skills to help them deliver effective services for family. They consistently identify the same key areas for development, notably methods to incentivise good behaviour among families, the ability to coordinate other services and time management and planning.

Appendices



Trend data tables

Fig A.1: Making the Troubled Families programme more effective for service transformation (Trend data 2016-2018)

What three things do you think would make the programme more effective for service transformation/ achieving the goals of the maturity model?

	2016	2017	2018
Improved access/ links to mental health services	54%	57%	60%
More financial services	38%	42%	40%
Flexibility over timescales and outcomes during intervention	38%	42%	40%
More support and input from external agencies	32%	32%	36%
Using a shared database	36%	34%	34%
Reduction in caseloads	28%	30%	27%
More physical resources	25%	20%	19%
Better referral systems and assessments for families	13%	13%	12%
More appropriate/ better keyworker training	9%	8%	9%
Improvements in managers/ management	8%	8%	7%
Something else	7%	6%	6%

Base: All Keyworkers (1398): Fieldwork dates 18 October to 16 December 2018. (QKW1)

Fig A.2: The approach taken by the Troubled Families programme (Trend data 2015-2018)

To what extent would you agree or disagree with the following statements about the approach taken by the Troubled Families programme in your local authority?

	2015	2016	2017	2018
Families have an allocated keyworker who co- ordinates services around the needs of the family	N/A	N/A	96%	95%
Assessments consider the needs of the whole family	95%	95%	95%	95%
Action plans reflect goals that are jointly agreed with the family	N/A	N/A	94%	95%
Family action plans take account of all family members	93%	94%	93%	92%
Lead practitioners/Lead workers are recognised as families' first point of call	90%	89%	90%	90%
The objectives set out in the family action plans directly support the TFOP for this local authority	88%	87%	87%	87%

Base: All Keyworkers (1398): Fieldwork dates 18 October to 16 December 2018. (QKW1)

Fig A.3: Keyworker types of support (Trend data 2015-2018)

How regularly, if at all, do you provide the following types of support in your current family intervention work?

% at least once a week

	2015	2016	2017	2018
Helping to address difficulties regarding parenting/parenting issues	82%	81%	78%	81%
Address mental health difficulties in adults	N/A	N/A	56%	58%
Address mental health difficulties in children	N/A	N/A	56%	57%
Helping to get children to attend school	65%	59%	55%	54%
Encouraging parents to use local facilities and services	59%	56%	50%	50%
Parenting support for parents with pre-school children	N/A	49%	46%	49%
Support to help the family manage their money/debts	51%	46%	44%	45%
Helping to keep children living in the family home	50%	47%	43%	42%
Help with housing needs	49%	47%	42%	43%
Helping the family to manage the impact of domestic abuse	47%	47%	42%	43%
Inter-parental relationship support	N/A	N/A	40%	40%
Helping to stop families getting involved in crime or ASB	51%	45%	39%	35%
Help with securing the right benefits	41%	38%	36%	35%
Helping adults in the family to get a job/training	43%	36%	33%	28%
Support for parents to access early years' service, e.g. childcare offer	N/A	N/A	32%	34%
Helping to reduce the use of alcohol	28%	27%	24%	21%
Helping with practical issues	29%	25%	23%	24%
Helping to reduce the use of non-prescription drugs	24%	20%	19%	16%

Base: All Keyworkers (1398): Fieldwork dates 18 October to 16 December 2018. (QKW9)

Fig A.4: Actions used to help change behaviour (Trend data 2015-2018)

Which of the following, if any, have you used to help change behaviour in the last 6 months?

	2015	2016	2017	2018
Parenting programme/contract/working with parents	N/A	N/A	87%	87%
Actions around mental health for adults	N/A	N/A	76%	76%
Actions around mental health for children	N/A	N/A	74%	75%
Actions around safeguarding children	58%	67%	63%	58%
Actions relating to poor school attendance	42%	53%	54%	52%
Actions by housing providers	25%	24%	24%	19%
Sanctions used by another agency/not directly	N/A	N/A	22%	20%
Criminal justice system actions	21%	18%	16%	14%
Parenting Orders	9%	7%	8%	5%

Base: All Keyworkers (1398): Fieldwork dates 18 October to 16 December 2018.

Pre-codes have changed over time, as such a degree of caution should be taken in comparing trend data. (QKW10)

Rachel Williams

Research Director rachel.williams@ipsos.com

Emily Mason

Research Executive emily.mason@ipsos.com

Anna Tench

Graduate Research Executive anna.tench@ipsos.com

For more information

3 Thomas More Square London E1W 1YW

t: +44 (0)20 3059 5000

www.ipsos-mori.com http://twitter.com/lpsosMORI

About Ipsos MORI's Social Research Institute

The Social Research Institute works closely with national governments, local public services and the not-for-profit sector. Its c.200 research staff focus on public service and policy issues. Each has expertise in a particular part of the public sector, ensuring we have a detailed understanding of specific sectors and policy challenges. This, combined with our methods and communications expertise, helps ensure that our research makes a difference for decision makers and communities.