



About this document

This document contains information regarding the teaching profession in Scotland. The information that GTC Scotland is able to hold on its register is set out in the Teachers' Registration (Scotland) Rules 2004.

About GTCS

The General Teaching Council for Scotland is the independent professional body which maintains and enhances teaching standards and promotes and regulates the teaching profession in Scotland. We strive to be a world leader in professional education issues. The General Teaching Council for Scotland aims to promote equality and diversity in all its activities.

Disclaimer

The information contained in this report was correct at the time of printing. GTC Scotland cannot be held responsible for any issues arising from any errors or subsequent changes in requirements.

Copyright

Introduction

Introduction to this Digest

This is the tenth Statistical Digest produced by GTC Scotland from its register of qualified teachers. The GTC Scotland Register holds detailed information regarding the teaching profession in Scotland. The information that the Council is able to hold on its register is set out in the Teachers' Registration (Scotland) Rules.

This digest contains the numbers of registered teachers are split on the voting category, age, gender and sector. The numbers of Probationer teacher currently participating on the Teacher Induction scheme are split by sector, age and gender. Where available further information on ethnicity and disability declaration have also been included.

This digest also includes figures collected from our Investigating and Disciplinary procedures.

Criteria and terms used

The data contained in the digest is based on the following criteria:

- Registered Teachers refers to qualified teachers currently employed in local authority schools where registration is a requirement. Other qualified teachers employed in Independent schools, higher education and further education are encouraged to register.
- Fully Registered Teachers refers to those teachers who are fully registered with the Council.
- Provisionally Registered Teachers refers to probationer teacher who have completed an approved initial teaching qualification.
 Some teachers will have been given provisional registration through an Exceptional Admissions route.

- Probationer Teachers refers to teachers registered on the Teacher Induction
 Scheme, aiming to meet the requirements of the Standard for Full Registration, and form a subset of provisionally registered teachers. Probationer teachers are employed in Primary and Secondary schools only.
- Head Teacher refers to a teacher currently employed in a head teacher's post.
- Chartered Teacher refers to teachers who have achieved the Standard for Chartered Teacher.
- Non Local Authority Teachers refers to registered teachers working in Independent or non local authority schools.
- All Core Subjects refers to secondary sector subjects that are taught through teacher education establishments in Scotland.
- Investigating and Disciplinary Procedures refers to our regulatory functions and the cases referred to the Investigating Sub-Committee and Disciplinary Sub-Committee.

The census date for the data taken from the registry is 31 March 2011.

Comparison date (where applicable) is taken from the Register of 31 March 2010.

Data is continuously updated on the Register. The data recorded is a real-time snapshot and can increase or decrease.

The management and publication of all information from the GTC Register of qualified teachers is in keeping with Data Protection legislation and safeguards against the publication of data about individuals.

Contents

Contents

ntroduction	03
Registered teachers	06
Registered teachers by voting category	06
Registered teachers by gender	06
Registered teachers by age range	0
Fotal number of male registered teachers by sector and age range	08
Total number of female registered teachers by sector and age range	08
Total number of male and female registered teachers by sector and age range	09
Number of registered teachers by disability declaration	09
Number of registered teachers by main subject name	10
Number of registered teachers by ethnic origin	1
Fully registered teachers	12
Fully registered teachers by voting category	12
Fully registered teachers by gender	12
Fully registered teachers by age range	13
Total number of male fully registered teachers by sector and age range	14
Total number of female fully registered teachers by sector and age range	14
Total number of male and female fully registered teachers by sector and age range	1!
Number of fully registered teachers by disability declaration	1!
Number of fully registered teachers by main subject name	16
Number of fully registered teachers by ethnic origin	17
Provisionally registered teachers	18
Provisionally registered teachers by voting category	18
Provisonally registered teachers by gender	19
Provisonally registered teachers by age range	19
Total number of male provisonally registered teachers by sector and age range	20
Total number of female provisonally registered teachers by sector and age range	20
Total number of male and female provisonally registered teachers by sector and age range	2
Number of provisonally registered teachers by disability declaration	2
Number of provisonally registered teachers by main subject name	22
Number of provisonally registered teachers by ethnic origin	2.

04 GTCScotland

Probationer teachers on Teacher Induction Scheme	24
Probationer teachers by sector	24
Probationer teachers by age range	25
Probationer teachers by gender	26
Total number of male probationer teachers by sector and age range	26
Total number of female probationer teachers by sector and age range	27
Total number of male and female probationer teachers by sector and age range	27
Number of probationer teachers by ethnic origin	28
Number of probationer teachers by disability declaration	29
Chartered teachers	30
Chartered teachers by sector	30
Chartered teachers by voting category	30
Chartered teachers by age range	31
Head teacher splits	32
Head teachers by sector	32
Head teachers by voting category and gender	33
Head teachers by voting category and age range	33
Non local authority teachers	34
Number of non local authority teachers by voting category	34
Number of non local authority teachers by age range	34
Number of non local authority teachers by gender	35
Number of non local authority teachers by sector and age range	35
All core subjects	36
Investigating and disciplinary procedures	37

Fully registered teachers

Provisionally registered teachers

Registered teachers by voting category

Registered teachers by gender Registered teachers

by age range

Registered teachers

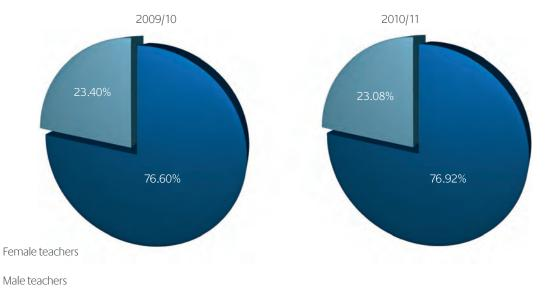
There are currently 81,246 registered teachers in Scotland for term 2010/2011 compared with 82,865 registered teachers for term 2009/2010

Number of registered teachers by voting category

	Number 2009/10	Percent 2009/10	Number 2010/11	Percent 2010/11
Further education	817	0.99%	731	0.90%
Primary	38,007	45.87%	37,647	46.37%
Primary/Nursery head teacher	2,655	3.20%	2,475	3.05%
Secondary	40,552	48.94%	39,606	48.75%
Secondary head teacher	478	0.58%	439	0.54%
Teacher education institution	315	0.38%	287	0.35%
Teacher pre-school non-school	41	0.05%	34	0.04%
Total	82,178	100.00%	81,246	100.00%

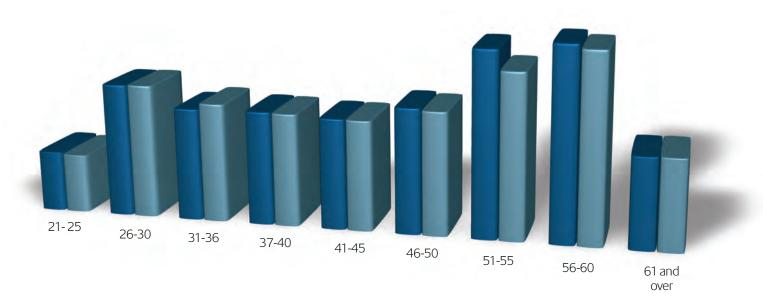
Number of registered teachers by gender

	Number 2009/10	Percent 2009/10	Number 2010/11	Percent 2010/11
Female	63,477	76.60%	62,498	76.92%
Male	19,388	23.40%	18,748	23.08%
Total	82,865	100.00%	81,246	100.00%



Number of registered teachers by age range

	Number 2009/10	Percent 2009/10	Number 2010/11	Percent 2010/11
21 - 25	4,470	5.39%	4,355	5.36%
26-30	9,830	11.86%	9,864	12.14%
31 - 35	8,291	10.01%	8,758	10.78%
36-40	8,358	10.09%	8,311	10.23%
41 - 45	8,143	9.83%	8,117	9.99%
46 - 50	9,207	11.11%	9,065	11.16%
51 - 55	13,631	16.45%	12,150	14.95%
56-60	14,217	17.16%	13,888	17.09%
61 and over	6,718	8.11%	6,738	8.29%
Total	82,865	100.00%	81,246	100.00%



2009/10

2010/11

Fully registered teachers

Provisionally registered teachers

Total number of male registered teachers by sector and age range

Total number of female registered teachers by sector and age range

Total number of male and female registered teachers by sector and age range

Number of registered teachers by disability declaration

Registered teachers

Number of male registered teachers by sector and age range*

	Further Education	Primary	Secondary	Total	Further Education	Primary	Secondary	Total
	Education			2009/10	Education			2010/11
21 - 25	_	181	557	738	_	196	520	716
26 - 30	1	453	1,494	1,948	2	481	1,450	1,933
31 - 35	10	411	1,339	1,760	7	436	1,386	1,829
36 - 40	14	367	1,495	1,876	16	371	1,426	1,813
41 - 45	26	292	1,476	1,794	23	303	1,466	1,792
46 - 50	44	242	1,858	2,144	37	277	1,774	2,088
51 - 55	103	297	2,506	2,906	81	251	2,252	2,584
56 - 60	94	345	2,887	3,326	100	328	2,733	3,161
61 and over	77	189	1,749	2,015	67	202	1,758	2,027
Total	369	2,777	15,361	18,507	333	2,845	14,765	17,943

Number of female registered teachers by sector and age range*

	Further	Primary	Secondary	Total	Further	Primary	Secondary	Total
	Education			2008/09	Education			2009/10
21 - 25	2	2,483	1,247	3,732	1	2,435	1,203	3,639
26 - 30	6	4,745	3,128	7,879	6	4,865	3,058	7,929
31 - 35	14	3,648	2,826	6,488	8	3,943	2,952	6,903
36 - 40	30	3,628	2,654	6,312	24	3,673	2,663	6,360
41 - 45	42	3,488	2,524	6,054	40	3,556	2,463	6,059
46 - 50	81	3,509	3,061	6,651	69	3,597	2,934	6,600
51 - 55	118	5,261	4,344	9,723	111	4,560	4,018	8,689
56 - 60	108	5,702	3,903	9,713	99	5,611	3,898	9,608
61 and over	47	2,766	1,504	4,317	40	2,589	1,652	4,281
Total	448	35,230	25,191	60,869	398	34,829	24,841	60,068

O8 GTC Scotland

Number of male and female registered teachers by sector and age range*

	Further	Primary	Secondary	Total	Further	Primary	Secondary	Total
	Education			2009/10	Education			2010/11
21 - 25	2	2,664	1,804	4,470	1	2,631	1,723	4,355
26-30	7	5,198	4,622	9,827	8	5,346	4,508	9,862
31 - 35	24	4,059	4,165	8,248	15	4,379	4,338	8,732
36-40	44	3,995	4,149	8,188	40	4,044	4,089	8,173
41 - 45	68	3,780	4,000	7,848	63	3,859	3,929	7,851
46 - 50	125	3,751	4,919	8,795	106	3,874	4,708	8,688
51 - 55	221	5,558	6,850	12,629	192	4,811	6,270	11,273
56-60	202	6,047	6,790	13,039	199	5,939	6,631	12,769
61 and over	124	2,955	3,253	6,332	107	2,791	3,410	6,308
Total	817	38,007	40,552	79,376	731	37,674	39,606	78,011

Number of registered teachers by disability declaration*

	2009/10	Percentage	2010/11	Percentage
No	18,191	21.95%	20,748	25.54%
Yes	258	0.31%	305	0.38%
Not Disclosed	64,415	77.74%	60,192	74.09%
Total	82864	100.00%	81245	100.00%

Fully registered teachers

Provisionally registered teachers

Number of registered teachers by main subject name

Number of registered teachers by ethnic origin

Registered teachers

Number of registered teachers by main subject name (Core subjects)*

	2009/10	2010/11
	'	2010/11
ART & DESIGN	1,148	1,198
BIOLOGY	2,180	2,080
BIOLOGY WITH SCIENCE	812	898
BUSINESS EDUCATION	541	567
CHEMISTRY	2171	2,023
CHEMISTRY WITH SCIENCE	599	647
CLASSICS	88	87
CLASSICS (Classical studies)	22	29
COMPUTING	1888	1,868
DRAMA	496	517
ECONOMICS	1407	1,339
ENGLISH	5823	5,760
FRENCH	3110	3,036
GAELIC	130	126
GEOGRAPHY	2118	2,057
GERMAN	1539	1,458
HISTORY	3368	3,319
HOME ECONOMICS	1818	1,761
ITALIAN	242	241
MANDARIN	8	15
MATHEMATICS	5,618	5,535
MEDIA STUDIES	115	113
MODERN STUDIES	2,327	2,318
MUSIC	1,752	1,766
PHYSICAL EDUCATION	3,615	3,655
PHYSICS	1,561	1,443
PHYSICS WITH SCIENCE	483	530
RELIGIOUS EDUCATION	1321	1,331
SCIENCE	40	39
SPANISH	780	816
TECHNOLOGICAL EDUCATION	1,140	1,190
TESOL	135	130
Total	48,395	47,892

10 GTCScotland

Number of registered teachers by ethnic origin

	Female	Male	Total	Female	Male	Total
			2009/10			2010/11
African	65	96	161	51	82	133
Any Mixed background	76	35	111	88	37	125
Any Other White background	3,746	1,064	4,810	3,693	1,029	4,722
Bangladeshi	4	2	6	4	1	5
Caribbean	7	5	12	8	6	14
Chinese	37	7	44	40	6	46
English	1,475	537	2,012	1,603	548	2,151
Indian	68	25	93	74	26	100
Irish	425	134	559	521	170	691
Not Disclosed	44,104	13,607	57,711	41,203	12,554	53,757
Other Asian background	19	10	29	20	8	28
Other Background	63	27	90	59	28	87
Other Black background	7	5	12	8	4	12
Other British	315	102	417	369	122	491
Pakistani	85	29	114	94	33	127
Scottish	12,900	3,673	16,573	14,580	4,064	18,644
Welsh	80	30	110	82	30	112
Total	63,476	19,388	82,864	62,497	18,748	81,245

 $^{^*}$ The figures provided in these tables exclude those in the following categories: Teacher Education Institution (TEI); and Teacher Pre-school Non-school (TNS).

Fully registered teachers by voting category

Fully registered teachers by gender

Fully registered teachers by age range

Fully registered teachers

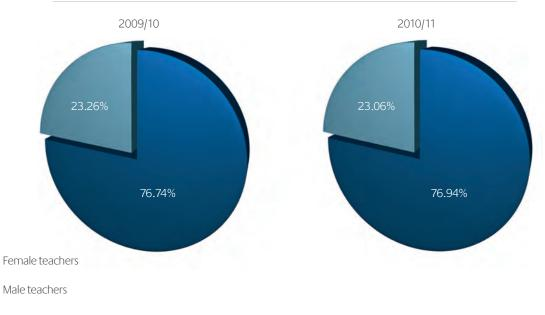
There are currently
76,714 fully registered
teachers in Scotland
for term 2010/2011
compared with
77,310 fully registered
teachers for term
2009/2010

Number of fully registered teachers by voting category

	Number 2009/10	Percent 2009/10	Number 2010/11	Percent 2010/11
Further education	648	0.84%	626	0.82%
Primary	35,250	45.60%	35,289	46.00%
Primary/Nursery head teacher	2,654	3.43%	2,475	3.23%
Secondary	37,932	49.06%	37,568	48.97%
Secondary head teacher	478	0.62%	439	0.57%
Teacher education institution	310	0.40%	286	0.37%
Teacher pre-school non-school	38	0.05%	31	0.04%
Total	77,310	100.00%	76,714	100.00%

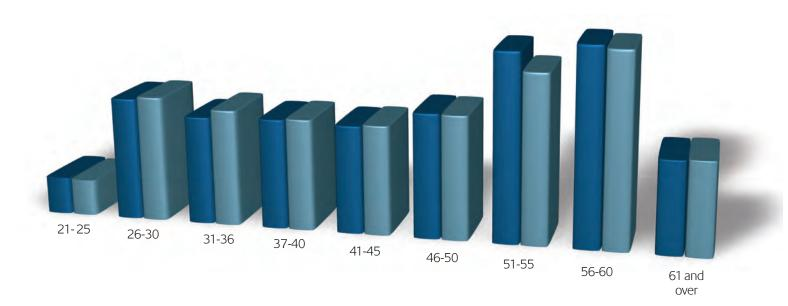
Number of fully registered teachers by gender

	Number 2009/10	Percent 2009/10	Number 2010/11	Percent 2010/11
Female	59,324	76.74%	59,022	76.94%
Male	17,986	23.26%	17,692	23.06%
Total	77,310	100.00%	76,714	100.00%



Number of fully registered teachers by age range

	Number 2009/10	Percent 2009/10	Number 2010/11	Percent 2010/11
21 - 25	2,668	3.45%	2,593	3.38%
26-30	8,741	11.31%	8,940	11.65%
31 - 35	7,684	9.94%	8,275	10.79%
36-40	7,815	10.11%	7,917	10.32%
41 - 45	7,661	9.91%	7,777	10.14%
46-50	8,824	11.41%	8,792	11.46%
51 - 55	13,329	17.24%	11,993	15.63%
56-60	13,988	18.09%	13,762	17.94%
61 and over	6,600	8.54%	6,665	8.69%
Total	77,310	100.00%	76,714	100.00%



2008/09

2009/10

Fully registered teachers

Provisionally registered teachers

Total number of male fully registered teachers by sector and age range

Total number of female

by sector and age range

Total number of male and
female fully registered
teachers by sector and
age range

fully registered teachers

Number of fully registered teachers by disability declaration

Fully registered teachers

Number of male fully registered teachers by sector and age range*

	Further	Primary	Secondary	Total	Further	Primary	Secondary	Total
	Education			2009/10	Education			2010/11
21 - 25	-	88	311	399	_	99	309	408
26 - 30	1	358	1,330	1,689	2	386	1,324	1,712
31 - 35	8	352	1,241	1,601	6	392	1,309	1,707
36 - 40	10	336	1,379	1,725	12	339	1,364	1,715
41 - 45	17	260	1,396	1,673	19	286	1,405	1,710
46 - 50	29	225	1,766	2,020	32	266	1,712	2,010
51 - 55	79	280	2,439	2,798	65	243	2,217	2,525
56 - 60	77	333	2,830	3,240	82	322	2,703	3,107
61 and over	64	186	1712	1,962	59	200	1,734	1,993
Total	285	2,418	14,404	17,107	277	2,533	14,077	16,887

Number of female fully registered teachers by sector and age range*

	Further	Primary	Secondary	Total	Further	Primary	Secondary	Total
	Education			2009/10	Education			2010/11
21 - 25	1	1488	780	2,269	-	1,493	692	2,185
26 - 30	4	4,246	2,799	7,049	5	4,451	2,770	7,226
31 - 35	10	3,406	2,624	6,040	5	3,743	2,794	6,542
36 - 40	21	3,431	2,469	5,921	18	3,501	2,546	6,065
41 - 45	26	3,310	2,359	5,695	36	3,397	2,369	5,802
46 - 50	62	3,384	2,947	6,393	56	3,501	2,849	6,406
51 - 55	99	5,176	4,256	9,531	99	4,516	3,977	8,592
56 - 60	98	5,644	3,829	9,571	92	5,582	3,862	9,536
61 and over	42	2,747	1,465	4,254	38	2,572	1,632	4,242
Total	363	32,832	23,528	56,723	349	32,756	23,491	56,596

GTC Scotland

Number of male and female fully registered teachers by sector and age range*

	Further	Primary	Secondary	Total	Further	Primary	Secondary	Total
	Education			2009/10	Education			2010/11
21 - 25	1	1,576	1,091	2,668		1,592	1,001	2,593
26-30	5	4,604	4,129	8,738	7	4,837	4,094	8,938
31 - 35	18	3,758	3,865	7,641	11	4,135	4,103	8,249
36-40	31	3,767	3,848	7,646	30	3,840	3,910	7,780
41 - 45	43	3,570	3,755	7,368	55	3,683	3,774	7,512
46 - 50	91	3,609	4,713	8,413	88	3,767	4,561	8,416
51 - 55	178	5,456	6,695	12,329	164	4,759	6,194	11,117
56-60	175	5,977	6,659	12,811	174	5,904	6,565	12,643
61 and over	106	2,933	3,177	6,216	97	2,772	3,366	6,235
Total	648	35,250	37,932	73,830	626	35,289	37,568	73,483

Number of fully registered teachers by disability declaration*

	Female	Male	Total	Female	Male	Total
			2009/10			2010/11
No	11,439	3248	14,687	13,555	3,820	17,375
Yes	130	55	185	163	66	229
Not Disclosed	47,754	14,683	62,437	45,303	13,806	59,109
Total	59,323	17,986	77,309	59,021	17,692	76,713

Fully registered teachers Provisionally registered teachers

Number of fully registered teachers by main subject name Number of fully registered

teachers by ethnic origin

Fully registered teachers

Number of fully registered teachers by main subject name (Core subjects)*

	Total	Total
	2009/10	2010/11
ART & DESIGN	1,148	1,198
BIOLOGY	2,180	2,080
BIOLOGY WITH SCIENCE	812	898
BUSINESS EDUCATION	541	567
CHEMISTRY	2,171	2,023
CHEMISTRY WITH SCIENCE	599	647
CLASSICS	88	87
CLASSICS (CLASSICAL STUDIES)	22	29
COMPUTING	1,888	1,868
DRAMA	496	517
ECONOMICS	1,407	1,339
ENGLISH	5,823	5,760
FRENCH	3,110	3,036
GAELIC	130	126
GEOGRAPHY	2,118	2,057
GERMAN	1,539	1,458
HISTORY	3,368	3,319
HOME ECONOMICS	1,818	1,761
ITALIAN	242	241
MANDARIN	8	15
MATHEMATICS	5,618	5,535
MEDIA STUDIES	115	113
MODERN STUDIES	2,327	2,318
MUSIC	1,752	1,766
PHYSICAL EDUCATION	3,615	3,655
PHYSICS	1,561	1,443
PHYSICS WITH SCIENCE	483	530
RELIGIOUS EDUCATION	1,321	1,331
SCIENCE	40	39
SPANISH	780	816
TECHNOLOGICAL EDUCATION	1,140	1,190
TESOL	135	130
Total	48,395	47,892

16 GTCScotland

Number of fully registered teachers by ethnic origin

	Female	Male	Total	Female	Male	Total
			2009/10			2010/11
African	38	55	93	31	49	80
Any Mixed background	50	28	78	70	31	101
Any Other White background	3,415	954	4,369	3,392	947	4,339
Bangladeshi	1	2	3	2		2
Caribbean	6	4	10	5	5	10
Chinese	23	5	28	28	6	34
English	1,216	456	1,672	1,353	477	1,830
Indian	41	19	60	45	17	62
Irish	301	100	401	353	112	465
Not Disclosed	43,328	13,282	56,610	40,877	12,410	53,287
Other Asian background	12	5	17	12	6	18
Other Background	46	22	68	48	26	74
Other Black background	6	3	9	6	4	10
Other British	227	74	301	283	89	372
Pakistani	58	23	81	71	24	95
Scottish	10,489	2,929	13,418	12,374	3,464	15,838
Welsh	66	25	91	71	25	96
Total	59,323	17,986	77,309	59,021	17,692	76,713

^{*}The figures provided in these tables exclude those in the following categories: Teacher Education Institution (TEI); and Teacher Pre-school Non-school (TNS).

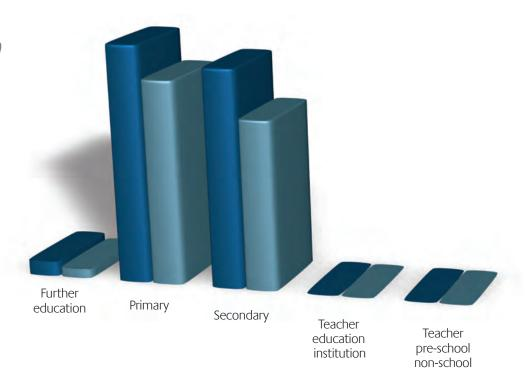
Provisionally registered teachers by age range

Provisionally registered teachers

There are currently 4,300 provisionally registered teachers in Scotland for term 2010/2011 compared with 5,286 provisionally registered teachers for term 2009/2010

Number of provisionally registered teachers by voting category

	Number 2009/10	Percent 2009/10	Number 2010/11	Percent 2010/11
Further education	164	3.10%	102	2.37%
Primary	2,665	50.42%	2,291	53.28%
Secondary	2,449	46.33%	1,903	44.26%
Teacher education institution	5	0.09%	1	0.02%
Teacher pre-school non-school	3	0.06%	3	0.07%
Total	5,286	100.00%	4,300	100.00%

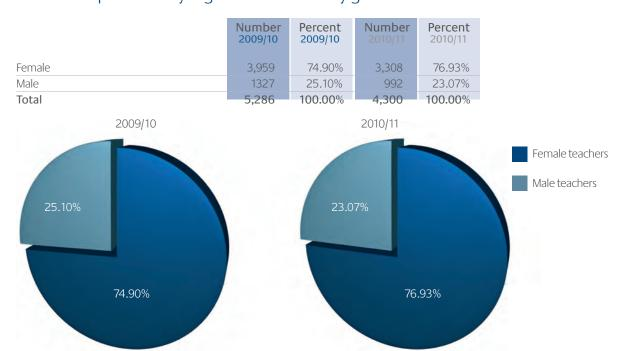


2009/10

2010/11

18 GTCScotland

Number of provisionally registered teachers by gender



Number of provisionally registered teachers by age range

	Number 2009/10	Percent 2009/10	Number 2010/11	Percent 2010/11
21 - 25	1,742	32.95%	1,708	39.72%
26-30	1,032	19.52%	872	20.28%
31 - 35	560	10.59%	441	10.26%
36-40	510	9.65%	359	8.35%
41 - 45	460	8.70%	326	7.58%
46 - 50	362	6.85%	255	5.93%
51 - 55	285	5.39%	148	3.44%
56-60	220	4.16%	120	2.79%
61 and over	115	2.18%	71	1.65%
Total	5,286	100.00%	4,300	100.00%

Total number of male provisionally registered teachers by sector and age range

Total number of female provisionally registered teachers by sector and age range

Total number of male and female provisionally registered teachers by sector and age range

Number of provisionally registered teachers by disability declaration

Provisionally registered teachers

Number of male provisionally registered teachers by sector and age range*

	Further	Primary	Secondary	Total	Further	Primary	Secondary	Total
	Education			2009/10	Education			2010/11
21 - 25	_	89	237	326	-	91	206	297
26-30	-	89	158	247	-	90	117	207
31 - 35	2	55	89	146	1	42	66	109
36-40	3	29	108	140	4	31	57	92
41 - 45	8	32	75	115	3	17	58	78
46 - 50	15	16	88	119	5	10	56	71
51 - 55	24	16	60	100	16	7	33	56
56-60	17	12	51	80	18	6	26	50
61 and over	13	3	36	52	8	2	22	32
Total	82	341	902	1,325	55	296	641	992

Number of female provisionally registered teachers by sector and age range*

	Further	Primary	Secondary	Total	Further	Primary	Secondary	Total
	Education			2009/10	Education			2010/11
21 - 25	1	966	449	1,416	1	914	496	1,411
26 - 30	2	484	299	785	1	396	268	665
31 - 35	3	228	183	414	3	189	140	332
36 - 40	8	194	167	369	5	162	99	266
41 - 45	16	174	153	343	4	155	88	247
46 - 50	18	121	103	242	12	93	78	183
51 - 55	19	80	85	184	12	40	39	91
56 - 60	10	58	71	139	7	29	34	70
61 and over	5	19	37	61	2	17	20	39
Total	82	2,324	1,547	3,953	47	1,995	1,262	3,304

20 GTC Scotland

Number of male and female provisionally registered teachers by sector and age range*

	Further	Primary	Secondary	Total	Further	Primary	Secondary	Total
	Education			2009/10	Education			2010/11
21 - 25	1	1,055	686	1,742	1	1,005	702	1,708
26-30	2	573	457	1032	1	486	385	872
31 - 35	5	283	272	560	4	231	206	441
36-40	11	223	275	509	9	193	156	358
41 - 45	24	206	228	458	7	172	146	325
46 - 50	33	137	191	361	17	103	134	254
51 - 55	43	96	145	284	28	47	72	147
56 - 60	27	70	122	219	25	35	60	120
61 and over	18	22	73	113	10	19	42	71
Total	164	2,665	2,449	5,278	102	2,291	1,903	4,296

Number of provisionally registered teachers by disability declaration*

	Female	Male	Total	Female	Male	Total
			2009/10			2010/11
No	2,658	755	3,413	2,562	681	3,243
Yes	47	23	70	47	24	71
Not Disclosed	1254	549	1803	699	287	986
Total	3,959	1,327	5,286	3,308	992	4,300

Provisionally registered teachers

Contents

Number of provisionally registered teachers by main subject name (Core subjects)*

	Total	Total
	2009/10	2010/11
ART & DESIGN	111	76
BIOLOGY	33	16
BIOLOGY WITH SCIENCE	153	137
BUSINESS EDUCATION	5	40
CHEMISTRY	38	16
CHEMISTRY WITH SCIENCE	83	78
CLASSICS	3	5
CLASSICS (Classical studies)	10	1
COMPUTING	68	41
DRAMA	52	45
ECONOMICS	34	10
ENGLISH	351	247
FRENCH	200	126
GAELIC	2	6
GEOGRAPHY	110	105
GERMAN	63	40
HISTORY	196	157
HOME ECONOMICS	68	44
ITALIAN	23	13
MANDARIN	10	8
MATHEMATICS	258	216
MEDIA STUDIES	3	1
MODERN STUDIES	144	107
MUSIC	115	108
PHYSICAL EDUCATION	248	199
PHYSICS	29	9
PHYSICS WITH SCIENCE	76	68
RELIGIOUS EDUCATION	119	86
SCIENCE	4	4
SPANISH	92	58
TECHNOLOGICAL EDUCATION	90	76
TESOL	57	49
Total	2,901	2,192

22 GTC Scotland

Number of provisionally registered teachers by ethnic origin

	Female	Male	Total	Female	Male	Total
			2009/10			2010/11
African	19	31	50	17	27	44
Any Mixed background	25	6	31	17	6	23
Any Other White background	291	99	390	269	74	343
Bangladeshi	3		3	2	1	3
Caribbean	1	1	2	3	1	4
Chinese	11	2	13	9		9
English	242	73	315	238	64	302
Indian	23	6	29	24	9	33
Irish	116	30	146	163	53	216
Not Disclosed	755	319	1,074	310	133	443
Other Asian background	6	5	11	7	2	9
Other Background	15	5	20	9	2	11
Other Black background	1	2	3	1		1
Other British	85	27	112	83	32	115
Pakistani	26	6	32	21	8	29
Scottish	2,327	710	3,037	2,124	575	2,699
Welsh	13	5	18	11	5	16
Total	3,959	1,327	5,286	3,308	992	4,300

^{*}The figures provided in these tables exclude those in the following categories: Teacher Education Institution (TEI); and Teacher Pre-school Non-school (TNS).

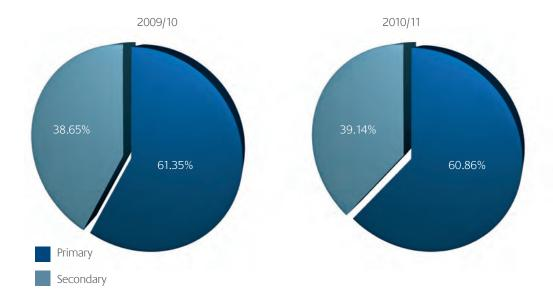
Contents Registered teachers Fully registered teachers Provisionally registered teachers teachers

Probationer teachers on the Teacher Induction Scheme

There are currently 2,821 probationer teachers in Scotland for term 2010/2011 compared with 3,004 probationer teachers for term 2009/2010

Number of probationer teachers by sector

	Number 2009/10	Percent 2009/10	Number 2010/11	Percent 2010/11
Primary	1,843	61.35%	1,717	60.86%
Secondary	1,161	38.65%	1,104	39.14%
Total	3,004	100.00%	2,821	100.00%



24 GTCScotland

Head teacher splits

Non local authority teachers

All core subjects

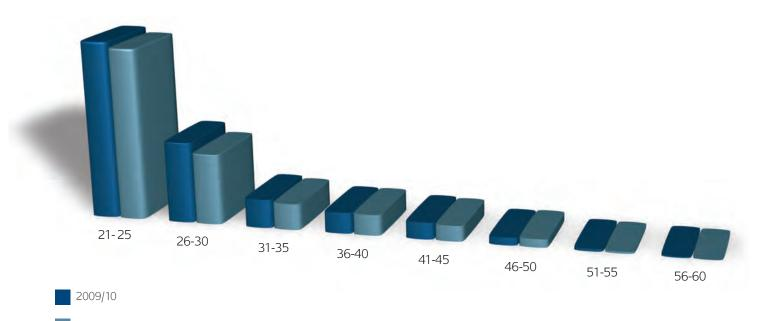
Investigating and Disciplinary Procedures

Probationer teachers by sector

Probationer teachers by age range

Number of probationer teachers by age range

	Number 2009/10	Percent 2009/10	Number 2010/11	Percent 2010/11
21-25	1,589	52.90%	1,538	54.52%
26-30	724	24.10%	633	22.44%
31 - 35	255	8.49%	233	8.26%
36-40	186	6.19%	185	6.56%
41 - 45	149	4.96%	138	4.89%
46-50	68	2.26%	73	2.59%
51 - 55	23	0.77%	17	0.60%
56-60	10	0.33%	4	0.14%
Total	3,004	100.00%	2,821	100.00%

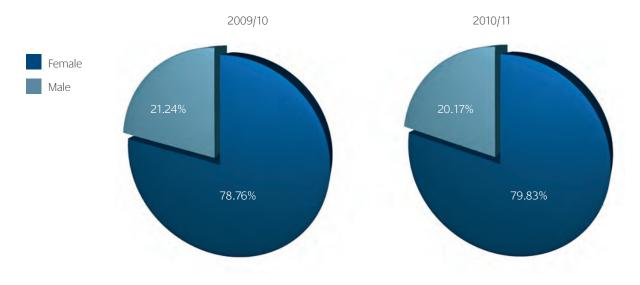


2010/11

Probationer teachers on the Teacher Induction Scheme

Number of probationer teachers by gender

	Number 2009/10	Percent 2009/10	Number 2010/11	Percent 2010/11
Female	2,366	78.76%	2,252	79.83%
Male	638	21.24%	569	20.17%
Total	3,004	100.00%	2,821	100.00%



Number of male probationer teachers by sector and age range

	Primary	Secondary	Total	Primary	Secondary	Total
			2009/10			2010/11
21 - 25	969	620	1,589	911	627	1,538
26-30	444	280	724	370	263	633
31 - 35	167	88	255	148	85	233
36 - 40	114	72	186	130	55	185
41 - 45	93	56	149	99	39	138
46 - 50	44	24	68	46	27	73
51 - 55	10	13	23	12	5	17
56-60	2	8	10	1	3	4
Total	1,843	1,161	3,004	1,717	1,104	2,821

26 GTC Scotland

Head teacher splits

Non local authority teachers

All core subjects

Investigating and Disciplinary Procedures

Number of probationer teachers by gender

Total number of male probationer teachers by sector and age range

Total number of female probationer teachers by sector and age range

Total number of male and female probationer teachers by sector and age range

Number of female probationer teachers by sector and age range

	Primary	Secondary	Total	Primary	Secondary	
			2009/10			2010/11
21 - 25	894	400	1,294	836	443	1,279
26-30	377	180	557	305	173	478
31 - 35	132	54	186	119	53	172
36-40	94	38	132	106	34	140
41 - 45	81	42	123	93	23	116
46-50	39	13	52	41	12	53
51 - 55	8	7	15	11	2	13
56-60	2	5	7	1	-	1
Total	1,627	739	2,366	1,512	740	2,252

Number of male and female probationer teachers by sector and age range

	Primary	Secondary	Total	Primary	Secondary	Total
			2009/10			2010/11
21 - 25	75	220	295	75	184	259
26-30	67	100	167	65	90	155
31 - 35	35	34	69	29	32	61
36-40	20	34	54	24	21	45
41 - 45	12	14	26	6	16	22
46-50	5	11	16	5	15	20
51 - 55	2	6	8	1	3	4
56-60	-	3	3	-	3	3
Total	216	422	638	205	364	569

Probationer teachers on the Teacher Induction Scheme

Number of probationer teachers by main subject name (Core subjects)

	Total	Total
	2009/10	2010/11
PRIMARY	1,843	1,717
ART & DESIGN	48	43
BIOLOGY WITH SCIENCE	81	80
BUSINESS EDUCATION	32	25
CHEMISTRY WITH SCIENCE	52	42
CLASSICS (Classical studies)	6	3
COMPUTING	28	21
DRAMA	22	25
ENGLISH	157	138
FRENCH	71	62
GAELIC	0	6
GEOGRAPHY	48	68
GERMAN	17	14
HISTORY	83	78
HOME ECONOMICS	40	26
ITALIAN	4	1
MANDARIN	6	4
MATHEMATICS	126	131
MEDIA STUDIES	1	1
MODERN STUDIES	71	75
MUSIC	55	59
PHYSICAL EDUCATION	149	145
PHYSICS WITH SCIENCE	48	41
RELIGIOUS EDUCATION	58	52
SPANISH	37	24
TECHNOLOGICAL EDUCATION	62	62
Total	3,145	2,943

28 GTC Scotland

Head teacher splits

Non local authority teachers

All core subjects

Investigating and Disciplinary Procedures

Total number of probationer secondary teachers by main subject name

Number of probationer teachers by ethnic origin

Number of probationer teachers by disability declaration

Number of probationer teachers by ethnic origin

	Female	Male	Total	Female	Male	Total
			2009/10			2010/11
African	_	-	-	1	3	4
Any Mixed background	14	1	15	6	4	10
Any Other White background	37	9	46	47	15	62
Bangladeshi	2	0	2	1	1	2
Chinese	5	0	5	4	0	4
English	144	34	178	140	35	175
Indian	4	0	4	9	1	10
Irish	81	17	98	125	35	160
Not Disclosed	56	17	73	37	8	45
Other Asian background	1	1	2	4	-	4
Other Background	4	5	9	3	1	4
Other British	64	14	78	59	22	81
Pakistani	13	1	14	11	3	14
Scottish	1,934	537	2,471	1,799	441	2,240
Welsh	7	2	9	6	-	6
Total	2,366	638	3,004	2,252	569	2,821

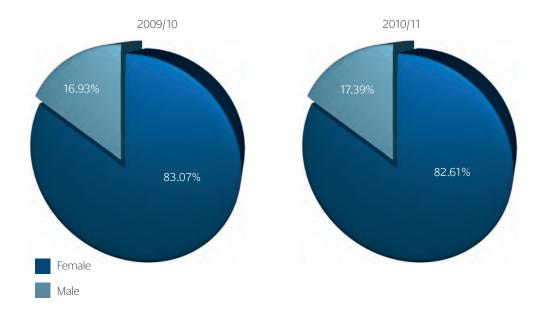
Number of probationer teachers by disability declaration

	Female	Male	Total Female		Male	Total
			2009/10			2010/11
No	2,315	621	2,936	2,210	553	2,763
Yes	38	15	53	37	16	53
Not Disclosed	13	2	15	5	-	5
Total	2,366	638	3,004	2,252	569	2,821

There are currently 1,225 chartered teachers in Scotland for term 2010/2011 compared with 1,010 chartered teachers for term 2009/2010

Number of chartered teachers by gender

	Number 2009/10	Percent 2009/10	Number 2010/11	Percent 2010/11
Female	839	83.07%	1,012	82.61%
Male	171	16.93%	213	17.39%
Total	1,010	100.00%	1,225	100.00%



Number of chartered teachers by voting category

	Number 2009/10	Percent 2009/10	Number 2010/11	Percent 2010/11
Further education	3	0.30%	3	0.24%
Primary	473	46.83%	567	46.29%
Primary/Nursery head teacher	2	0.20%	3	0.24%
Secondary	526	52.08%	646	52.73%
Teacher education institution	5	0.50%	5	0.41%
Teacher pre-school non-school	1	0.10%	1	0.08%
Total	1,010	100.00%	1,225	100.00%

30 GTC Scotland

Head teacher splits

Non local authority teachers

All core subjects

Investigating and Disciplinary Procedures

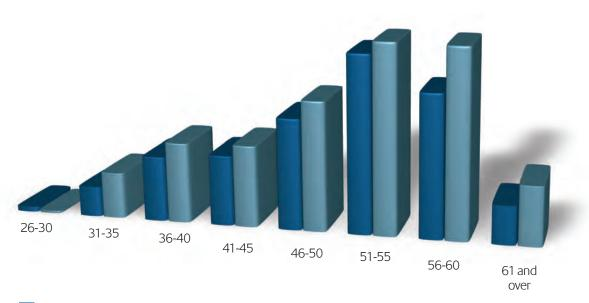
Chartered teachers by gender

Chartered teachers by voting category

Chartered teachers by age range

Number of chartered teachers by age range

	Number 2009/10	Percent 2009/10	Number 2010/11	Percent 2010/11
26-30	8	0.79%	4	0.33%
31 - 35	48	4.75%	73	5.96%
36-40	103	10.20%	127	10.37%
41 - 45	111	10.99%	129	10.53%
46-50	175	17.33%	204	16.65%
51 - 55	279	27.62%	298	24.33%
56-60	225	22.28%	296	24.16%
61 and over	61	6.04%	94	7.67%
Total	1,010	100.00%	1,225	100.00%



2009/10

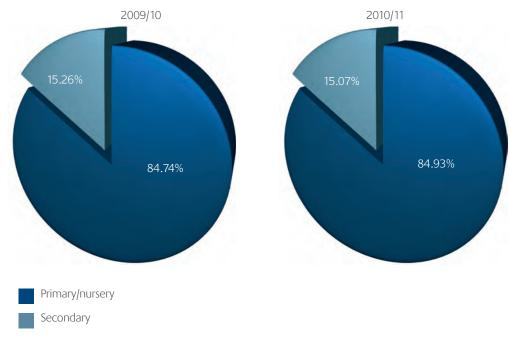
2010/11

Head teacher splits

There are currently 2,914 head teachers in Scotland for term 2010/2011 compared with 3,133 head teachers for term 2009/2010

Number of head teachers by sector

	Number 2009/10	Percent 2009/10	Number 2010/11	Percent 2010/11
Primary/nursery	2,655	84.74%	2,475	84.93%
Secondary	478	15.26%	439	15.07%
Total	3,133	100.00%	2,914	100.00%



32 GTCScotland

Head teachers by sector Head teachers by sector and gender Head teachers by sector

and age range

Number of head teachers by voting category and gender

	Female	Male	Total 2009/10	Female	Male	Total 2010/11
Primary/						
nursery	2,242	413	2,655	2,101	374	2,475
Secondary	138	340	478	125	314	439
Total	2,380	753	3,133	2,226	688	2,914

Number of head teachers by voting category and age range*

	Primary	Secondary	Total	Primary	Secondary	Total
			2009/10			2010/11
26-30	3	_	3	2	-	2
31 - 35	40	2	42	24	1	25
36-40	144	10	154	121	4	125
41 - 45	255	17	272	225	18	243
46-50	315	61	376	298	49	347
51 - 55	772	138	910	675	122	797
56-60	870	195	1,065	843	178	1,021
61 and over	256	55	311	287	67	354
Total	2,655	478	3,133	2,475	439	2,914

Non local authority teachers

There are currently
2,982 non local
authority teachers
in Scotland for term
2010/2011 compared
with 3,165 non local
authority teachers
for term 2009/2010

Number of non local authority teachers by voting category

	Number 2008/09	Percent 2008/09	Number 2009/10	Percent 2009/10
Further education	34	1.07%	33	1.11%
Primary	877	27.71%	829	27.80%
Primary/Nursery head teacher	12	0.38%	10	0.34%
Secondary	2,159	68.21%	2,035	68.24%
Secondary head teacher	25	0.79%	20	0.67%
Teacher education institution	56	1.77%	53	1.78%
Teacher pre-school non-school	2	0.06%	2	0.07%
Total	3,165	100.00%	2,982	100.00%

Number of non local authority teachers by age range

	Number 2009/10	Percent 2009/10	Number 2010/11	Percent 2010/11
21 - 25	50	1.58%	-	-
26-30	365	11.53%	2	0.07%
31 - 35	381	12.04%	25	0.86%
36-40	423	13.36%	125	4.29%
41 - 45	369	11.66%	243	8.34%
46 - 50	403	12.73%	347	11.91%
51 - 55	492	15.55%	797	27.35%
56-60	470	14.85%	1,021	35.04%
61 and over	212	6.70%	354	12.15%
Total	3,165	100.00%	2,982	100.00%

34 GTC Scotland

Number of non local authority teachers by voting category

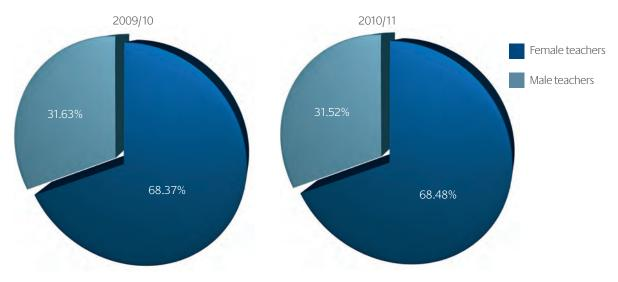
Number of non local authority teachers by age range

Number of non local authority teachers by gender

Number of non local authority teachers by sector and age range

Number of non local authority teachers by gender

	Number 2009/10	Percent 2009/10	Number 2010/11	Percent 2010/11
Female	2,164	68.37%	2,042	68.48%
Male	1001	31.63%	940	31.52%
Total	3,165	100.00%	2,982	100.00%



Number of non local authority teachers by sector and age range

	Further	Primary	Secondary	Total	Further	Primary	Secondary	
	Education			2009/10	Education			2010/11
21 - 25	-	16	34	50	-	9	24	33
26-30	1	133	231	365	-	106	180	286
31 - 35	1	117	263	381	2	121	253	376
36-40	7	113	299	419	7	112	271	390
41 - 45	3	89	272	364	2	85	270	357
46-50	9	105	278	392	8	109	266	383
51 - 55	7	127	332	466	8	112	312	432
56-60	4	119	314	437	4	118	311	433
61 and over	2	58	136	196	2	57	148	207
Total	34	877	2,159	3,070	33	829	2,035	2,897

All core subjects

Core subjects

	Female	Male	Total	Female	Male	Total
	2009/10	2009/10	2009/10	2010/11		2010/11
ART & DESIGN	896	252	1,148	938	260	1,198
BIOLOGY	1,364	816	2,180	1,319	761	2,080
BIOLOGY WITH SCIENCE	608	204	812	673	225	898
BUSINESS EDUCATION	400	141	541	419	148	567
CHEMISTRY	1,065	1,106	2171	1,024	999	2,023
CHEMISTRY WITH SCIENCE	389	210	599	424	223	647
CLASSICS	46	42	88	44	43	87
CLASSICS (Classical studies)	8	14	22	14	15	29
COMPUTING	885	1,003	1888	883	985	1,868
DRAMA	389	107	496	407	110	517
ECONOMICS	960	447	1407	922	417	1,339
ENGLISH	4242	1,581	5823	4,201	1,559	5,760
FRENCH	2583	527	3110	2,533	503	3,036
GAELIC	87	43	130	84	42	126
GEOGRAPHY	1,226	892	2118	1,203	854	2,057
GERMAN	1,262	277	1539	1,198	260	1,458
HISTORY	1,958	1,410	3368	1,937	1,382	3,319
HOME ECONOMICS	1,797	21	1818	1,737	24	1,761
ITALIAN	206	36	242	205	36	241
MANDARIN	6	2	8	12	3	15
MATHEMATICS	2,719	2,899	5,618	2,736	2,799	5,535
MEDIA STUDIES	63	52	115	62	51	113
MODERN STUDIES	1,219	1,108	2,327	1,228	1,090	2,318
MUSIC	1,260	492	1,752	1,268	498	1,766
PHYSICAL EDUCATION	2,116	1,499	3,615	2,143	1,512	3,655
PHYSICS	387	1,174	1,561	373	1,070	1,443
PHYSICS WITH SCIENCE	149	334	483	166	364	530
RELIGIOUS EDUCATION	745	576	1321	756	575	1,331
SCIENCE	30	10	40	30	9	39
SPANISH	621	159	780	661	155	816
TECHNOLOGICAL EDUCATION	265	875	1,140	288	902	1,190
TESOL	108	27	135	105	25	130
Total	30,059	18,336	48,395	29,993	17,899	47,892

36 GTCScotland

Number of cases

Cases resolved

DSC cases involving registered teachers

Applications for registration

Applications for restoration

Investigating and Disciplinary Procedures (Statistics as at 31 March 2011)

Number of cases

	Total *	Total*
	2009/10	2010/11
Cases carried forward from previous year	159	232
Cases not confirmed	0	(151)
Cases from previous year to be processed	159	81
New cases reported	265	187
Notification of Registered Teacher included	[1]	[3]
on the Disqualified from Working with		
Children List (DWCL) under the Protection		
of Children (Scotland) Act 2003		
Application for restoration to the register	0	1
Total	424	269

DSC cases involving:

• Registered Teachers

	Total	Total
	2009/10	2010/11
Removal from the Register	17	17
 Conviction 	[8]	[4]
Conduct	[8]	[10]
Competence	[1]	[3]
Reprimand Issued	1	3
Conditional Registration Order	1	0
No Order	1	0
Total	20	20

Cases resolved

	Total	Total
	2009/10	2010/11
Administratively or by ISC Convener	146	111
By Investigating Sub-Committee (ISC)	22	22
[Cases referred by ISC to DSC]	[23]	[28]
By Disciplinary Sub-Committee (DSC)	23	25
Removal from the Register following	1	3
inclusion of teacher on the DWCL		
Total	192	161

• Applications for Registration

	Total	Total
	2009/10	2010/11
Accepted	0	0
Refused	1	2
Withdrawn	1	3
Total	2	5

Cases carried forward to next year

Total	Total
2009/10	2010/11
232	108

• Applications for Restoration

	Total	Total
	2009/10	2010/11
Accepted	0	0
Refused	0	0
Withdrawn	1	0
Total	1	0

GTC Scotland

Clerwood House, 96 Clermiston Road, Edinburgh EH12 6UT Tel: 0131 314 6000 Fax: 0131 314 6001 E-mail: gtcs@gtcs.org.uk

Direct weblinks

Main site: www.gtcs.org.uk

Probation department: www.gtcs.org.uk/probation

Probation site for teachers: www.probationerteacherscotland.org.uk

Registration department:

www.gtcs.org.uk/registration

Chartered teachers:

www.gtcs.org.uk/chartered-teacher

Professional recognition:

www.gtcs.org.uk/ professional-recognition

Professional conduct:

www.gtcs.org.uk/teacher-regulation

Research:

www.gtcs.org.uk/research



Code: GTCS.L1.07.11