THE GENERAL DRIVING FORWARD PROFESSIONAL STANDARDS FOR TEACHERS **TEACHING COUNCIL** FOR SCOTLAND 9 SCOTLAN SCOTLAND Statistical digest
Autumn 2009



About this document

This document contains information regarding the teaching profession in Scotland. The information that GTC Scotland is able to hold on its register is set out in the Teachers' Registration (Scotland) Rules 2004.

About GTCS

The General Teaching Council for Scotland is the independent professional body which maintains and enhances teaching standards and promotes and regulates the teaching profession in Scotland. We strive to be a world leader in professional education issues. The General Teaching Council for Scotland aims to promote equality and diversity in all its activities.

Disclaimer

The information contained in this report was correct at the time of printing. GTC Scotland cannot be held responsible for any issues arising from any errors or subsequent changes in requirements.

Copyright

© GTC Scotland 2009. All rights reserved. On no account may any part of this publication be reproduced in any form without the written permission of the copyright holder.

Background

GTC Scotland was set up under the Teaching Council (Scotland) Act 1965. It was the first such body for teachers in the United Kingdom and, indeed, one of the first teaching councils in the world. One of the fundamental principles underlying the work of the Council is that of professional self-government.

The principal aims of the Council are:

- To contribute to improving the quality of teaching and learning;
- To maintain and enhance professional standards in schools and colleges in collaboration with partners including teachers, employing authorities, teacher education institutions, parents and the Scottish Executive Department;
- To be recognised as a voice and advocate for the teaching profession;
- To contribute to the development of a world class educational system in Scotland.

Introduction to this Digest

This is the sixth Statistical Digest produced by GTC Scotland from its register of qualified teachers. The GTCS Scotland Register holds detailed information regarding the teaching profession in Scotland. The information that the Council is able to hold on its register is set out in the Teachers' Registration (Scotland) Rules.

In this digest, the numbers of registered teachers (and two specific sub-categories) are split by voting category, age, gender and sector. In addition, the numbers of Probationer teachers currently participating in the Teacher Induction Scheme are split by sector, age and gender.

Criteria and terms used

The data contained in the Digest is based on the following general criteria:

- Registered Teachers refers to qualified teachers currently employed in Local Authority schools where registration is a requirement. Other qualified teachers employed in Independent schools, higher education and in further education are encouraged to register.
- Fully Registered Teachers refers to those teachers who are fully registered with the Council, while Head Teacher refers to a teacher currently employed in a Head Teacher's post
- Provisionally Registered Teachers refers to probationer teachers who have completed an approved initial teaching qualification.
 Some teachers will have been given provisional registration through an Exceptional Admissions route.
- Probationer Teachers refers to those teachers registered on the 2009/10 Teacher Induction Scheme, compared to those registered on 2008/09 scheme aiming to meet the requirements of the Standard for Full Registration, and form a subset of provisionally registered teachers.
 Probationer teachers are employed in Primary and Secondary schools only.
- The census date for the data taken from the Register is 30 September 2009.
- Comparison date (where applicable) is taken from the Register of 30 September 2008.
- Data is continuously being updated on the Register. The data recorded is a real-time snapshot and can increase or decrease with time.

The management and publication of all information from the GTCS Register of qualified teachers is in keeping with Data Protection legislation and safeguards against the publication of data about individuals.

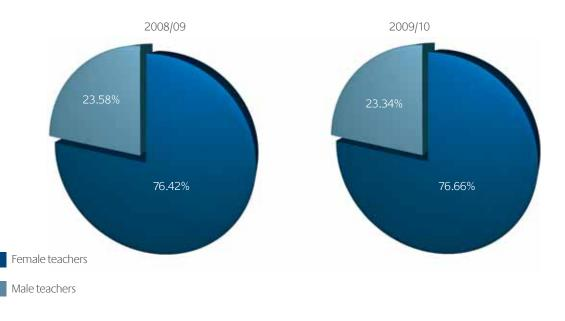
There are currently 82,178 registered teachers in Scotland for term 2009/2010 compared with 82,966 registered teachers for term 2008/2009

Number of registered teachers by voting category

	Number Sept 08/09	Percent Sept 08/09	Number Sept 09/10	Percent Sept 09/10
Further education	856	1.03%	799	0.97%
Primary	38,371	46.25%	37,804	46.00%
Primary/Nursery head teacher	2,075	2.50%	2,577	3.14%
Secondary	40,978	49.39%	40,165	48.88%
Secondary head teacher	347	0.42%	476	0.58%
Teacher education institution	297	0.36%	316	0.38%
Teacher pre-school non-school	42	0.05%	41	0.05%
Total	82,966	100.00%	82,178	100.00%

Number of registered teachers by gender

	Number Sept 08/09	Percent Sept 08/09	Number Sept 09/10	Percent Sept 09/10
Female	63,401	76.42%	62,996	76.66%
Male	19,565	23.58%	19,182	23.34%
Total	82,966	100.00%	82,178	100.00%



O4 GTCScotland

Fully registered teachers

Provisionally registered teachers

Probationer teachers on Teacher Induction Scheme

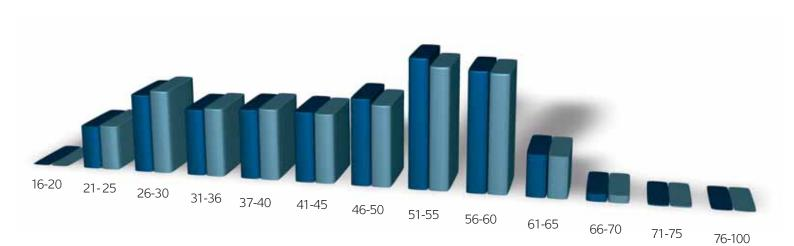
Registered teachers by voting category

Registered teachers by gender

Registered teachers by age range

Number of registered teachers by age range

	Number Sept 08/09	Percent Sept 08/09	Number Sept 09/10	Percent Sept 09/10
16-20	3	0.00%	3	0.00%
21 - 25	5,072	6.11%	5,241	6.38%
26-30	9,168	11.05%	9,734	11.85%
31 - 35	7,785	9.38%	7,996	9.73%
36-40	8,128	9.80%	8,286	10.08%
41 - 45	8,174	9.85%	8,074	9.83%
46-50	10,051	12.11%	9,416	11.46%
51 - 55	14,915	17.98%	14,028	17.07%
56-60	13,783	16.61%	13,599	16.55%
61 - 65	4,856	5.85%	4,784	5.82%
66 - 70	861	1.04%	844	1.03%
71 - 75	142	0.17%	142	0.17%
76 - 100	28	0.03%	31	0.04%
Total	82,966	100.00%	82,178	100.00%



2008/09

2009/10

Number of male registered teachers by sector and age range*

	Further	Primary	Secondary	Total	Further	Primary	Secondary	Total
	Education			Sept 08/09	Education			Sept 09/10
21 - 25	-	182	687	869	-	204	683	887
26 - 30	3	411	1,400	1,814	1	454	1,459	1,914
31 - 35	11	354	1,320	1,685	12	385	1,314	1,711
36 - 40	16	345	1,510	1,871	14	348	1,496	1,858
41 - 45	24	301	1,503	1,828	26	296	1,463	1,785
46 - 50	60	237	2,082	2,379	43	236	1,933	2,212
51 - 55	109	376	2,730	3,215	103	317	2,519	2,939
56 - 60	101	328	3,014	3,443	92	334	2,841	3,267
61 - 65	55	140	1,190	1,385	58	133	1,231	1,422
66 - 70	9	23	219	251	6	25	226	257
71 - 75	2	4	37	43	3	6	41	50
76 - 100	-	2	7	9	-	1	9	10
Total	390	2,703	15,699	18,792	358	2,739	15,215	18,312

Number of female registered teachers by sector and age range*

	Further	Primary	Secondary	Total	Further	Primary	Secondary	Total
	Education			Sept 08/09	Education			Sept 09/10
16-20	-	2	1	3	_	1	2	3
21 - 25	-	2,672	1,531	4,203	1	2,876	1,477	4,354
26 - 30	7	4,317	3,029	7,353	7	4,688	3,121	7,816
31 - 35	14	3,446	2,628	6,088	15	3,499	2,725	6,239
36-40	33	3,613	2,548	6,194	30	3,616	2,605	6,251
41 - 45	51	3,571	2,559	6,181	42	3,454	2,495	5,991
46 - 50	84	3,776	3,493	7,353	83	3,531	3,153	6,767
51 - 55	133	6,069	4,573	10,775	119	5,518	4,426	10,063
56 - 60	98	5,625	3,661	9,384	101	5,435	3,691	9,227
61 - 65	43	2,072	1,055	3,170	38	1,967	1,060	3,065
66 - 70	2	408	182	592	5	396	167	568
71 - 75	1	81	16	98	_	67	24	91
76 - 100	_	16	3	19	-	17	4	21
Total	466	35,668	25,279	61,413	441	35,065	24,950	60,456

Fully registered teachers

Provisionally registered teachers

Probationer teachers on Teacher Induction Scheme

Total number of male registered teachers by sector and age range

Total number of female registered teachers by sector and age range

Total number of male and female registered teachers by sector and age range

Number of registered teachers by disability declaration

Number of male and female registered teachers by sector and age range*

	Further	Primary	Secondary	Total	Further	Primary	Secondary	Total
	Education			Sept 08/09	Education			Sept 09/10
16 - 20	-	2	1	3	-	1	2	3
21 - 25	-	2,854	2,218	5,072	1	3,080	2,160	5,241
26-30	10	4,728	4,429	9,167	8	5,142	4,580	9,730
31 - 35	25	3,800	3,948	7,773	27	3,884	4,039	7,950
36-40	49	3,958	4,058	8,065	44	3,964	4,101	8,109
41 - 45	75	3,872	4,062	8,009	68	3,750	3,958	7,776
46 - 50	144	4,013	5,575	9,732	126	3,767	5,086	8,979
51 - 55	242	6,445	7,303	13,990	222	5,835	6,945	13,002
56-60	199	5,953	6,675	12,827	193	5,769	6,532	12,494
61 - 65	98	2,212	2,245	4,555	96	2,100	2,291	4,487
66 - 70	11	431	401	843	11	421	393	825
71 - 75	3	85	53	141	3	73	65	141
76 - 100	-	18	10	28	-	18	13	31
Total	856	38,371	40,978	80,205	799	37,804	40,165	78,768

Number of registered teachers by disability declaration*

	Female	Male	Total	Female	Male	Total
			Sept 08/09			Sept 09/10
No	11,890	3,419	15,309	14,008	3,971	17,979
Yes	144	65	209	171	75	246
Not Disclosed	51,367	16,081	67,448	48,817	15,136	63,953
Total	63,401	19,565	82,966	62,996	19,182	82,178

Number of registered teachers by main subject name (Core subjects)*

(30.000)		
	Total	Total
	Sept 08/09	Sept 09/10
Art & Design	1,067	1,177
Biology with Science	731	854
Business Education	453	516
Chemistry with Science	482	568
Classics (Classical Studies)	11	13
Computing	771	812
Drama	373	400
English	5,503	5,654
French	2,583	2,597
Geography	1,808	1811
German	309	325
History	2,285	2,306
Home Economics	1,869	1,850
Italian	21	24
Mandarin	10	18
Mathematics	5,242	5,335
Media Studies	7	6
Modern Studies	724	752
Music	1,764	1,812
Physical Education	3,530	3,653
Physics with Science	437	486
Religious Education	822	898
Spanish	179	195
Technological Education	1,090	1,201
Total	32,071	33,263

O8 GTCScotland

Fully registered teachers

Provisionally registered teachers

Probationer teachers on Teacher Induction Scheme

Number of registered teachers by main subject name (voting category secondary & further education)

Number of registered teachers by ethnic origin

Number of registered teachers by ethnic origin

	Female	Male	Total	Female	Male	Total
			Sept 08/09			Sept 09/10
African	33	54	87	36	51	87
Any Mixed background	42	25	67	46	27	73
Any Other White background	3,381	942	4,323	3,379	948	4,327
Bangladeshi	1	1	2	1	2	3
Caribbean	6	3	9	6	4	10
Chinese	17	5	22	22	5	27
English	960	349	1,309	1,134	423	1,557
Indian	35	12	47	39	17	56
Irish	247	84	331	289	98	387
Not Disclosed	45,403	14,043	59,446	43,110	13,203	56,313
Other Asian background	12	4	16	12	5	17
Other Background	45	21	66	44	20	64
Other Black background	6	3	9	6	3	9
Other British	165	62	227	214	71	285
Pakistani	53	19	72	57	23	80
Scottish	8,316	2,312	10,628	10,206	2,819	13,025
Welsh	45	17	62	54	21	75
Total	58,767	17,956	76,723	58,655	17,740	76,395

^{*}The figures provided in these tables exclude those in the following categories: Teacher Education Institution (TEI); and Teacher Pre-school Non-school (TNS).

Fully registered teachers

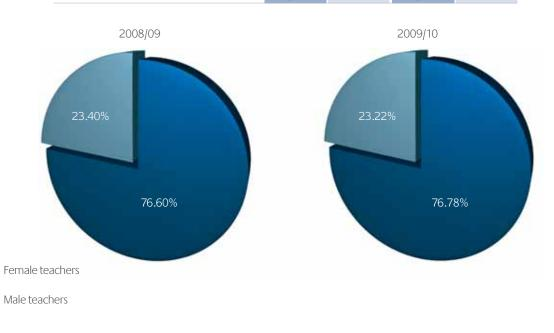
There are currently
76,396 fully registered
teachers in Scotland
for term 2009/2010
compared with
76,724 fully registered
teachers for term
2008/2009

Number of fully registered teachers by voting category

	Number Sept 08/09	Percent Sept 08/09	Number Sept 09/10	Percent Sept 09/10
Further education	637	0.83%	622	0.81%
Primary	35,489	46.26%	34,986	45.80%
Primary/Nursery head teacher	2,072	2.70%	2,577	3.37%
Secondary	37,849	49.33%	37,386	48.94%
Secondary head teacher	346	0.45%	476	0.62%
Teacher education institution	291	0.38%	311	0.41%
Teacher pre-school non-school	40	0.05%	38	0.05%
Total	76,724	100.00%	76,396	100.00%

Number of fully registered teachers by gender

	Number Sept 08/09	Percent Sept 08/09	Number Sept 09/10	Percent Sept 09/10
Female	58,768	76.60%	58,656	76.78%
Male	17,956	23.40%	17,740	23.22%
Total	76,724	100.00%	76,396	100.00%



Fully registered teachers Provisionally registered teachers

Probationer teachers on Teacher Induction Scheme

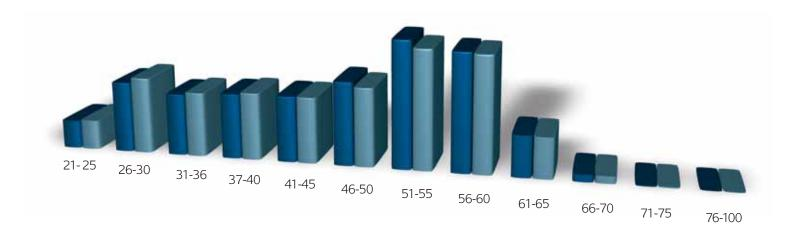
Fully registered teachers by voting category

Fully registered teachers by gender

Fully registered teachers by age range

Number of fully registered teachers by age range

	Number Sept 08/09	Percent Sept 08/09	Number Sept 09/10	Percent Sept 09/10
21 - 25	3,219	4.20%	3,366	4.41%
26-30	8,094	10.55%	8,724	11.42%
31 - 35	7,066	9.21%	7,362	9.64%
36-40	7,452	9.71%	7,688	10.06%
41 - 45	7,551	9.84%	7,554	9.89%
46 - 50	9,544	12.44%	9,012	11.80%
51 - 55	14,539	18.95%	13,669	17.89%
56-60	13,527	17.63%	13,355	17.48%
61 - 65	4,722	6.15%	4,672	6.12%
66 - 70	844	1.10%	827	1.08%
71 - 75	138	0.18%	137	0.18%
76 - 100	28	0.04%	30	0.04%
Total	76,724	100.00%	76,396	100.00%



2008/09

2009/10

Fully registered teachers

Number of male fully registered teachers by sector and age range*

	Further	Primary	Secondary	Total	Further	Primary	Secondary	Total
	Education			Sept 08/09	Education			Sept 09/10
21 - 25	-	97	420	517	_	110	424	534
26 - 30	1	322	1,222	1,545	-	364	1,311	1,675
31 - 35	7	303	1,181	1,491	10	331	1,213	1,554
36 - 40	9	310	1,354	1,673	10	319	1,357	1,686
41 - 45	16	273	1,379	1,668	17	265	1,383	1,665
46 - 50	36	216	1,969	2,221	30	219	1,825	2,074
51 - 55	81	356	2,656	3,093	79	298	2,451	2,828
56 - 60	84	313	2,954	3,351	76	322	2,778	3,176
61 - 65	46	133	1,154	1,333	49	130	1,193	1,372
66 - 70	6	23	215	244	5	25	220	250
71 - 75	1	4	37	42	1	6	41	48
76 - 100	-	2	7	9	-	1	9	10
Total	287	2,352	14,548	17,187	277	2,390	14,205	16,872

Number of female fully registered teachers by sector and age range*

	Further	Primary	Secondary	Total	Further	Primary	Secondary	Total
	Education			Sept 08/09	Education			Sept 09/10
21 - 25		1,738	964	2,702		1,840	992	2,832
26 - 30	3	3,844	2,701	6,548	5	4,227	2,813	7,045
31 - 35	8	3,182	2,374	5,564	10	3,251	2,501	5,762
36 - 40	22	3,360	2,334	5,716	21	3,412	2,393	5,826
41 - 45	30	3,335	2,354	5,719	25	3,254	2,314	5,593
46 - 50	62	3,623	3,321	7,006	64	3,406	3,032	6,502
51 - 55	102	5,958	4,463	10,523	95	5,414	4,307	9,816
56 - 60	85	5,557	3,581	9,223	88	5,373	3,615	9,076
61 - 65	35	2,041	1,015	3,091	32	1,944	1,028	3,004
66 - 70	2	403	177	582	5	392	161	558
71 - 75	1	80	14	95		67	21	88
76 - 100		16	3	19		16	4	20
Total	350	33,137	23,301	56,788	345	32,596	23,181	56,122

Introduction

Registered teachers

Fully registered teachers

Provisionally registered teachers

Probationer teachers on Teacher Induction Scheme

Total number of male fully registered teachers by sector and age range

Total number of female fully registered teachers by sector and age range

Total number of male and female fully registered teachers by sector and age range

Number of fully registered teachers by disability declaration

Number of male and female fully registered teachers by sector and age range*

	Further	Primary	Secondary	Total	Further	Primary	Secondary	Total
	Education			Sept 08/09	Education			Sept 09/10
21 - 25	_	1,835	1,384	3,219	-	1,950	1,416	3,366
26-30	4	4,166	3,923	8,093	5	4,591	4,124	8,720
31 - 35	15	3,485	3,555	7,055	20	3,582	3,714	7,316
36-40	31	3,670	3,688	7,389	31	3,731	3,750	7,512
41 - 45	46	3,608	3,733	7,387	42	3,519	3,697	7,258
46 - 50	98	3,839	5,290	9,227	94	3,625	4,857	8,576
51 - 55	183	6,314	7119	13,616	174	5,712	6,758	12,644
56-60	169	5,870	6,535	12,574	164	5,695	6,393	12,252
61 - 65	81	2,174	2,169	4,424	81	2,074	2,221	4,376
66 - 70	8	426	392	826	10	417	381	808
71 - 75	2	84	51	137	1	73	62	136
76 - 100	-	18	10	28	-	17	13	30
Total	637	35,489	37,849	73,975	622	34,986	37,386	72,994

Number of fully registered teachers by disability declaration*

	Female	Male	Total	Female	Male	Total
			Sept 08/09			Sept 09/10
No	9,159	2,629	11,788	11,337	3,219	14,556
Yes	109	45	154	128	55	183
Not Disclosed	49,500	15,282	64,782	47,191	14,466	61,657
Total	58,768	17,956	76,724	58,656	17,740	76,396

Fully registered teachers

Number of fully registered teachers by main subject name (Core subjects)*

	Total	Total
	Sept 08/09	Sept 09/10
Art & Design	951	1060
Biology with Science	583	713
Business Education	391	453
Chemistry with Science	409	494
Classics (Classical Studies)	9	10
Computing	700	755
Drama	304	347
English	5,095	5,288
French	2,366	2,412
Geography	1,680	1,698
German	273	290
History	2,114	2,138
Home Economics	1,801	1,778
Italian	15	17
Mandarin	1	8
Mathematics	4,901	5,051
Media Studies	5	4
Modern Studies	640	668
Music	1,648	1,685
Physical Education	3,266	3,383
Physics with Science	373	418
Religious Education	721	791
Spanish	141	155
Technological Education	990	1,105
Total	29,377	30,721

Number of head teachers by voting category and gender

	Female	Male	Total Sept 08/09	Female	Male	Total Sept 09/10
Primary/Nursery head teacher	1,705	370	2,075	2,175	402	2,577
Secondary head teacher	79	268	347	137	339	476
Total	1,784	638	2,422	2,312	741	3,053

Fully registered teachers

Provisionally registered teachers

Probationer teachers on Teacher Induction Scheme

Number of fully registered teachers by main subject name (voting category: secondary & further education)

Number of fully registered teachers by ethnic origin

Total number of Head teachers by voting category and gender

Total number of Head teachers by voting category and age range

Number of fully registered teachers by ethnic origin

	Female	Male	Total	Female	Male	Total
			Sept 08/09			Sept 09/10
African	33	54	87	36	51	87
Any Mixed background	42	25	67	46	27	73
Any Other White background	3,381	942	4,323	3,379	948	4,327
Bangladeshi	1	1	2	1	2	3
Caribbean	6	3	9	6	4	10
Chinese	17	5	22	22	5	27
English	960	349	1,309	1,134	423	1,557
Indian	35	12	47	39	17	56
Irish	247	84	331	289	98	387
Not Disclosed	45,403	14,043	59,446	43,110	13,203	56,313
Other Asian background	12	4	16	12	5	17
Other Background	45	21	66	44	20	64
Other Black background	6	3	9	6	3	9
Other British	165	62	227	214	71	285
Pakistani	53	19	72	57	23	80
Scottish	8,316	2,312	10,628	10,206	2,819	13,025
Welsh	45	17	62	54	21	75
Total	58,767	17,956	76,723	58,655	17,740	76,395

Number of head teachers by voting category and age range

	Primary/ Nursery	Secondary	Total Sept 08/09	Primary/ Nursery	Secondary	Total Sept 09/10
26-30	1	-	1	4	_	4
31 - 35	10	1	11	42	2	44
36 - 40	49	1	50	149	12	161
41 - 45	146	7	153	257	19	276
46 - 50	264	19	283	326	66	392
51 - 55	708	123	831	792	144	936
56 - 60	692	153	845	798	190	988
61 - 65	195	43	238	199	42	241
66 - 70	10		10	10	1	11
Total	2,075	347	2,422	2,577	476	3,053

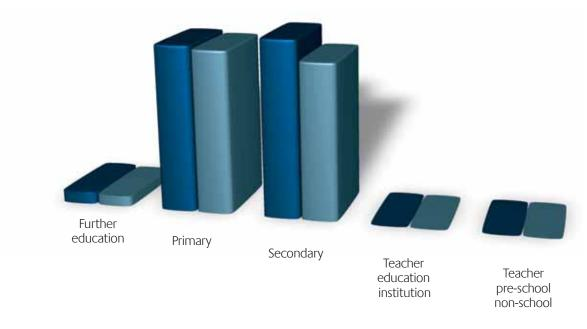
^{*}The figures provided in these tables exclude those in the following categories: Teacher Education Institution (TEI); and Teacher Pre-school Non-school (TNS).

Provisionally registered teachers

There are currently
5,450 provisionally
registered teachers
in Scotland for
term 2009/2010
compared with
5,873 provisionally
registered teachers
for term 2008/2009

Number of provisionally registered teachers by voting category

	Number Sept 08/09	Percent Sept 08/09	Number Sept 09/10	Percent Sept 09/10
Further education	200	3.41%	171	3.14%
Primary	2,750	46.82%	2,695	49.45%
Secondary	2,915	49.63%	2,576	47.27%
Teacher education institution	6	0.10%	5	0.09%
Teacher pre-school non-school	2	0.03%	3	0.06%
Total	5,873	100.00%	5,450	100.00%



2008/09

2009/10

Fully registered teachers

Provisionally registered teachers

Probationer teachers on Teacher Induction Scheme

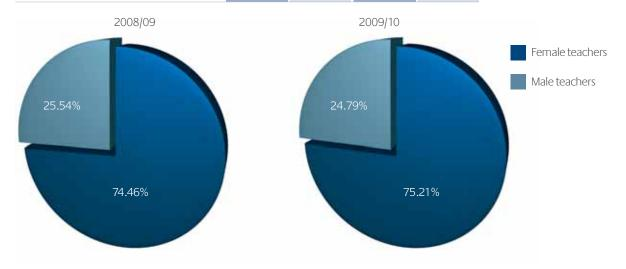
Provisionally registered teachers by voting category

Provisionally registered teachers by gender

Provisionally registered teachers by age range

Number of fully registered teachers by gender

	Number Sept 08/09	Percent Sept 08/09	Number Sept 09/10	Percent Sept 09/10
Female	4,373	74.46%	4,099	75.21%
Male	1,500	25.54%	1,351	24.79%
Total	5,873	100.00%	5,450	100.00%



Number of provisionally registered teachers by age range

	Number Sept 08/09	Percent Sept 08/09	Number Sept 09/10	Percent Sept 09/10
16-20	3	0.05%	3	0.06%
21 - 25	1,816	30.92%	1,842	33.80%
26-30	1,020	17.37%	955	17.52%
31 - 35	657	11.19%	580	10.64%
36-40	629	10.71%	550	10.09%
41 - 45	582	9.91%	487	8.94%
46-50	464	7.90%	370	6.79%
51 - 55	341	5.81%	331	6.07%
56-60	237	4.04%	221	4.06%
61 - 65	109	1.86%	96	1.76%
66 - 70	13	0.22%	11	0.20%
71 - 75	2	0.03%	4	0.07%
Total	5,873	100.00%	5,450	100.00%

Provisionally registered teachers

Number of male provisionally registered teachers by sector and age range*

	Further	Primary	Secondary		Further	Primary	Secondary	
	Education			Sept 08/09	Education			Sept 09/10
21 - 25	-	80	263	343	-	91	255	346
26 - 30	2	86	170	258	1	82	142	225
31 - 35	3	47	126	176	2	49	95	146
36-40	6	33	143	182	3	28	129	160
41 - 45	7	25	114	146	9	31	74	114
46 - 50	21	19	102	142	13	16	101	130
51 - 55	25	19	70	114	23	18	58	99
56-60	16	12	57	85	16	11	53	80
61 - 65	9	7	27	43	9	3	29	41
66 - 70	3	-	4	7	1	-	5	6
71 - 75	1	-	-	1	2	-	-	2
Total	93	328	1,076	1,497	79	329	941	1,349

Number of female provisionally registered teachers by sector and age range *

	Further	Primary	Secondary	Total	Further	Primary	Secondary	Total
	Education			Sept 08/09	Education			Sept 09/10
16-20	-	2	1	3	-	1	2	3
21 - 25	-	920	553	1,473	1	1,020	475	1,496
26 - 30	3	458	301	762	2	442	286	730
31 - 35	5	244	231	480	4	232	198	434
36 - 40	10	242	195	447	8	191	190	389
41 - 45	21	224	190	435	17	189	165	371
46 - 50	20	146	155	321	17	114	108	239
51 - 55	27	98	101	226	24	99	108	231
56 - 60	13	62	75	150	13	57	69	139
61 - 65	8	22	34	64	6	19	29	54
66 - 70	-	4	2	6	-	2	3	5
71 - 75	-	-	1	1	-	-	2	2
Total	107	2,422	1,839	4,368	92	2,366	1,635	4,093

Total number of male provisionally registered teachers by sector and age range

Total number of female provisionally registered teachers by sector and age range

Total number of male and female provisionally registered teachers by sector and age range

Number of provisionally registered teachers by disability declaration

Number of male and female provisionally registered teachers by sector and age range*

	Further Education	Primary	Secondary	Total Sept 08/09	Further Education	Primary	Secondary	Total Sept 09/10
16-20	_	2	1	3	_	1	2	3
21 - 25	-	1,000	816	1,816	1	1,111	730	1,842
26-30	5	544	471	1,020	3	524	428	955
31 - 35	8	291	357	656	6	281	293	580
36-40	16	275	338	629	11	219	319	549
41 - 45	28	249	304	581	26	220	239	485
46 - 50	41	165	257	463	30	130	209	369
51 - 55	52	117	171	340	47	117	166	330
56-60	29	74	132	235	29	68	122	219
61 - 65	17	29	61	107	15	22	58	95
66 - 70	3	4	6	13	1	2	8	11
71 - 75	1	-	1	2	2	-	2	4
Total	200	2,750	2,915	5,865	171	2,695	2,576	5,442

Number of provisionally registered teachers by disability declaration*

	Female	Male	Total	Female	Male	Total
			Sept 08/09			Sept 09/10
No	2,698	782	3,480	2,625	732	3,357
Yes	35	20	55	42	20	62
Not Disclosed	1,640	698	2,338	1,432	599	2,031
Total	4,373	1,500	5,873	4,099	1,351	5,450

Provisionally registered teachers

Number of provisionally registered teachers by main subject name (Core subjects)*

	Total	Total
	Sept 08/09	Sept 09/10
Art & Design	110	109
Biology with Science	131	129
Business Education	57	58
Chemistry with Science	67	70
Classics (Classical Studies)	1	3
Computing	67	53
Drama	60	47
English	380	338
French	205	176
Geography	120	104
German	33	28
History	161	161
Home Economics	63	67
Italian	6	7
Mandarin	9	10
Mathematics	320	255
Media Studies	1	1
Modern Studies	81	81
Music	110	116
Physical Education	246	257
Physics with Science	56	64
Religious Education	95	98
Spanish	38	39
Technological Education	96	91
Total	2,513	2,362

Fully registered teachers

Provisionally registered teachers

Probationer teachers on Teacher Induction Scheme

Number of provisionally registered teachers by main subject name (Core subjects)

Number of provisionally registered teachers by ethnic origin

Number of provisionally registered teachers by ethnic origin

	Female	Male	Total	Female	Male	Total
			Sept 08/09			Sept 09/10
African	21	38	59	19	28	47
Any Mixed background	14	6	20	24	6	30
Any Other White background	288	102	390	285	88	373
Bangladeshi	2	1	3	3		3
Caribbean	1		1	1	1	2
Chinese	11	4	15	12	2	14
English	213	83	296	237	71	308
Indian	20	4	24	22	6	28
Irish	87	29	116	114	26	140
Not Disclosed	1,333	533	1,866	948	391	1,339
Other Asian background	6	6	12	5	4	9
Other Background	13	4	17	15	5	20
Other Black background	2		2	1	2	3
Other British	63	16	79	83	23	106
Pakistani	19	8	27	23	4	27
Scottish	2,269	660	2,929	2,294	688	2,982
Welsh	11	6	17	13	6	19
Total	4,373	1,500	5,873	4099	1,351	5,450

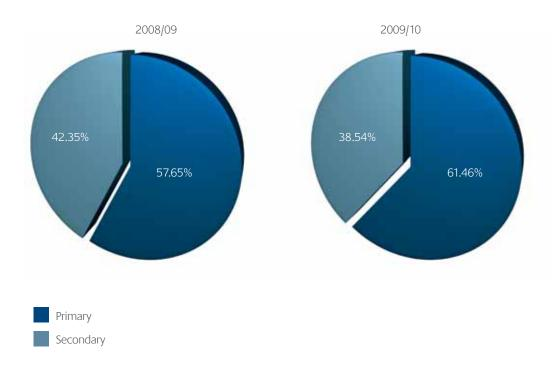
^{*}The figures provided in these tables exclude those in the following categories: Teacher Education Institution (TEI); and Teacher Pre-school Non-school (TNS).

Probationer teachers on the Teacher Induction Scheme

There are currently 3,090 probationer teachers in Scotland for term 2009/2010 compared with 3,188 probationer teachers for term 2008/2009

Number of probationer teachers by sector

	Number Sept 08/09	Percent Sept 08/09	Number Sept 09/10	Percent Sept 09/10
Primary	1,838	57.65%	1,899	61.46%
Secondary	1,350	42.35%	1,191	38.54%
Total	3,188	100.00%	3,090	100.00%



Fully registered teachers

Provisionally registered teachers

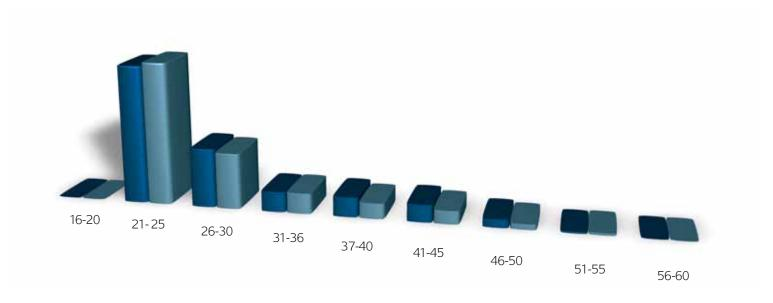
Probationer teachers on Teacher Induction Scheme

Probationer teachers by sector

Probationer teachers by age range

Number of probationer teachers by age range

	Number Sept 08/09	Percent Sept 08/09	Number Sept 09/10	Percent Sept 09/10
16-20	3	0.09%	3	0.10%
21 - 25	1,671	52.42%	1,720	55.66%
26 - 30	707	22.18%	674	21.81%
31 - 35	243	7.62%	247	7.99%
36-40	236	7.40%	188	6.08%
41 - 45	208	6.52%	160	5.18%
46 - 50	96	3.01%	66	2.14%
51 - 55	21	0.66%	27	0.87%
56-60	3	0.09%	5	0.16%
Total	3,188	100.00%	3,090	100.00%

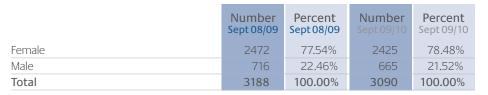


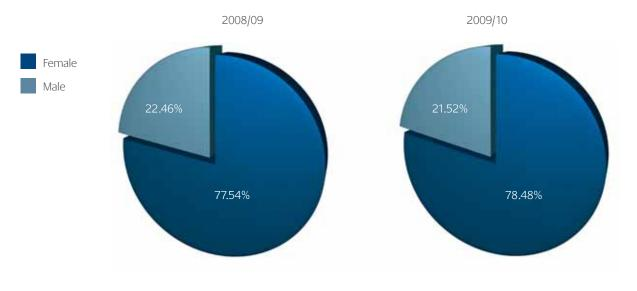
2008/09

2009/10

Probationer teachers on the Teacher Induction Scheme

Number of probationer teachers by gender





Number of male probationer teachers by sector and age range

	Primary	Secondary	Total	Primary	Secondary	Total
			Sept 08/09			Sept 09/10
21 - 25	74	243	317	82	238	320
26-30	73	111	184	69	97	166
31 - 35	30	45	75	34	34	68
36 - 40	20	42	62	19	34	53
41 - 45	9	30	39	15	12	27
46 - 50	5	21	26	5	15	20
51 - 55	4	7	11	2	7	9
56 - 60	-	2	2	-	2	2
Total	215	501	716	226	439	665

Number of probationer teachers by gender Total number of male probationer teachers by

sector and age range

Total number of female probationer teachers by sector and age range

Total number of male and female probationer teachers by sector and age range

Number of female probationer teachers by sector and age range

	Primary	Secondary	Total	Primary	Secondary	Total
			Sept 08/09			Sept 09/10
16-20	2	1	3	1	2	3
21 - 25	864	490	1,354	969	431	1,400
26-30	342	181	523	347	161	508
31 - 35	114	54	168	128	51	179
36-40	130	44	174	96	39	135
41 - 45	119	50	169	88	45	133
46-50	48	22	70	35	11	46
51 - 55	4	6	10	8	10	18
56-60	-	1	1	1	2	3
Total	1,623	849	2,472	1,673	752	2,425

Number of male and female probationer teachers by sector and age range

	Primary	Secondary	Total	Primary	Secondary	
			Sept 08/09			Sept 09/10
16 - 20	2	1	3	1	2	3
21 - 25	938	733	1,671	1,051	669	1,720
26-30	415	292	707	416	258	674
31 - 35	144	99	243	162	85	247
36-40	150	86	236	115	73	188
41 - 45	128	80	208	103	57	160
46 - 50	53	43	96	40	26	66
51 - 55	8	13	21	10	17	27
56-60	-	3	3	1	4	5
Total	1,838	1,350	3,188	1,899	1,191	3,090

Probationer teachers on the Teacher Induction Scheme

Number of probationer teachers by main subject name (Core subjects)

	Total	Total
	Sept 08/09	Sept 09/10
Art & Design	56	50
Biology with Science	87	72
Business Education	35	33
Chemistry with Science	51	51
Computing	35	23
Drama	30	22
English	189	158
French	84	60
Geography	63	49
German	12	9
History	63	70
Home Economics	34	42
Italian	1	0
Mandarin	1	6
Mathematics	151	123
Modern Studies	41	39
Music	42	55
Physical Education	128	149
Physics with Science	41	43
Religious Education	52	60
Spanish	11	13
Technological Education	65	64
Total	1,272	1,191

Fully registered teachers

Provisionally registered teachers

Probationer teachers on Teacher Induction Scheme

Total number of probationer secondary teachers by main subject name Number of probationer teachers by ethnic origin Number of probationer teachers by disability

declaration

Number of probationer teachers by ethnic origin

	Female	Male	Total	Female	Male	Total
			Sept 08/09			Sept 09/10
African	21	38	59	19	28	47
African	2	2	4	0	0	0
Any Mixed background	5	2	7	14	2	16
Any Other White background	53	20	73	39	9	48
Bangladeshi	1	1	2	2	-	2
Chinese	-	1	1	5	-	5
English	120	53	173	148	36	184
Indian	7	1	8	4	1	5
Irish	62	20	82	83	18	101
Not Disclosed	241	72	313	58	19	77
Other Asian background	1	1	2	1	1	2
Other Background	2	3	5	4	5	9
Other Black background	1	-	1	0	0	0
Other British	48	12	60	66	16	82
Pakistani	13	6	19	13	1	14
Scottish	1,909	518	2,427	1,981	555	2,536
Welsh	7	4	11	7	2	9
Total	2,472	716	3,188	2,425	665	3,090

Number of probationer teachers by disability declaration

	Female	Male	Total	Female	Male	Total
			Sept 08/09			Sept 09/10
No	2,406	686	3,092	2,371	647	3,018
Yes	31	15	46	40	15	55
Not Disclosed	35	15	50	14	3	17
Total	2,472	716	3,188	2,425	665	3,090

GTC Scotland

Clerwood House, 96 Clermiston Road, Edinburgh EH12 6UT Tel: 0131 314 6000 Fax: 0131 314 6001 E-mail: gtcs@gtcs.org.uk

Direct weblinks

Main site: www.gtcs.org.uk

Probation department: www.gtcs.org.uk/probation

Probation site for teachers: www.probationerteacherscotland.org.uk

Registration department: www.gtcs.org.uk/registration

Chartered teachers:

www.gtcs.org.uk/charteredteacher

Professional recognition:

www.gtcs.org.uk/professionalrecognition

Professional conduct:

www.gtcs.org.uk/professionalconduct

Research:

www.gtcs.org.uk/research



Code: GTCS.L1.10.09