THE GENERAL DRIVING FORWARD PROFESSIONAL STANDARDS FOR TEACHERS **TEACHING COUNCIL** FOR SCOTLAND gic SCOTLAND Statistical digest Summer 2009

WWW.GTCS.ORG.UK



About this document

This document contains information regarding the teaching profession in Scotland. The information that GTC Scotland is able to hold on its register is set out in the Teachers' Registration (Scotland) Rules 2004.

About GTCS

GTC Scotland is the independent regulatory body which aims to maintain and enhance teaching standards and promote the teaching profession in Scotland. GTC Scotland aims to promote equality and diversity in all its activities.

Disclaimer

The information contained in this report was correct at the time of printing. GTC Scotland cannot be held responsible for any issues arising from any errors or subsequent changes in requirements.

Copyright

© GTC Scotland 2009. All rights reserved. On no account may any part of this publication be reproduced in any form without the written permission of the copyright holder.

Background

GTC Scotland was set up under the Teaching Council (Scotland) Act 1965. It was the first such body for teachers in the United Kingdom and, indeed, one of the first teaching councils in the world. One of the fundamental principles underlying the work of the Council is that of professional self-government.

The principal aims of the Council are:

- To contribute to improving the quality of teaching and learning;
- To maintain and enhance professional standards in schools and colleges in collaboration with partners including teachers, employing authorities, teacher education institutions, parents and the Scottish Executive Department;
- To be recognised as a voice and advocate for the teaching profession;
- To contribute to the development of a world class educational system in Scotland.

Introduction to this Digest

This is the sixth Statistical Digest produced by GTC Scotland from its register of qualified teachers. The GTCS Register holds detailed information regarding the teaching profession in Scotland. The information that the Council is able to hold on its register is set out in the Teachers' Registration (Scotland) Rules.

In this digest, the numbers of registered teachers (and two specific sub-categories) are split by voting category, age, gender and sector. In addition, the numbers of Probationer teachers currently participating in the Teacher Induction Scheme are split by sector, age and gender.

We have also continued to include additional information on subject specialisation, ethnicity and disability declaration.

Criteria and terms used

The data contained in the Digest is based on the following general criteria:

- Registered Teachers refers to qualified teachers currently employed in Local Authority schools where registration is a requirement. Other qualified teachers employed in Independent schools, higher education and in further education are encouraged to register.
- Fully Registered Teachers refers to those teachers who are fully registered with the Council, while Head Teacher refers to a teacher currently employed in a Head Teacher's post
- Provisionally Registered Teachers refers to probationer teachers who have completed an approved initial teaching qualification.
 Some teachers will have been given provisional registration through an Exceptional Admissions route.
- Probationer Teachers refers to those teachers registered on the 2008/09
 Teacher Induction Scheme aiming to meet the requirements of the Standard for Full Registration, and form a subset of provisionally registered teachers.
 Probationer teachers are employed in Primary and Secondary schools only.
- The census date for the data taken from the Register is 30 March 2009.
- Comparison date (where applicable) is taken from the Register of 30 March 2008.
- Data is continuously being updated on the Register. The data recorded is a real-time snapshot and can increase or decrease with time.

The management and publication of all information from the GTCS Register of qualified teachers is in keeping with Data Protection legislation and safeguards against the publication of data about individuals.

Registered teachers

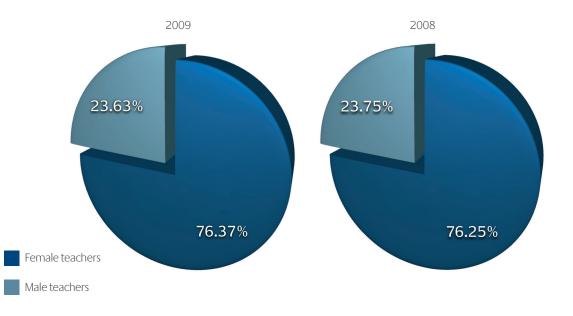
There are currently 83,697 registered teachers in Scotland

Number of registered teachers by voting category

	Number March 09	Percent March 09	Number March 08	Percent March 08
Further education	873	1.04%	944	1.13%
Primary	38,677	46.21%	38,367	45.82%
Primary/Nursery head teacher	2,083	2.49%	2,172	2.59%
Secondary	41,367	49.42%	41,510	49.57%
Secondary head teacher	353	0.42%	374	0.45%
Teacher education institution	300	0.36%	329	0.39%
Teacher pre-school non-school	44	0.05%	46	0.05%
Total	83,697	100.00%	83,742	100.00%

Number of registered teachers by gender

	Number March 09	Percent March 09	Number March 08	Percent March 08
Female	63,916	76.37%	63,855	76.25%
Male	19,781	23.63%	19,887	23.75%
Total	83,697	100.00%	83,742	100.00%



O4 GTCScotland

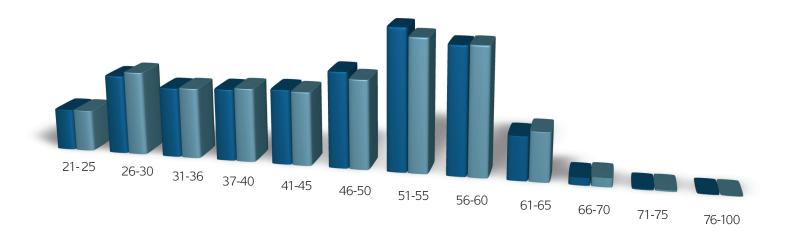
Registered teachers by voting category

Registered teachers by gender

Registered teachers by age range

Number of registered teachers by age range

	Number March 09	Percent March 09	Number March 08	Percent March 08
21 - 25	4,622	5.52%	4,601	5.49%
26-30	9,329	11.15%	8,814	10.53%
31 - 35	7,880	9.41%	7,777	9.29%
36-40	8,220	9.82%	7,994	9.55%
41 - 45	8,197	9.79%	8,308	9.92%
46 - 50	9,912	11.84%	10,632	12.70%
51 - 55	14,725	17.59%	15,688	18.73%
56-60	14,190	16.95%	14,101	16.84%
61 - 65	5,441	6.50%	4,804	5.78%
66 - 70	988	1.18%	836	1.00%
71 - 75	159	0.19%	128	0.15%
76 - 100	34	0.04%	23	0.03%
Total	83,071	100.00%	83,071	100.00%



2008

2009

Registered teachers

Total number of male registered teachers by sector and age range*

	Further Education	Primary Secondary		Total
21 - 25	-	172	620	792
26-30	2	420	1,421	1,843
31 - 35	14	365	1,337	1,716
36-40	19	350	1,506	1,875
41 - 45	28	305	1,511	1,844
46 - 50	58	248	2,063	2,369
51 - 55	107	361	2,692	3,160
56-60	100	344	3,057	3,501
61 - 65	62	151	1,358	1,571
66 - 70	8	26	245	279
71 - 75	3	5	40	48
76 - 100	-	2	9	11
Total	401	2,749	15,859	19,009

Total number of female registered teachers by sector and age range*

	Further	Primary	Secondary	Total
	Education			
21 - 25	-	2,451	1,379	3,830
26-30	7	4,413	3,065	7,485
31 - 35	15	3,471	2,666	6,152
36-40	33	3,635	2,611	6,279
41 - 45	44	3,599	2,550	6,193
46 - 50	83	3,749	3,413	7,245
51 - 55	137	5,964	4,570	10,671
56-60	103	5,776	3,822	9,701
61 - 65	45	2,293	1,195	3,533
66 - 70	4	469	213	686
71 - 75	1	89	20	110
76 - 100	-	19	4	23
Total	472	35,928	25,508	61,908

O6 GTCScotland

Total number of male registered teachers by sector and age range

Total number of female registered teachers by sector and age range

Total number of male and female registered teachers by sector and age range

Number of registered teachers by disability declaration

Total number of male and female registered teachers by sector and age range*

	Further Education	Primary	Secondary	Total
21 - 25	-	2,623	1,999	4,622
26-30	9	4,833	4,486	9,328
31 - 35	29	3,836	4,003	7,868
36-40	52	3,985	4,117	8,154
41 - 45	72	3,904	4,061	8,037
46 - 50	141	3,997	5,476	9,614
51 - 55	244	6,325	7,262	13,831
56-60	203	6,120	6,879	13,202
61 - 65	107	2,444	2,553	5,104
66 - 70	12	495	458	965
71 - 75	4	94	60	158
76 - 100	-	21	13	34
Total	873	38,677	41,367	80,917

Number of registered teachers by disability declaration*

	Female	Male	Total
No	11,989	3,475	15,464
Yes	146	65	211
Not Disclosed	51781	16,241	68,022
Total	63,916	19,781	83,697

Registered teachers

Number of registered teachers by main subject name (secondary and further education)*

	Total
Agriculture & horticulture	2
Art	1073
Art & design	1144
Biology	910
Biology with science	800
Business education	486
Business & management	9
Business management	2
Business studies	274
Chemistry	669
Chemistry with science	522
Chinese	4
Classics	79
Classics (classical studies)	12
Comm languages – Bengalife	2
Community languages – Arabic	2
Community languages – Urdu	15
Computing	804
Computing & ICT	3
Construction	2
Craft, design & technology	2
Curative education	3
Dance	3
Drama	399
Economic history	16
Economics	989
English	5590
French	2611

continues opposite

O8 GTCScotland

Introduction

Registered teachers

Fully registered teachers

Provisionally registered teachers

Probationer teachers on Teacher Induction Scheme

Number of registered teachers by main subject name (voting category secondary & further education)

Number of registered teachers by main subject name (secondary and further education)* continued

	Total
Gaelic	54
General studies	9
General studies – history	1
General studies –TESOL	2
General studies – mod studies	1
Geography	1811
Geology	10
German	323
Greek	2
Health education	1
Hebrew	1
History	2284
Home economics	1861
Hospitality & tourism	2
Italian	24
Land based industries	2
Languages – modern & comm	4
Latin	59
Learning support	6
Mandarin	11
Mathematics	5325
Mathematics & numeracy	1
Media studies	8
Modern languages – French	1
Modern studies	733
Music	1781
Music & drama	1
Other modern language	2

continues overleaf

Registered teachers

Number of registered teachers by main subject name (secondary and further education)* continued

	Total
Outdoor education	21
Physical education	3540
Physical & life sciences	2
Physical science	2
Physics	368
Physics with science	473
Portuguese	1
Primary school – art	1
Primary school – physical education	2
Primary school – SEN	5
Primary school – SFL	2
Primary school – TESOL	1
Psychology	5
Religious education	863
Russian	12
Science	6
Science (general)	1307
Secondary school – SEN	16
Secondary school – SFL	2
Secondary school – TESOL	2
Social(sci)&social subjects	1
Sociology	10
Spanish	190
Special educational needs	2
Speech & drama	206
Technical education	815
Technological education	1157
TESOL	119
zoology	1
Total	39,879

Fully registered teachers

Provisionally registered teachers

Probationer teachers on Teacher Induction Scheme

Number of registered teachers by main subject name (voting category: secondary & further education)

Number of registered teachers by ethnic origin

Number of registered teachers by ethnic origin

	Female	Male	Total
African	72	114	186
Any Mixed background	61	36	97
Any Other White background	3,776	1,083	4,859
Bangladeshi	3	2	5
Caribbean	8	4	12
Chinese	29	8	37
English	1,296	478	1,774
Indian	58	22	80
Irish	355	118	473
Other Asian background	18	10	28
Other Background	60	25	85
Other Black background	8	3	11
Other British	246	84	330
Pakistani	74	31	105
Scottish	10,907	3,114	14,021
Welsh	68	25	93
Not Specified	46,877	14,624	61,501
Total	63,916	19,781	83,697

^{*}The figures provided in these tables exclude those in the following categories: Teacher Education Institution (TEI); and Teacher Pre-school Non-school (TNS).

Fully registered teachers

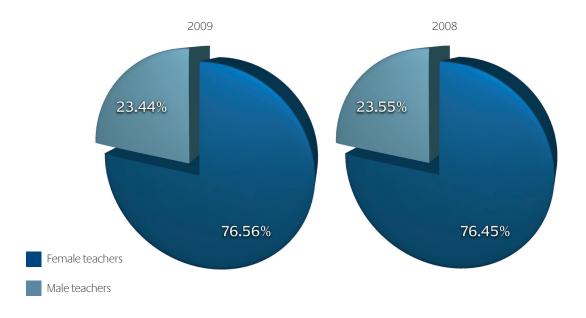
There are currently 77,473 fully registered teachers in Scotland

Number of fully registered teachers by voting category

	Number March 09	Percent March 09	Number March 08	Percent March 08
Further education	664	0.86%	692	0.90%
Primary	35,779	46.18%	35,378	46.00%
Primary/Nursery head teacher	2,082	2.69%	2,169	2.82%
Secondary	38,260	49.38%	37,930	49.32%
Secondary head teacher	353	0.46%	374	0.49%
Teacher education institution	294	0.38%	323	0.42%
Teacher pre-school non-school	41	0.05%	44	0.06%
Total	77,473	100.00%	76,910	100.00%

Number of registered teachers by gender

	Number March 09	Percent March 09	Number March 08	Percent March 08
Female	59,314	76.56%	58,794	76.45%
Male	18,159	23.44%	18,116	23.55%
Total	77,473	100.00%	76,910	100.00%



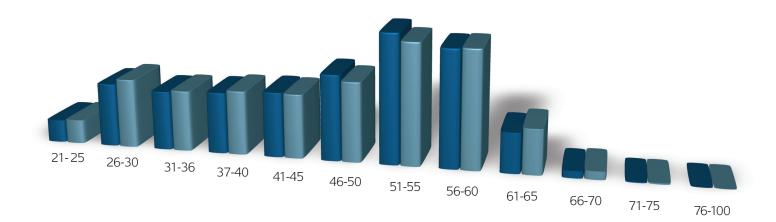
Fully registered teachers by voting category

Fully registered teachers by gender

Fully registered teachers by age range

Number of fully registered teachers by age range

	Number March 09	Percent March 09	Number March 08	Percent March 08
21 - 25	2,823	3.64%	2,673	3.48%
26-30	8,148	10.52%	7,493	9.74%
31 - 35	7,173	9.26%	6,963	9.05%
36-40	7,556	9.75%	7,211	9.38%
41 - 45	7,577	9.78%	7,643	9.94%
46 - 50	9,420	12.16%	10,112	13.15%
51 - 55	14,349	18.52%	15,271	19.86%
56-60	13,940	17.99%	13,836	17.99%
61 - 65	5,322	6.87%	4,736	6.16%
66 - 70	975	1.26%	822	1.07%
71 - 75	159	0.20%	127	0.17%
76 - 100	34	0.04%	23	0.03%
Total	77,473	100.00%	76,910	100.00%



2008

2009

Fully registered teachers

Total number of male fully registered teachers by sector and age range*

	Further Education	Primary	Secondary	Total
21 - 25	-	86	361	447
26-30	-	323	1,227	1,550
31 - 35	10	302	1,200	1,512
36-40	13	317	1,360	1,690
41 - 45	18	277	1,390	1,685
46 - 50	39	229	1,947	2,215
51 - 55	80	341	2,612	3,033
56-60	83	330	2,990	3,403
61 - 65	53	143	1,329	1,525
66 - 70	6	26	241	273
71 - 75	1	5	40	46
76 - 100	-	2	9	11
Total	303	2,381	14,706	17,390

Total number of female fully registered teachers by sector and age range*

	Further	Primary	Secondary	Total
	Education			
21 - 25	-	1,542	834	2,376
26-30	4	3,888	2,705	6,597
31 - 35	9	3,213	2,427	5,649
36-40	22	3,391	2,388	5,801
41 - 45	24	3,354	2,356	5,734
46 - 50	64	3,594	3,251	6,909
51 - 55	107	5,859	4,457	10,423
56-60	90	5,714	3,747	9,551
61 - 65	36	2,270	1,156	3,462
66 - 70	4	465	210	679
71 - 75	1	89	19	109
76 - 100	-	19	4	23
Total	361	33,398	23,554	57,313

Introduction

Registered teachers

Fully registered teachers

Provisionally registered teachers

Probationer teachers on Teacher Induction Scheme

Total number of male fully registered teachers by sector and age range

Total number of female fully registered teachers by sector and age range Total number of male and

Total number of male and female fully registered teachers by sector and age range

Number of fully registered teachers by disability declaration

Total number of male and female fully registered teachers by sector and age range

	Further Education	Primary	Secondary	Total
21 - 25	-	1,628	1,195	2,823
26-30	4	4,211	3,932	8,147
31 - 35	19	3,515	3,627	7,161
36-40	35	3,708	3,748	7,491
41 - 45	42	3,631	3,746	7,419
46 - 50	103	3,823	5,198	9,124
51 - 55	187	6,200	7,069	13,456
56-60	173	6,044	6,737	12,954
61 - 65	89	2,413	2,485	4,987
66 - 70	10	491	451	952
71 - 75	2	94	59	155
76 - 100	-	21	13	34
Total	664	35,779	38,260	74,703

Number of fully registered teachers by disability declaration

	Female	Male	Total
No	9,205	2,651	11,856
Yes	109	45	154
Not Specified	50,000	15,463	65,463
Total	59,314	18,159	77,473

Fully registered teachers

Number of fully registered teachers by main subject name (secondary and further education)*

	Total
Agriculture & horticulture	2
Art	1,043
Art & design	1,015
Biology	884
Biology with science	633
Business education	420
Business & management	9
Business management	2
Business studies	259
Chemistry	651
Chemistry with science	443
Chinese	2
Classics	77
Classics (classical studies)	10
Comm languages – Bengalife	2
Community languages – Arabic	2
Community languages – Urdu	9
Computing	729
Computing & ICT	3
Construction	1
Craft, design & technology	1
Curative education	2
Dance	2
Drama	332
Economic history	16
Economics	965
English	5,169
French	2,398
Gaelic	47
General studies	9
General studies – history	1
General studies – TESOL	1
General studies – modern studies	1
Geography	1,676
Geology	10
German	282
Greek	1
	continues opposite

Provisionally registered teachers

Probationer teachers on Teacher Induction Scheme

Number of fully registered teachers by main subject name (voting category secondary & further education)

Number of fully registered teachers by main subject name (secondary and further education)* continued

	Total
Health education	1
Hebrew	1
History	2,112
Home economics	1,792
Hospitality & tourism	2
Italian	16
Land based industries	2
Languages – modern & comm	2
Latin	54
Learning support	6
Mandarin	2
Mathematics	4,976
Media studies	5
Modern studies	640
Music	1,658
Music & drama	1
Outdoor education	19
Physical education	3,270
Physical & life sciences	1
Physical science	2
Physics	341
Physics with science	399
Primary school – art	1
Primary school – physical education	2
Primary school – SEN	3
Primary school – SFL	2
Primary school – TESOL	1
Psychology	3
Religious education	755
Russian	10
Science	6
Science (general)	1,284
Secondary school – SEN	14
Secondary school – SFL	2
Secondary school – TESOL	2
Social (SCI) & social subjects	1
Sociology	6
	continues overlea

Fully registered teachers

Number of fully registered teachers by main subject name (secondary and further education)* continued

	Total
Spanish	146
Special educational needs	2
Speech & drama	195
Technical education	810
Technological education	1,055
TESOL	74
Zoology	1
Total	36,786

Number of fully registered teachers by ethnic origin

	Female	Male	Total
African	38	59	97
Any Mixed background	45	28	73
Any Other White background	3,420	963	4,383
Bangladeshi	1	1	2
Caribbean	8	3	11
Chinese	19	5	24
English	1,062	380	1,442
Indian	35	16	51
Irish	257	87	344
Other Asian background	14	4	18
Other Background	47	21	68
Other Black background	6	3	9
Other British	179	66	245
Pakistani	54	20	74
Scottish	8,536	2,393	10,929
Welsh	54	19	73
Not Specified	45,539	14,091	59,630
Total	59,314	18,159	77,473

Number of fully registered teachers by main subject name (voting category: secondary & further education)

Number of fully registered teachers by ethnic origin

Total number of Head teachers by voting category

Total number of Head teachers by voting category and gender

Total number of Head teachers by voting category and age range

Total number of head teachers by voting category

	Total
Primary/Nursery head teacher	2,083
Secondary head teacher	353
Total	2,436

Total number of head teachers by voting category and gender

	Female	Male	Total
Primary/Nursery head teacher	1,714	369	2,083
Secondary head teacher	84	269	353
Total	1,798	638	2,436

Total number of head teachers by voting category and age range

	Primary/ Nursery	Secondary	Total
16-30	-	1	1
31 - 35	10	1	11
36-40	52	_	52
41 - 45	137	8	145
46 - 50	241	22	263
51 - 55	688	116	804
56-60	717	159	876
61 - 65	227	46	273
66 - 70	11	_	11
Total	2,083	353	2,436

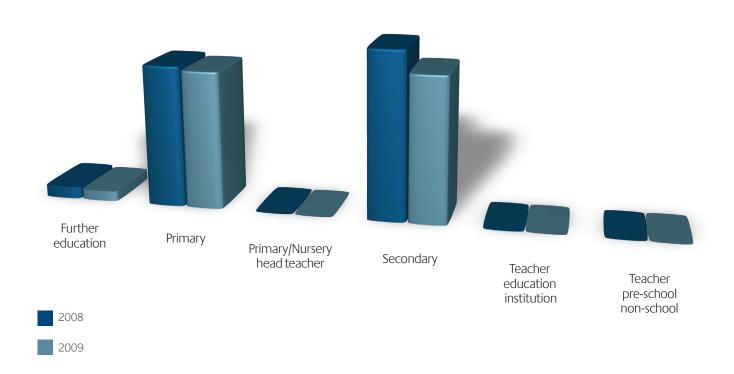
^{*}The figures provided in these tables exclude those in the following categories: Teacher Education Institution (TEI); and Teacher Pre-school Non-school (TNS).

Provisionally registered teachers

There are currently 5,954 provisionally registered teachers in Scotland

Number of provisionally registered teachers by voting category

	Number March 09	Percent March 09	Number March 08	Percent March 08
Further education	203	3.41%	241	3.70%
Primary	2,795	46.94%	2,868	44.02%
Primary/Nursery head teacher	1	0.02%	3	0.05%
Secondary	2,946	49.48%	3,395	52.11%
Teacher education institution	6	0.10%	6	0.09%
Teacher pre-school non-school	3	0.05%	2	0.03%
Total	5,954	100.00%	6,515	100.00%



Registered teachers

Fully registered teachers

Provisionally registered Probationer teachers on Teacher Induction Scheme

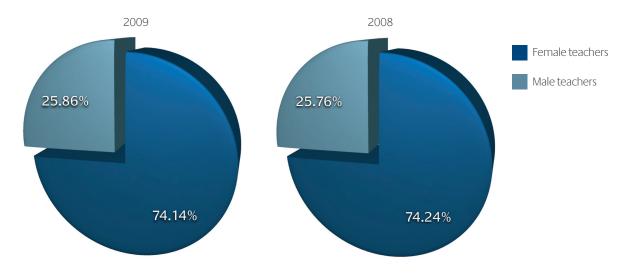
Provisionally registered teachers by voting category

Provisionally registered teachers by gender

Provisionally registered teachers by age range

Number of provisionally registered teachers by gender

	Number March 09	Percent March 09	Number March 08	Percent March 08
Female	4,414	74.14%	4,837	74.24%
Male	1,540	25.86%	1,678	25.76%
Total	5,954	100.00%	6,515	100.00%



Number of provisionally registered teachers by age range

	Number March 09	Percent March 09	Number March 08	Percent March 08
21 - 25	1,737	29.17%	1,849	28.38%
26-30	1,131	19.00%	1,263	19.39%
31 - 35	664	11.15%	769	11.80%
36-40	630	10.58%	743	11.40%
41 - 45	591	9.93%	631	9.69%
46 - 50	466	7.83%	492	7.55%
51 - 55	363	6.10%	395	6.06%
56-60	241	4.05%	255	3.91%
61 - 65	116	1.95%	103	1.58%
66 - 70	12	0.20%	14	0.21%
71 - 75	3	0.05%	1	0.02%
Total	5,954	100.00%	6,515	100.00%

Provisionally registered teachers

Total number of male provisionally registered teachers by sector and age range

	Further Education	Primary	Secondary	Total
21 - 25	-	78	252	330
26-30	2	91	190	283
31 - 35	4	58	127	189
36-40	4	33	138	175
41 - 45	9	25	117	151
46 - 50	19	18	110	147
51 - 55	26	20	73	119
56-60	16	13	62	91
61 - 65	9	8	27	44
66 - 70	2	-	4	6
71 - 75	2	-	-	2
Total	93	344	1,100	1,537

Total number of female provisionally registered teachers by sector and age range

	Further	Primary	Secondary	Total
	Education			
21 - 25	-	881	526	1407
26-30	3	509	336	848
31 - 35	5	250	220	475
36-40	11	236	207	454
41 - 45	20	232	186	438
46 - 50	19	152	146	317
51 - 55	30	103	110	243
56-60	13	61	74	148
61 - 65	9	23	38	70
66 - 70	-	4	2	6
71 - 75	-	-	1	1
Total	110	2,451	1,846	4,407

Total number of male provisionally registered teachers by sector and age range

Provisionally registered teachers

Total number of female provisionally registered teachers by sector and age range

Total number of male and female provisionally registered teachers by sector and age range

Number of provisionally registered teachers by ethnic origin

Total number of male and female provisionally registered teachers by sector and age range

	Further Education	Primary	Secondary	Total
21 - 25	-	959	778	1,737
26-30	5	600	526	1131
31 - 35	9	308	347	664
36-40	15	269	345	629
41 - 45	29	257	303	589
46 - 50	38	170	256	464
51 - 55	56	123	183	362
56-60	29	74	136	239
61 - 65	18	31	65	114
66 - 70	2	4	6	12
71 - 75	2	-	1	3
Total	203	2,795	2,946	5,944

Number of provisionally registered teachers by ethnic origin

	Female	Male	Total
African	20	37	57
Any Mixed background	13	6	19
Any Other White background	277	96	373
Bangladeshi	2	1	3
Chinese	10	3	13
English	203	80	283
Indian	20	4	24
Irish	85	28	113
Other Asian background	4	6	10
Other Background	12	4	16
Other Black background	2	-	2
Other British	61	16	77
Pakistani	19	8	27
Scottish	2,245	658	2,903
Welsh	11	6	17
Not Specified	1288	516	1,804
Total	4,272	1,469	5,741

Provisionally registered teachers

Number of provisionally registered teachers by main subject name (secondary and further education)

	Total
Art	29
Art & design	124
Biology	25
Biology with science	152
Business education	61
Business studies	15
Chemistry	18
Chemistry with science	75
Chinese	2
Classics	2
Classics (classical studies)	2
Community languages – Urdu	6
Computing	70
Construction	1
Craft, design & technology	1
Curative education	1
Drama	60
Economics	22
English	401
French	208
Gaelic	7
General studies – TESOL	1
Geography	127
German	35
History	163
Home economics	65
Italian	8
Languages – Modern & comm	2
Latin	5
Mandarin	9
Mathematics	331
Mathematics & numeracy	1
Media studies	1
Modern languages – French	1
Modern studies	88
Music	119
	continues opposite

continues opposite

Provisionally registered teachers

Number of provisionally registered teachers by disability declaration

Number of provisionally registered teachers by main subject name (secondary and further education) *continued*

	Total
Other modern language	2
Outdoor education	1
Physical education	259
Physical & life sciences	1
Physics	27
Physics with science	67
Portuguese	1
Primary school – SEN	2
Psychology	1
Religious education	103
Russian	2
Science (general)	22
Secondary school – SEN	1
Sociology	3
Spanish	43
Speech & drama	11
Technical education	5
Technological education	100
TESOL	43
Total	2,932

Number of provisionally registered teachers by disability declaration

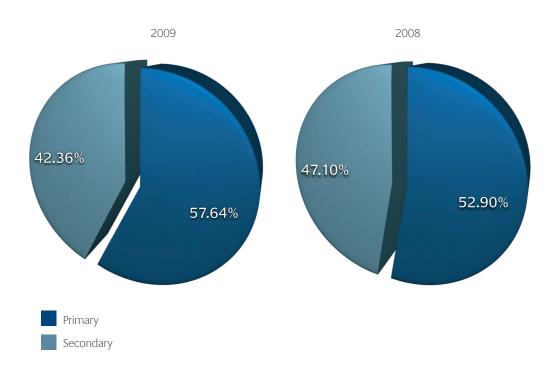
	Female	Male	Total
No	2,721	802	3,523
Yes	37	20	57
Not Specified	1,656	718	2,374
Total	4,414	1,540	5,954

Probationer teachers on the Teacher Induction Scheme

There are currently 3,135 probationer teachers in Scotland

Number of probationer teachers by sector

	Number March 09	Percent March 09	Number March 08	Percent March 08
Primary	1,807	57.64%	1,853	52.90%
Secondary	1,328	42.36%	1,650	47.10%
Total	3,135	100.00%	3,503	100.00%



Registered teachers

Fully registered teachers

Provisionally registered teachers

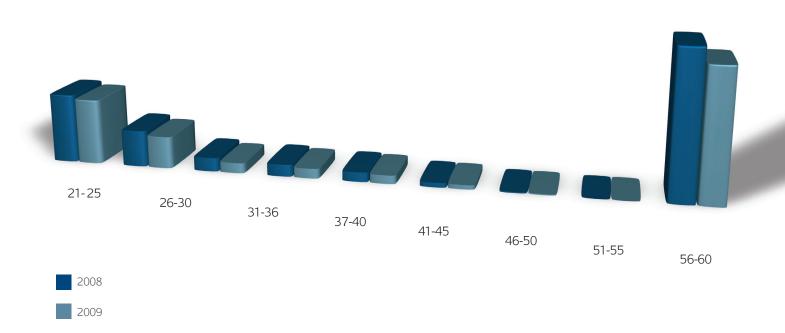
Probationer teachers on Teacher Induction Scheme

Probationer teachers by sector

Probationer teachers by age range

Number of probationer teachers by age range

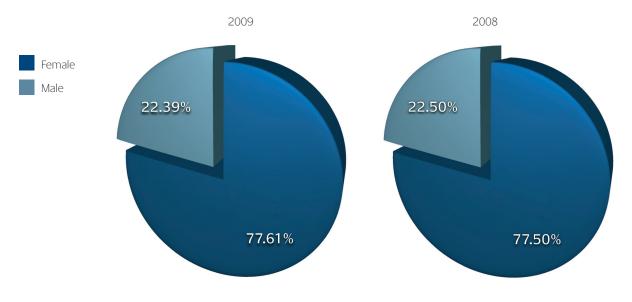
	Number March 09	Percent March 09	Number March 08	Percent March 08
21-25	1,565	49.92%	1,655	47.25%
26-30	766	24.43%	872	24.89%
31 - 35	245	7.81%	327	9.33%
36-40	232	7.40%	284	8.11%
41 - 45	201	6.41%	228	6.51%
46 - 50	101	3.22%	108	3.08%
51 - 55	22	0.70%	26	0.74%
56-60	3	0.10%	3	0.09%
Total	3,135	100.00%	3,503	100.00%



Probationer teachers on the Teacher Induction Scheme

Number of probationer teachers by gender

	Number March 09	Percent March 09	Number March 08	Percent March 08
Female	2,433	77.61%	2,715	77.50%
Male	702	22.39%	788	22.50%
Total	3,135	100.00%	3,503	100.00%



Total number of male probationer teachers by sector and age range

	Primary	Secondary	Total
1-25	64	228	292
26 - 30	76	122	198
31 - 35	34	42	76
36 - 40	19	39	58
41 - 45	8	30	38
46 - 50	5	22	27
51 - 55	2	9	11
56 - 60	-	2	2
Total	208	494	702

Number of probationer

teachers by gender

Total number of male probationer teachers by sector and age range

Total number of female probationer teachers by sector and age range

Total number of male and female probationer teachers by sector and age range

Total number of female probationer teachers by sector and age range

	Primary	Secondary	Total
21 - 25	810	463	1,273
26 - 30	375	193	568
31 - 35	115	54	169
36-40	128	46	174
41 - 45	114	49	163
46 - 50	53	21	74
51 - 55	4	7	11
56-60	-	1	1
Total	1,599	834	2,433

Total number of male and female probationer teachers by sector and age range

	Primary	Secondary	Total
21 - 25	874	691	1,565
26-30	451	315	766
31 - 35	149	96	245
36-40	147	85	232
41 - 45	122	79	201
46 - 50	58	43	101
51 - 55	6	16	22
56-60	-	3	3
Total	1,807	1,328	3,135

Probationer teachers on the Teacher Induction Scheme

Total number of probationer secondary teachers by main subject name

	Total
Art & design	56
Biology with science	92
Business education	38
Business studies	3
Chemistry with science	52
Computing	39
Drama	29
English	189
French	83
Gaelic	4
Geography	66
German	13
History	65
Home economics	36
Italian	1
Mandarin	1
Mathematics	156
Modern studies	44
Music	46
Physical education	136
Physics with science	46
Religious education	52
Spanish	11
Technological education	69
Total	1,278

teachers by ethnic origin Number of probationer teachers by disability declaration

Number of probationer teachers by ethnic origin

	Female	Male	Total
African	2	2	4
Any Mixed background	5	2	7
Any Other White background	51	18	69
Bangladeshi	1	1	2
English	117	51	168
Indian	7	1	8
Irish	60	20	80
Other Asian background	1	1	2
Other Background	1	3	4
Other Black background	1		1
Other British	46	12	58
Pakistani	11	6	17
Scottish	1,884	512	2,396
Welsh	7	4	11
Not Specified	239	69	308
Total	2,433	702	3,135

Number of probationer teachers by disability declaration

	Female	Male	Total
No	100	33	133
Yes	2	2	4
Not Specified	27	9	36
Total	129	44	173

GTC Scotland

Clerwood House, 96 Clermiston Road, Edinburgh EH12 6UT Tel: 0131 314 6000 Fax: 0131 314 6001 E-mail: gtcs@gtcs.org.uk



INVESTORS IN PEOPLE

Direct weblinks

Main site:

www.gtcs.org.uk

Probation department:

www.gtcs.org.uk/probation

Probation site for teachers:

www.probationerteacherscotland.org.uk

Registration department:

www.gtcs.org.uk/registration

Chartered teachers:

www.gtcs.org.uk/charteredteacher

Professional recognition:

www.gtcs.org.uk/professionalrecognition

Professional conduct:

www.gtcs.org.uk/professionalconduct

Research:

www.gtcs.org.uk/research

Code: GTCS.L1.06.09