

PHOTO REDACTED DUE TO THIRD PARTY RIGHTS OR OTHER LEGAL ISSUES

PHOTO REDACTED DUE TO THIRD PARTY RIGHTS OR OTHER

Facts & Figures

The 2012 at a glance guide to the Scottish Funding Council www.sfc.ac.uk

| 04 College locations | 09 Students by domicile |
|----------------------------------|--------------------------|
| 05 Funding provided | 10 Students by gender |
| by the Council | 11 Students by age |
| 06 Income of institutions | 12 Students by ethnicity |
| 06 Qualification aim of students | 12 Students who have dis |
| 07 Formula funding by college | a disability |
| | |

03 Overview

dents by age dents by ethnicity dents who have disclosed a disability

09 College student numbers

Overview

Colleges funded by SFC



Funding for colleges 2011-12

£577.6m

College locations





- 1 Aberdeen College
- 2 Angus College
- 3 Adam Smith College
- 4 Anniesland College
- 5 Ayr College
- 6 Banff and Buchan College
- 7 Barony College
- 8 Borders College
- 9 Cardonald College
- 10 Carnegie College
- 11 City of Glasgow College
- 12 Clydebank College
- 13 Coatbridge College
- 14 Cumbernauld College
- 15 Dumfries and Galloway College

- 16 Dundee College
 - 17 Edinburgh's Telford College
 - 18 Elmwood College
 - 19 Forth Valley College
 - 20 Inverness College

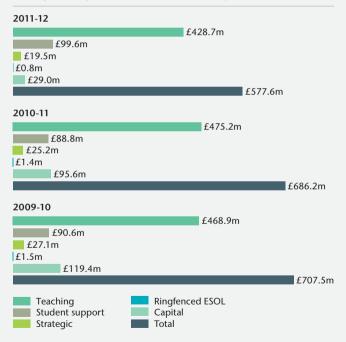
 - 21 James Watt College
 - 22 Jewel and Esk College
 - 23 John Wheatley College
 - 24 Kilmarnock College
 - 25 Langside College
 - 26 Lews Castle College
 - 27 Moray College
 - 28 Motherwell College
 - 29 Newbattle Abbey College
- 30 North Glasgow College

- 31 North Highland College
- 32 Oatridge College
- 33 Orkney College
- 34 Perth College
- 35 Reid Kerr College
- 36 Sabhal Mòr Ostaig
- 37 Shetland College
- 38 South Lanarkshire College
- 39 Stevenson College
- 40 Stow College
- 41 West Lothian College

Funding provided by the Council

The Council distributed over £1.5 billion in 2011-12 to Scotland's colleges and universities through formula grants for teaching and research.

Funding for colleges over the last three academic years



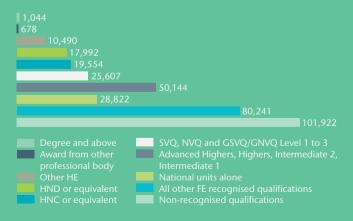
Capital academic year 2011-12 figure is funded on a financial year basis and therefore is up to March 2012 and is subject to change. The academic year 2011-12 spend can only be projected spend at this stage.

Income of institutions

Income of colleges 2007-08 to 2009-10

| | 2007-08 £m | 2008-09 £m | 2009-10 £m |
|----------------------------------|---------------|---------------|---------------|
| SFC grants | 501 | 526 | 548 |
| Tuition fees/education contracts | 110 | 113 | 114 |
| Research grants and contracts | | | |
| Other income | | 77 | 83 |
| Endowment and investment income | e 15 | | |
| Total income | 703 | 726 | 749 |

Qualification aim of students 2010-11



Crant

Formula funding by college

A breakdown of the main formula based grants for teaching allocated to each college in 2011-12:

| | Grant |
|-------------------------------|-------|
| College | £m |
| Aberdeen College | 25.37 |
| Adam Smith College | 22.22 |
| Angus College | 7.71 |
| Anniesland College | 8.87 |
| Ayr College | 9.82 |
| Banff & Buchan College | 7.62 |
| The Barony College | 2.20 |
| Borders College | 6.91 |
| Cardonald College | 13.12 |
| Carnegie College | 9.86 |
| City of Glasgow College | 30.48 |
| Clydebank College | 10.49 |
| Coatbridge College | 7.40 |
| Cumbernauld College | 6.31 |
| Dumfries and Galloway College | 8.17 |
| Dundee College | 18.81 |
| Edinburgh's Telford College | 20.74 |
| Elmwood College | 5.65 |
| Forth Valley College | 19.93 |
| Inverness College | 7.85 |
| James Watt College | 27.68 |
| | |

Continued on next page

Formula funding by college continued

| College | £m |
|---------------------------|--------|
| Jewel and Esk College | 11.55 |
| John Wheatley College | 7.18 |
| Kilmarnock College | 9.85 |
| Langside College | 9.59 |
| Lews Castle College | 2.33 |
| Moray College | 5.33 |
| Motherwell College | 15.91 |
| Newbattle Abbey College | 0.52 |
| North Glasgow College | 8.36 |
| North Highland College | 6.89 |
| Oatridge College | 2.70 |
| Orkney Islands College | 1.32 |
| Perth College | 6.54 |
| Reid Kerr College | 14.44 |
| Sabhal Mòr Ostaig | 0.68 |
| Shetland Islands College | 1.64 |
| South Lanarkshire College | 6.70 |
| Stevenson College | 15.77 |
| Stow College | 7.43 |
| West Lothian College | 7.88 |
| Sector total | 419.82 |

College student numbers 2010-11

Headcount

Full-time

79:463

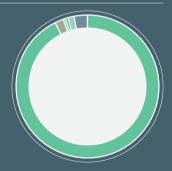
Part-time

235,996

Students by domicile 2010-11

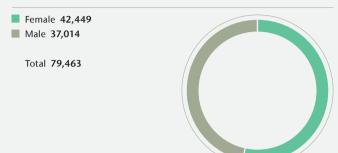
- Scottish 299,727
- English 1,252
- Northern Irish 126
- Welsh 49
- European Union 743
- Non-EU/International 1,955

Total 303,852

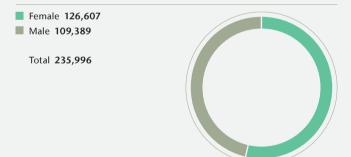


Students by gender 2010-11





Part-time



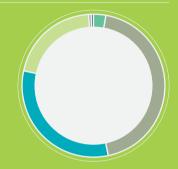
Students by age 2010-11

Full-time



- 16-18 35.123
- 19-24 **25,382**
- **25-59 16,540**
- **60-64 49**
- 65 and over 30

Total 54.080



Part-time

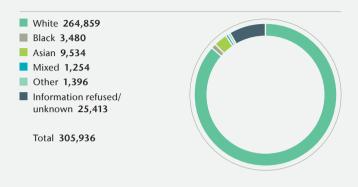
- Under 16 **50,732**
- 16-18 31,968
- **1**9-24 **32,172**
- **25-59 107,072**
- 60-64 **6,130**

■ 65 and over **7,813**

Total 235,887



Students by ethnicity 2010-11



Students who have disclosed a disability 2010-11



| 14 Overview | 20 University student numbers |
|----------------------------------|--------------------------------|
| 15 University locations | 20 Students by domicile |
| 16 Funding provided | 21 Students by gender |
| by the Council | 22 Students by age |
| 18 Income of institutions | 23 Students by ethnicity |
| 18 Qualification aim of students | 23 Students who have disclosed |
| 19 Formula funding by university | a disability |
| | |

Overview

Universities funded by SFC



Funding for universities 2011-12



University locations





- University of Aberdeen
- 2 University of Abertay Dundee
- 3 University of Dundee
- 4 University of Edinburgh
- 5 Glasgow Caledonian University
- 6 Glasgow School of Art
- 7 University of Glasgow
- Heriot-Watt University
- Napier University
- 10 The Open University in Scotland
- 11 Queen Margaret University, Edinburgh
- 12 Robert Gordon University
- 13 Royal Conservatoire of Scotland
- 14 University of St Andrews
- 15 Scottish Agricultural College
- 16 University of Stirling
- 17 University of Strathclyde
- 18 University of the Highlands
- and Islands 19 University of the West of Scotland

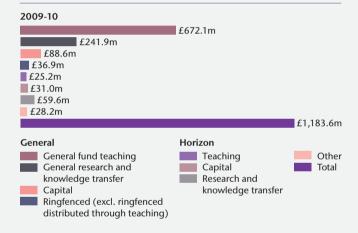
Funding provided by the Council

The Council distributed over £1.5 billion in 2011-12 to Scotland's colleges and universities through formula grants for teaching and research.

Funding for universities over the last three academic years



Funding provided by the Council continued



Capital academic year 2011-12 figure is funded on a financial year basis and therefore is up to March 2012 and is subject to change. The academic year 2011-12 spend can only be projected spend at this stage.

Income of institutions

Income of universities 2007-08 to 2009-10

| | 2007-08 £m | 2008-09 £m | 2009-10 £m |
|----------------------------------|---------------|---------------|---------------|
| SFC grants | 1,015 | 1,052 | 1,084 |
| Tuition fees/education contracts | 498 | 555 | 628 |
| Research grants and contracts | 490 | 570 | 590 |
| Other income | 412 | 434 | 455 |
| Endowment and investment income | 58 | 39 | 26 |
| Total income | 2,473 | 2,651 | 2,783 |

Qualification aim of students 2010-11



Formula funding by university

A breakdown of the main formula based grants for teaching and research allocated to each university in 2011-12:

| University | Grant £m |
|---|-------------|
| | |
| Edinburgh Napier University | 46.01 |
| Glasgow Caledonian University | 52.83 |
| Glasgow School of Art | 8.22 |
| Heriot-Watt University | 31.33 |
| Queen Margaret University | 11.50 |
| Robert Gordon University | 33.63 |
| Royal Conservatoire of Scotland | 3.23 |
| Scottish Agricultural College | 4.76 |
| The Open University (Scotland) | 19.46 |
| University of Aberdeen | 61.98 |
| University of Abertay Dundee | 15.22 |
| University of Dundee | 62.90 |
| University of Edinburgh | 147.69 |
| University of Glasgow | 116.69 |
| University of St Andrews | 33.10 |
| University of Stirling | 31.25 |
| University of Strathclyde | 69.43 |
| University of the Highlands and Islands | 18.56 |
| University of the West of Scotland | 50.40 |
| Sector total | 818.19 |

University student numbers 2010-11

Headcount

Full-time

172,435

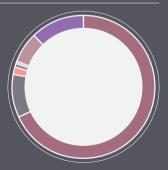
Part-time

81,393

Students by domicile 2010-11

- Scottish 174,658
- English 25,022
- Northern Irish 4,614
- Welsh **761**
- Channel Islands/Isle of Man 237
- European Union 17,461
- Non-EU/International 31,075

Total 253,828



Students by gender 2010-11

Full-time



Part-time



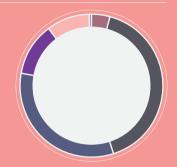
Students by age 2010-11

Full-time



- **18-20 70.709**
- **21-24 56,673**
- **25-29 20,866**
- 30 and over **16.86**1
- Age unknown 2

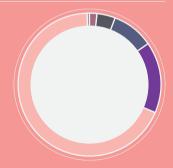
Total 172.435



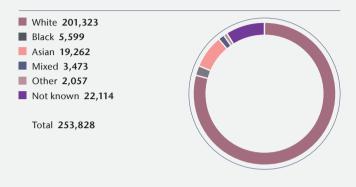
Part-time

- Under 18 1,533
- **18-20 3.262**
- **21-24 7,887**
- 25-29 13,044
- 30 and over **55,620**
- Age unknown 47

Total 81,393



Students by ethnicity 2010-11



Students who have disclosed a disability 2010-11





You can do more on the Scottish Funding Council's website: www.sfc.ac.uk

Visit today to register for updates, set up a personalised home page and browse our latest content.

Scottish Funding Council

Donaldson House 97 Haymarket Terrace Edinburgh EH12 5HD

t 0131 313 6500 f 0131 313 6501

www.sfc.ac.uk

ISBN 978-1-899911-98-1

March 2012