Official Statistics Release

Policy area:	Local authority children's services inspections and outcomes: Safeguarding and looked after children inspections
Theme:	Education, children's services and skills
Published on:	27 September 2012
Coverage:	England
Period covered:	01 June 2009 – 31 July 2012
Status:	FINAL
Issued by:	Office for Standards in Education, Children's Services and Skills (Ofsted) 125 Kingsway London WC2B 6SE
Responsible director:	John Goldup
Statistician:	Adam King
Public enquiries:	enquiries@ofsted.gov.uk
Press enquiries:	pressenquiries@ofsted.gov.uk
Link to official statistics release web page:	http://www.ofsted.gov.uk/resources/official-statistics-local-authority-childrens-services-inspections-and-outcomes
Publication medium:	Ofsted website
Publication frequency:	Quarterly



Introduction

This official statistics release reports on the outcomes of local authority children's services inspections that have taken place under the Children Act 2004 and which have subsequently been published.

This report includes findings from all inspections that have taken place under the safeguarding and looked after children inspection framework, with fieldwork being between June 2009 and July 2012. The report does not follow the usual quarterly period (April to June) because this completes the cycle of inspections under this framework. This will be the last time these inspections are included in this release.

Ofsted recently undertook a review of the effectiveness of this and other official statistics releases to ensure they are fit for purpose and meeting user needs. This consultation is now closed but a response to the comments and suggestions received will be published in the near future.

A new framework of inspections of the arrangements to protect children began in May 2012 and findings from this framework will be reported in a new report in December 2012.

Contents

Introduction	2
Key findings	3
Methodology	
Additional information	
Chart 1: Overall judgements for safeguarding and services for looked after children inspections	
taking place between 1 June 2009 and 31 July 2012 (percentages)	. 6
Table 1: Overall effectiveness and Capacity to improve grades for safeguarding and services for	
looked after children inspections carried out between 1 June 2009 and 31 July 2012	7
Table 2: Overall effectiveness grades for safeguarding and services for looked after children	
inspections carried out between 1 June 2009 and 31 July 2012, by local authority	8
Chart 2: Judgements given for safeguarding inspections between November 2010 and July	
2012	. 12
Chart 3: Judgements given for services for looked after children inspections between November	
2010 and July 2012	. 12
Glossary	. 13



Key findings

Safeguarding and looked after children inspections since June 2009

- The first inspection under this framework took place in June 2009 and the final
 inspection took place in July 2012. There were a total of 160 inspections of safeguarding
 (including eight re-inspections) and 153 inspections of services for looked after children
 (including two re-inspections). There was no inspection of Isles of Scilly's looked after
 children services¹. (Tables 1 and 2)
- Of the 152 local authorities inspected, five were outstanding for safeguarding (3%), 57 were good (38%), 66 were adequate (43%) and 24 were inadequate (16%). (Table 2)
- There were eight re-inspections of safeguarding. Six local authorities improved from inadequate to adequate but two remained inadequate. (Table 2)
- Of the 152 local authorities inspected for their services for looked after children, two were outstanding (1%), 79 were good (52%), 67 were adequate (44%) and three were inadequate (2%). (Table 2)
- There were two re-inspections of services for looked after children. One local authority improved from inadequate to adequate and one was adequate for both inspections. (Table 2)
- The safeguarding and looked after children inspection framework was revised on 1
 November 2010, streamlining the number of sub-judgements. As the two inspection
 frameworks are not comparable, detail about the sub-judgements are included only for
 those taking place within the revised framework.
- Of the 116 inspections of safeguarding that have taken place under the revised framework, 19% were outstanding for *Ambition and prioritisation*, 16% were outstanding for *Partnership working* and 16% were outstanding for *Capacity to improve*. The most common sub-judgements found to be inadequate were *Quality of provision* (13%) and *Performance management and quality assurance* (11%). These were also the most common sub-judgements found to be adequate. (Chart 2)
- Of the 109 inspections of services for looked after children that have taken place under the revised framework, 17% of local authorities were outstanding for *Ambition and prioritisation* and for the looked after children outcome *Making a positive contribution*. A further 16% were outstanding for *Capacity to improve*. By far the most likely subjudgement to be inadequate was *Being healthy* at 15%, followed by *Achieving economic well-being* at 7%. (Chart 3)

_

¹ Although the Isles of Scilly has policies and arrangements in place it did not have any looked after children so Ofsted was unable to undertake an inspection of the effectiveness of the service in improving outcomes for children.



Safeguarding inspections between 1 April 2012 and 31 July 2012

- There were 33 inspections of safeguarding between 1 April 2012 and 31 July 2012 that have subsequently been published. Of these, one was outstanding for *Overall effectiveness* while six were inadequate. Thirteen were good and thirteen were adequate. (Tables 1 and 3)
- Six local authorities were inadequate for *Overall effectiveness* in the last quarter. Of these, all six were inadequate for *Performance management and quality assurance* and *Quality of provision*. Over the period since November 2010, when the revised framework was introduced, these have been the sub-judgements that are most likely to be inadequate. (Tables 3 and 4)

Services for looked after children inspections between 1 April 2012 and 31 July 2012

- Between 1 April 2012 and 31 July 2012, there were 32 inspections of services for looked after children. Of those inspected, two authorities were outstanding for *Overall effectiveness*, 16 were good, and 14 were adequate. No local authorities were inadequate. (Tables 5 and 6)
- During the period between 1 April 2012 and 31 July 2012 no local authorities were found to be inadequate for overall effectiveness of services for looked after children.



Methodology

- There have been revisions to the inspection framework over the period since June 2009 and these are reflected in the relevant table footnotes. For a more detailed explanation, please see the official statistics published on 29 September 2011: www.ofsted.gov.uk/resources/official-statistics-local-authority-childrens-services-inspectionsand-outcomes
- 2. Full inspections of safeguarding and of looked after children are run on a three-year cycle, so that by the end of the three year period, which ended in July 2012, all 152 local authorities had been inspected at least once.
- 3. Eight safeguarding and looked after children inspections took place in July 2012. Although these are outside of the data period covered by this report (up to 30 June 2012) they have been included in this publication as they signify the end of this framework of inspections. A new framework of Inspections of the arrangements to protect children began in May 2012.
- 4. For more information on how Ofsted regulates and inspects children's social care, please go to the Ofsted website: www.ofsted.gov.uk/Ofsted-home/Forms-and-guidance/Browse-all-by/Care-and-local-services/Children-s-social-care

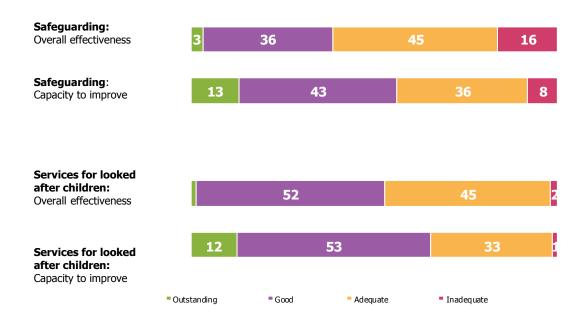
Additional information

All the tables and charts shown in this release, along with additional analysis at regional and local authority level, are available in Excel format on the Ofsted website in the same location as this document. Underlying data are also available in Excel and comma separated values (.csv) formats.

The selected tables and charts included below are numbered according to the accompanying excel workbook.



Chart 1: Overall judgements for safeguarding and services for looked after children inspections taking place between 1 June 2009 and 31 July 2012 (percentages)¹



^{1.} The final safeguarding and looked after inspection took place in July 2012. There have been a total of 160 inspections, including two full re-inspections and six re-inspections of safeguarding services only.



Table 1: Overall effectiveness and Capacity to improve grades¹ for safeguarding and services for looked after children inspections carried out between 1 June 2009 and 31 July 2012^{2,3}

Number

	Safeguar	ding	Services for Looked After Children		
	Overall effectiveness	Capacity to improve	Overall effectiveness	Capacity to improve	
Outstanding	5	21	2	19	
Good	57	69	79	81	
Adequate	72	57	69	51	
Inadequate Total	26	13	3	2	
inspections	160	160	153	153	

Source: Ofsted inspections

- 1. Local authorities were given the following grades for the judgements shown:
- 1 Outstanding, 2 Good, 3 Adequate and 4 Inadequate.
- 2. Announced inspections of safeguarding and services for looked after children ran on a three-year cycle. The first inspections took place in June 2009 and the last inspection took place during July 2012.
- 3. As at 31 July 2012, there had been 160 inspections of safeguarding and 153 inspections of looked after children's services completed. This included two full re-inspections and six re-inspections of safeguarding only. Over the whole period 151 local authorities have been inspected for both service areas.



Table 2: Overall effectiveness and Capacity to improve grades¹ for safeguarding and services for looked after children inspections carried out between 1 June 2009 and 31 July 2012²,³, by local authority

		Safeguar	ding	Services for Looked After Children		
Local Authority	Publication date	Overall effectiveness	Capacity to improve	Overall effectiveness	Capacity to improve	
Barking and Dagenham ⁴	27/07/2012	2	2	3	3	
Barnet	24/02/2012	2	2	2	2	
Barnsley ⁴	10/08/2012	4	3	3	3	
Bath & North East Somerset	24/02/2012	3	3	2	2	
Bedford Borough	09/03/2012	3	3	3	3	
Bexley ⁴	24/08/2012	4	3	2	2	
Birmingham	16/07/2010	4	4	3	3	
Blackburn with Darwen	09/03/2012	2	2	2	2	
Blackpool	04/12/2009	3	3	2	2	
Bolton	23/03/2012	2	2	2	2	
Bournemouth	08/04/2011	2	2	2	2	
Bracknell Forest	16/12/2011	2	2	2	2	
Bradford ⁴	27/06/2012	2	2	2	2	
Brent	18/11/2011	3	3	3	2	
Brighton & Hove	12/05/2011	3	2	3	2	
Bristol	24/05/2010	2	2	2	2	
Bromley	24/05/2010	3	3	3	3	
Buckinghamshire	24/03/2010	2	2	2	2	
Bury ⁴	13/06/2012	3	3	3	2	
Calderdale	26/02/2012	4	3	3	3	
Cambridgeshire	23/10/2009	3	3	3	2	
Camden	10/04/2012	2	2	2	2	
Central Bedfordshire	10/04/2012	2	2	3	3	
Cheshire East	12/08/2011	3	3	3	3	
Cheshire West and Chester	10/12/2010	4	4	3	3	
City of London	17/04/2012	2	2	2	2	
Cornwall	23/10/2009	4	4	4	4	
Cornwall (Re-inspection)	25/02/2011	4	3	3	3	
Coventry	12/05/2011	2	2	3	2	
Croydon ⁴	28/06/2012	3	2	3	2	
Cumbria ⁴	29/05/2012	4	3	3	3	
Darlington	04/01/2012	3	3	3	3	
Derby City	27/06/2011	3	3	3	3	
Derbyshire	06/05/2011	2	2	2	2	
Devon	07/08/2009	3	3	2	2	
Doncaster	12/05/2011	3	3	3	3	
Dorset	28/10/2011	2	2	2	2	
Dudley	25/01/2012	3	2	2	2	
Durham	25/01/2012	1	1	2	1	
Ealing	27/06/2011	2	1	2	1	
East Riding of Yorkshire	16/12/2011	3	2	2	2	
East Sussex	24/01/2011	2	2	2	1	



Enfield	21/06/2010	2	2	2	2
Essex	06/08/2010	4	3	3	2
Essex (Re-inspection)	29/09/2011	3	3		
Gateshead	11/03/2011	3	3	3	3
Gloucestershire Gloucestershire (Re-	24/01/2011	4	3	3	3
inspection)	05/03/2012	3	2		
Greenwich	06/08/2010	3	3	3	2
Hackney ⁴	10/07/2012	2	1	2	2
Halton	25/03/2011	2	1	2	1
Hammersmith & Fulham	22/07/2011	2	1	2	1
Hampshire	12/08/2011	2	1	2	1
Haringey	25/02/2011	3	2	3	2
Harrow ⁴	27/06/2012	3	3	3	2
Hartlepool	16/07/2010	2	2	2	2
Havering	28/10/2011	3	3	3	3
Herefordshire	22/10/2010	3	3	2	2
Hertfordshire	19/11/2010	3	3	3	3
Hillingdon	04/12/2009	2	2	2	2
Hounslow	06/11/2009	2	2	2	2
Isle of Wight	18/10/2010	3	3	3	3
Isles of Scilly ⁴	03/07/2012	2	2	N/A	N/A
Islington	09/03/2012	2	1	2	1
Kensington and Chelsea ⁴	29/05/2012	2	2	2	2
Kent	19/11/2010	4	4	4	3
Kingston on Thames ⁴	10/07/2012	4	3	3	3
Kingston upon Hull	12/08/2011	3	2	3	3
Kirklees	18/11/2011	2	2	2	2
Knowsley	12/03/2010	2	1	2	1
Lambeth ⁴	29/05/2012	1	1	1	1
Lancashire	09/03/2012	2	2	2	1
Leeds	07/01/2010	4	3	3	3
Leeds (Re-inspection)	15/09/2011	3	2		
Leicester City	25/01/2012	3	2	2	2
Leicestershire	14/05/2012	3	2	2	2
Lewisham	23/03/2012	1	1	2	1
Lincolnshire	21/06/2010	1	1	2	1
Liverpool	08/04/2011	2	2	2	2
Luton	24/04/2012	2	2	3	2
Manchester	17/12/2010	3	2	3	2
Medway	18/11/2011	3	3	3	3
Merton	24/02/2012	2	2	2	2
Middlesbrough	22/07/2011	3	2	3	3
Milton Keynes ⁴	24/08/2012	3	2	3	2
Newcastle upon Tyne	09/03/2012	2	2	2	2
Newham	25/01/2012	3	3	3	3
Norfolk	22/07/2011	3	3	3	3
North East Lincolnshire ⁴	27/06/2012	3	3	2	2
North Lincolnshire ⁴	13/06/2012	2	1	1	1
North Somerset ⁴	24/08/2012	3	2	2	2
North Tyneside	08/05/2012	2	1	2	1
North Yorkshire	23/10/2009	3	3	2	2
Northamptonshire	06/05/2011	3	3	3	3
•	•				



	umberland	14/05/2012	1	1	2	1
	ngham City	24/01/2011	2	2	2	2
	nghamshire nghamshire (Re-	21/05/2010	4	4	3	2
inspec		22/09/2011	3	2		
Oldha		24/02/2012	2	1	2	1
Oxford	dshire	06/05/2011	2	2	2	2
	oorough	21/05/2010	4	3	2	2
	porough (Re-inspection)	06/09/2011	4	4	_	_
Plymo	, ,	21/05/2010	2	2	2	2
Poole		16/12/2011	2	2	2	2
Portsn		27/06/2011	3	2	2	2
Readi		23/03/2012	3	3	3	3
Redbr	-	05/03/2010	3	3	3	3
	ar and Cleveland ⁴	10/07/2012	3	2	2	2
	nond Upon Thames	14/05/2012	2	2	2	2
Rochd	•	06/08/2010	3	3	3	3
Rothe		27/08/2010	3	3	3	3
Rutlar			3	3	2	2
Salfor		18/11/2011	3 4	3 4	3	3
Sandy	_	21/06/2010	4	4	3	3
		13/01/2010				
Seftor Sheffi		27/06/2011	3	2	2	2
		16/11/2010	3	2	3	2
Shrop		25/03/2011	3	3	2	2
Slough		01/06/2011	4	4	3	3
Solihu		13/01/2012	3	2	3	2
Some		13/06/2012	3	3	3	3
	Gloucestershire ⁴	10/08/2012	3	3	3	4
	Tyneside ⁴	15/06/2012	3	2	2	2
	ampton ⁴	13/06/2012	3	3	3	3
South		27/07/2012	2	1	2	2
South		10/07/2012	2	1	2	2
St Hel	lens⁴	10/08/2012	2	2	2	2
Ctaffo	ordshire	07/08/2009	3	ว	3	2
		23/03/2012	3	2 2	3	3
Stock	port ton-on-Tees	23/03/2012		3		2 2
	-on-Trent		3 3	3 2	2 3	2
Suffoll		12/08/2011	3	2	3	
		10/12/2010				3
Sunde		10/04/2012	2	2	2	2
Surrey	•	18/10/2010	3	3	3	3
Suttor		29/05/2012	4	3	3	3
Swind		07/01/2010	2	1	2	2
Tames		14/05/2012	3	2	2	2
	d and Wrekin ⁴	10/08/2012	3	3	3	3
Thurro		27/07/2012	2	2	2	2
Torba		22/10/2010	4	4	3	3
	r Hamlets ⁴	27/07/2012	2	1	2	1
Traffo		24/05/2010	2	2	2	2
Wakef		26/01/2011	3	3	2	2
Walsa		31/07/2012	4	4	3	3
Walth	am Forest	28/10/2011	3	3	4	3



Wandsworth ⁴	27/06/2012	2	1	2	1
Warrington	06/11/2009	4	4	3	3
Warrington (Re-inspection)	25/02/2011	3	3	3	3
Warwickshire	16/12/2011	2	2	2	2
West Berkshire ⁴	24/08/2012	3	2	2	2
West Sussex	17/12/2010	4	4	3	3
Westminster	28/10/2011	2	2	2	2
Wigan⁴	10/07/2012	2	2	2	2
Wiltshire	24/04/2012	4	3	3	2
Windsor and Maidenhead	30/04/2012	3	3	3	3
Wirral	11/03/2011	2	2	2	2
Wokingham	27/08/2010	3	3	3	3
Wolverhampton	22/07/2011	3	2	2	2
Worcestershire	12/11/2010	4	3	3	3
Worcestershire (Re-	22/04/2012		-		
inspection)	23/04/2012	3	3		
York	14/05/2012	2	1	2	1

Source: Ofsted inspections

^{1.} Local authorities were given the following grades for the judgements shown: 1 Outstanding, 2 Good, 3 Adequate and 4 Inadequate.

^{2.} Announced inspections of safeguarding and services for looked after children run on a three-year cycle. The first inspections took place in June 2009 and the last inspection took place during July 2012. As at 31 July 2012, there had been 160 inspections of safeguarding and looked after children's services completed, including two full inspections and six reinspections of safeguarding only. Over the whole period all 151 local authorities have been inspected for both service areas.

^{3.} The framework for the safeguarding and the looked after children inspections was reviewed during the three-year inspection cycle and a revised framework, incorporating minor changes, was introduced in November 2010. The first inspections took place under the revised framework from week beginning 27 November 2010. The judgements for *Overall effectiveness* and *Capacity to improve* are comparable and judgements for both inspection frameworks are therefore included in the table.

^{4.} Inspection took place between 1 April 2012 to 31 July 2012. There was no inspection of services for looked after children for Isles of Scilly.



Chart 2: Judgements given for safeguarding inspections between November 2010 and July 2012 (percentages)

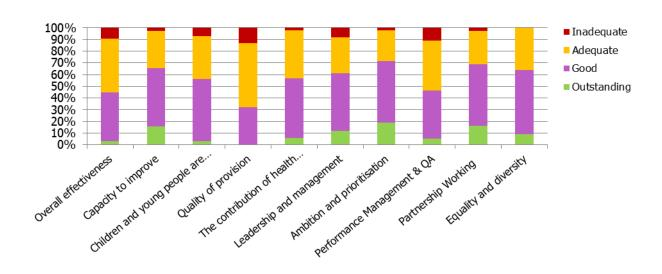
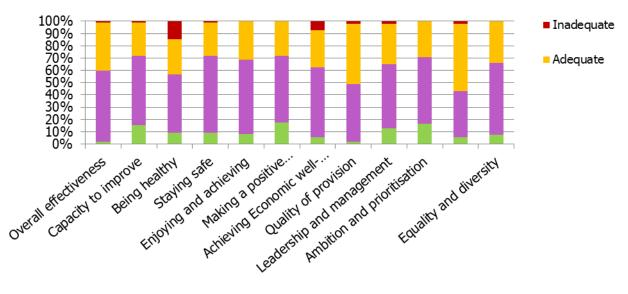


Chart 3: Judgements given for inspections of services for looked after children between November 2010 and July 2012 (percentages)





Glossary

Safeguarding and looked after children inspections

The full inspections of safeguarding and looked after children are run on a three-year cycle. The first inspection took place in June 2009 and the last inspection took place in July 2012. At the end of the three year period all 152 local authorities had have been inspected at least once.

There were six re-inspections of safeguarding and two re-inspections of services for looked after children over the period. The safeguarding and LAC inspections focus on the quality of services and outcomes for children.

© Crown copyright

You may re-use this information (not including logos) free of charge in any format or medium, under the terms of the Open Government Licence. To view this licence, visit http://www.nationalarchives.gov.uk/doc/open-government-licence/ or write to the Information Policy Team, The National Archives, Kew, London, TW9 4DU or e-mail: psi@nationalarchives.gsi.gov.uk.