

#### Success rate and minimum standards example report layouts

Date of issue 13 November 2014

#### Purpose of document

1. This document provides example report layouts for the 2013/14 Apprenticeship qualification success rate and minimum standards reports. The document also contains the format of the data file that will accompany the reports.

mnyDat

#### Overview of the report contents

- 2. The 2013/14 Apprenticeship qualification success rate reports and minimum standards reports will be output in four separate .pdf files.
  - Report file 1 will contain qualification success rate and framework reports based on the overall success rate measure, reports 1, -13.
  - Report file 2 will contain regional and local authority information based on the overall success rate measure, reports 14 - 16.
  - Report file 3 will contain qualification success rate and framework reports based on the timely success rate measure, reports 17 28.
  - Report file 4 will contain qualification success rate information for the Large Employer Outcome Pilot, report 29.
- 3. A Microsoft Excel data file will accompany the reports. The data file will contain details of each framework included in the success rate calculations. It also contains details of frameworks the are excluded from the success rate calculations because they are not funded ('Funded' is set to 0).

#### Points to note about the report layouts

. The reports contain dummy data and the values in total lines are not the sum of the individual lines.

- 5. A report will not be output if there is no data for the provider, For example, the Large Employer Outcome Pilot report (report 29) is not produced if the provider has no LEOP provision.
- 6. Minimum standards reporting is incorporated into the qualification success rate reports.

- 7. Where the 'Percentage All Age Leavers Below MS Threshold' cell in the headline report is coloured red this indicates that amount of under-performing provision is greater than the minimum standards tolerance.
- 8. Where the 'Leavers' and 'Success Rate' cells on report 12 are coloured red this indicates that the qualification success rate for a framework is below the minimum standards threshold.
- 9. The minimum standards thresholds and tolerances will be published at a later date.
- 10. Suppression and rounding is applied to provider group and national values to protect the possible identification of individuals and to control the rigour of the statistics reported.
  - a) If the number of leavers is less than 30 the value is replaced with a dash (-)
  - b) The number of leavers values are rounded to the nearest 10
- ers is lé contains contains contains contains contains contains contains contains contains c) When calculating the success rate, if the number of leavers is less than 5 then the success

Skills Funding Agency	Apprenticeship Qualification Success Rates 2	2013/14	
Provider:	EXAMPLE PROVIDER	UKPRN:	99999999
Organisation Type:	General FE College Incl Tertiary	UPIN:	100001
Provider Group:	General FE College and Tertiary College		

#### Qualification Success Rate and Minimum Standards **Reports**

### for the Overall Qualification Success Rate u contains

#### **Reports:**

- 1. Headline Performance
- 2. Qualification Success Rates by Apprenticeship Level and Age
- 3. Qualification Success Rates by Age and Apprenticeship Level
- 4. Qualification Success Rates by Sector Subject Area
- 5. Qualification Success Rates by Sector Subject Area, Apprenticeship Level and Age
- 6. Qualification Success Rates by Sector Subject Area, Age and Apprenticeship Level
- 7. Qualification Success Rates by Ethnicity and Apprenticeship Level
- 8. Qualification Success Rates by Gender and Apprenticeship Level
- 9. Qualification Success Rates by Learning Difficulties/Disabilities
- 10. Qualification Success Rates by Disability
- 11. Qualification Success Rates by Learning Difficulty
- 12. Qualification Success Rates by Apprenticeship Framework and Apprenticeship Level
- 13. Qualification Success Rates by Apprenticeship Framework and Age



The data relating to the National Qualification Success Rate is for the internal use of the provider only. This data cannot be published or shared outside the provider until after the publication of the Statistical First Release in January 2015

Skills Funding Agency	Apprenticeship Qualification Success Rates 2	2013/14	
Provider:	EXAMPLE PROVIDER	UKPRN:	999999999
Organisation Type:	General FE College Incl Tertiary	UPIN:	100001
Provider Group:	General FE College and Tertiary College		

1. Headline Performance

#### **Qualification Success Rate Summary - Overall**

	Pro		1	1	
		ovider Full Yea	ar	Provider Group	National
	2011/12	2012/13	2013/14	2013/14	2013/14
Leavers	3,473	3,360	3,518		
Success Rate	91.1%	76.1%	79.1%		$\sim$
Leavers	3,473	3,360	3,518		
Success Rate	91.1%	76.1%	79.1%		*
Leavers	3,473	3,360	3,518	$\sim$	
Success Rate	91.1%	76.1%	79.1%	$\mathbf{\nabla}$	
Leavers	3,473	3,360	3,518		
Success Rate	91.1%	76.1%	79.1%		
uccess Rate Su	mmary - Tin	nely	ontio.		
	Success Rate Leavers Success Rate Leavers Success Rate Leavers Success Rate	Leavers3,473Success Rate91.1%Leavers3,473Success Rate91.1%Leavers3,473Success Rate91.1%Leavers3,473Success Rate91.1%Leavers3,473Success Rate91.1%	Leavers         3,473         3,360           Success Rate         91.1%         76.1%           Leavers         3,473         3,360	Leavers         3,473         3,360         3,518           Success Rate         91.1%         76.1%         79.1%           Leavers         3,473         3,360         3,518           Success Rate         91.1%         76.1%         79.1%           Leavers         3,473         3,360         3,518           Success Rate         91.1%         76.1%         79.1%           Leavers         3,473         3,360         3,518           Success Rate         91.1%         76.1%         79.1%           Leavers         3,473         3,360         3,518           Success Rate         91.1%         76.1%         79.1%	Leavers       3,473       3,360       3,518         Success Rate       91.1%       76.1%       79.1%         Leavers       3,473       3,360       3,518         Success Rate       91.1%       76.1%       79.1%         Leavers       3,473       3,360       3,518         Success Rate       91.1%       76.1%       79.1%         Leavers       3,473       3,360       3,518         Success Rate       91.1%       76.1%       79.1%         Leavers       3,473       3,360       3,518         Success Rate       91.1%       76.1%       79.1%         Leavers       3,473       3,360       3,518         Success Rate       91.1%       76.1%       79.1%

#### Qualification Success Rate Summary - Timely

				<b></b> .		
		Pg	ovider Full Ye	Timely ar	Provider Group	National
		2011/12	2012/13	2013/14	2013/14	2013/14
16-18	Leavers	3,473	3,360	3,518		
	Success Rate	91.1%	76.1%	79.1%		
19-23	Leavers	3,473	3,360	3,518		
	Success Rate	91.1%	76.1%	79.1%		
24+	Leavers	3,473	3,360	3,518		
	Success Rate	91.1%	76.1%	79.1%		
Total	Leavers	3,473	3,360	3,518		
	Success Rate	91.1%	76.1%	79.1%		

	Total	Leavers		3,47	5 3,300	3,510	1	
		Success Ra	ate	91.1%	<b>76.1%</b>	79.1%		
Minimum	n Stan	dards Sur	nmary -	Overall				
					Overall			
$\mathbf{V}$		All Age Leavers 2013/14	All Age O Success 2013/1	Rate Be	All Age Leaver low MS Thresh 2013/14		All Age Leavers w MS Thresho 2013/14	
		123	56.9%	6	60		48.8%	

AgencyProvider:EXAMPLE PROVIDEROrganisation Type:General FE College Incl TertiaryProvider Group:General FE College and Tertiary College

**Skills Funding** 

UKPRN: 999999999 UPIN: 100001

2. Qualification Success Rates by Apprenticeship Level and Age

					Overall		
			Prov	/ider Full Y	′ear	Provider Group	National
			2011/12	2012/13	2013/14	2013/14	2013/14
Intermediate	16-18	Leavers	19	19	19		3
		Success Rate	52.6%	52.6%	52.6%		ç
	19-23	Leavers	19	19	19	0.0	
		Success Rate	52.6%	52.6%	52.6%	$\mathbf{N}$	
	24+	Leavers	19	19	19	4	
		Success Rate	52.6%	52.6%	52.6%	,	
	Total	Leavers	19	19	19		
		Success Rate	52.6%	52.6%	52.6%		
		Leavers Below MS Threshold			18		
		% Leavers Below MS Threshold			1.4%		
Advanced	16-18	Leavers	19	19	19		
		Success Rate	52.6%	52.6%	52.6%		
	19-23	Leavers	19	19	19		
		Success Rate	52.6%	52.6%	52.6%		
	24+	Leavers	19	19	19		
		Success Rate	52.6%	52.6%	52.6%		
	Total	Leavers	19	19	300		
		Success Rate	52.6%	52.6%	52.6%		
		Leavers Below MS Threshold			189		
		% Leavers Below MS Threshold			8.9%		
Higher	16-18	Leavers	19	19	19		
		Success Rate	52.6%	52.6%	52.6%		
	19-23	Leavers	19	19	19		
		Success Rate	52.6%	52.6%	52.6%		
	24+	Leavers	19	19	19		
	. 0	Success Rate	52.6%	52.6%	52.6%		
	Total	Leavers	19	19	19		
		Success Rate	52.6%	52.6%	52.6%		
		Leavers Below MS Threshold			5		
		% Leavers Below MS Threshold			0.3%		
Total	-	Leavers	19	19	300		
		Success Rate	52.6%	52.6%	52.6%		
		Leavers Below MS Threshold			189		
		% Leavers Below MS Threshold			8.9%		

AgencyProvider:EXAMPLE PROVIDEROrganisation Type:General FE College Incl TertiaryProvider Group:General FE College and Tertiary College

**Skills Funding** 

UKPRN: 999999999 UPIN: 100001

3. Qualification Success Rates by Age and Apprenticeship Level

					Overall		
			Pro	vider Full Y	′ear	Provider Group	National
			2011/12	2012/13	2013/14	2013/14	2013/14
16-18	Intermediate	Leavers	19	19	19		$\mathbf{\nabla}$
		Success Rate	52.6%	52.6%	52.6%		
	Advanced	Leavers	19	19	19	0	
		Success Rate	52.6%	52.6%	52.6%		
	Higher	Leavers	19	19	19	4	
		Success Rate	52.6%	52.6%	52.6%		
	Total	Leavers	19	19	19		
		Success Rate	52.6%	52.6%	52.6%		
		Leavers Below MS Threshold			18		
19-23	Intermediate	Leavers	19		19		
		Success Rate	52.6%	52.6%	52.6%		
	Advanced	Leavers	19	19	19		
		Success Rate	52.6%	52.6%	52.6%		
	Higher	Leavers	19	19	19		
		Success Rate	52.6%	52.6%	52.6%		
	Total	Leavers	19	19	300		
		Success Rate	52.6%	52.6%	52.6%		
		Leavers Below MS Threshold			189		
24+	Intermediate	Leavers	19	19	19		
		Success Rate	52.6%	52.6%	52.6%		
	Advanced	Leavers	19	19	19		
		Success Rate	52.6%	52.6%	52.6%		
	Higher	Leavers	19	19	19		
		Success Rate	52.6%	52.6%	52.6%		
	Total	Leavers	19	19	19		
		Success Rate	52.6%	52.6%	52.6%		
		Leavers Below MS Threshold			5		

Example

## Apprenticeship Qualification Success Rates 2013/14<br/>AgencyProvider:EXAMPLE PROVIDERUKPRN:Organisation Type:General FE College Incl Tertiary CollegeUPIN:Provider Group:General FE College and Tertiary CollegeUFIN:

I: 999999999 100001

#### 4. Qualification Success Rates by Sector Subject Area

				Overall		
		Pro	ovider Full Ye	ar	Provider Group	National
		2011/12	2012/13	2013/14	2013/14	2013/14
01 - Health, Public Services and Care	Leavers	19	19	19		
	Success Rate	52.6%	52.6%	52.6%	×	0
	Leavers Below MS Threshold			5		
02 - Science and Mathematics	Leavers	19	19	19	$\sim$	
	Success Rate	52.6%	52.6%	52.6%		
	Leavers Below MS Threshold			5	I I	
	Leavers	19	19	19		
03 - Agriculture, Horticulture and Animal Care	Success Rate	52.6%	52.6%	52.6%		
	Leavers Below MS Threshold			5		
04 - Engineering and Manufacturing Technologies	Leavers	19	19	19		
	Success Rate	52.6%	<b>C5</b> 2.6%	52.6%		
	Leavers Below MS Threshold		~	5		
05 - Construction, Planning and the Built Environment	Leavers	19	19	19		
	Success Rate	52.6%	52.6%	52.6%		
	Leavers Below MS Threshold			5		•
06 - Information and Communication Technology	Leavers	19	19	19		
	Success Rate	52.6%	52.6%	52.6%		
	Leavers Below MS Threshold			5		
07 - Retail and Commercial Enterprise	Leavers	19	19	19		
	Success Rate	52.6%	52.6%	52.6%		
	Leavers Below MS Threshold			5		•
08 - Leisure, Travel and Tourism	Leavers	19	19	19		
	Success Rate	52.6%	52.6%	52.6%		
	Leavers Below MS Threshold			5		•
09 - Arts, Media and Publishing	Leavers	19	19	19		
	Success Rate	52.6%	52.6%	52.6%		
$\sim^{\circ}$	Leavers Below MS Threshold			5		•
13 - Education and Training	Leavers	19	19	19		
	Success Rate	52.6%	52.6%	52.6%		
No	Leavers Below MS Threshold			5		
15 - Business, Administration and Law	Leavers	19	19	19		
	Success Rate	52.6%	52.6%	52.6%		
	Leavers Below MS Threshold			5	·	•

There is not a grand total for all Sector Subject Areas.

Skills Funding Agency	Apprenticeship Qualification Success Rates 2	2013/14	
Provider:	EXAMPLE PROVIDER	UKPRN:	999999999
Organisation Type:	General FE College Incl Tertiary	UPIN:	100001
Provider Group:	General FE College and Tertiary College		

5. Qualification Success Rates by Sector Subject Area and Apprenticeship Level

					Overa	II	
			Pro	vider Full Y	ear	Provider Group	National
			2011/12	2012/13	2013/14	2013/14	2013/14
1 Health, Public Service and Care						×	<u>&gt;</u>
1.3 Health and Social Care	Intermediate	Leavers	19	19	19		
		Success Rate	52.6%	52.6%	52.6%	$\cap$	
	Advanced	Leavers	19	19	489		
		Success Rate	52.6%	52.6%	52.6%		
	Higher	Leavers	19	19	489	•	
		Success Rate	52.6%	52.6%	52.6%		
	Total	Leavers	19	19	19		
		Success Rate	52.6%	52.6%	52.6%		
1.5. Child Development and Well Being	Intermediate	Leavers	19	19	19		
		Success Rate	52.6%	52.6%	52.6%		
	Advanced	Leavers	19	19	489		
		Success Rate	52.6%	52.6%	52.6%		
	Higher	Leavers	19	19	489		
		Success Rate	52.6%	52.6%	52.6%		
	Total	Leavers	19	19	19		
		Success Rate	52.6%	52.6%	52.6%		
1 Health, Public Service and Care Total	Intermediate	Leavers	19	19	19		
		Success Rate	52.6%	52.6%	52.6%		
	Advanced	Leavers	19	19	489		
		Success Rate	52.6%	52.6%	52.6%		
	Higher	Leavers	19	19	489		
		Success Rate	52.6%	52.6%	52.6%		
2 Science and Mathematics	$\sim$						
2.1 Science	Intermediate	Leavers	19	19	19		
2.1 Science		Success Rate	52.6%	52.6%	52.6%		
	Advanced	Leavers	19	19	489		
20.		Success Rate	52.6%	52.6%	52.6%		
× ·	Higher	Leavers	19	19	489		
		Success Rate	52.6%	52.6%	52.6%		
	Total	Leavers	19	19	19		
		Success Rate	52.6%	52.6%	52.6%		
2 Science and Mathematics Total	Intermediate	Leavers	19	19	19		
		Success Rate	52.6%	52.6%	52.6%		
	Advanced	Leavers	19	19	489		
		Success Rate	52.6%	52.6%	52.6%		
	Higher	Leavers	19	19	489		
		Success Rate	52.6%	52.6%	52.6%		

Skills Funding Agency	Apprenticeship Qualification Success Rates 2	2013/14	
Provider:	EXAMPLE PROVIDER	UKPRN:	99999999
Organisation Type:	General FE College Incl Tertiary	UPIN:	100001
Provider Group:	General FE College and Tertiary College		

6. Qualification Success Rates by Sector Subject Area and Age

					Overa	11	
			Pro	vider Full Y	ear	Provider Group	National
1 Health, Public Service and Care			2011/12	2012/13	2013/14	2013/14	2013/14
1.3 Health and Social Care	40.40		19	10	10		5
T.S Health and Social Care	16-18	Leavers		19	19	$\sim 0$	
	19-23	Success Rate	52.6% 19	52.6% 19	52.6% 489	$\mathbf{N}$	
	19-23	Leavers Success Rate	52.6%	52.6%	409 52.6%		
	24+		52.0% 19	52.0% 19	489		
	24+	Leavers	-				
	Total	Success Rate	52.6%	52.6% 19	5⊻.6% 19		
	TOLAI	Leavers Success Rate	52.6%	52.6%	52.6%		
1.5. Child Development and Well Being	16-18	Leavers	19	19	19		
1.5. Child Development and well being	10-10	Success Rate	52.6%	52.6%	52.6%		
	10.22		52.0 <i>%</i>	<u> </u>			
	19-23	Leavers Success Rate	52.6%	52.6%	489 52.6%		
	24+		52.0% 19	52.0% 19	52.0% 489		
	24+	Leavers	-	-			
	Total	Success Rate	52.6%	52.6% <b>19</b>	52.6% <b>19</b>		
	Total	Success Rate	52.6%	52.6%	52.6%		
1 Health, Public Service and Care Total	16-18	Leavers	19	19	19		
· · · · · · · · · · · · · · · · · · ·		Success Rate	52.6%	52.6%	52.6%		
	19-23	Leavers	19	19	489		
		Success Rate	52.6%	52.6%	52.6%		
	24+	Leavers	19	19	489	I	
		Success Rate	52.6%	52.6%	52.6%	I	
2 Science and Mathematics							
2.1 Science	16-18	Leavers	19	19	19		
		Success Rate	52.6%	52.6%	52.6%		
	19-23	Leavers	19	19	489		
201		Success Rate	52.6%	52.6%	52.6%		
Y-	24+	Leavers	19	19	489		
		Success Rate	52.6%	52.6%	52.6%		
	Total	Leavers	19	19	19		
		Success Rate	52.6%	52.6%	52.6%		
2 Science and Mathematics Total	16-18	Leavers	19	19	19		
		Success Rate	52.6%	52.6%	52.6%		
	19-23	Leavers	19	19	489		
		Success Rate	52.6%	52.6%	52.6%		
	24+	Leavers	19	19	489		
		Success Rate	52.6%	52.6%	52.6%		

Repeated for each Sector Subject Area Tier 1 and 2. There will not be a grand total for all Sector Subject Areas.

AgencyProvider:EXAMPLE PROVIDEROrganisation Type:General FE College Incl TertiaryProvider Group:General FE College and Tertiary College

**Skills Funding** 

UKPRN: 999999999 UPIN: 100001

7. Qualification Success Rates by Ethnicity and Apprenticeship Level

					Overall		
		-	Pr	ovider Full Ye	ar	Provider Group	Nationa
		-	2011/12	2012/13	2013/14	2013/14	2013/14
African	Intermediate	Leavers	19	19	19		5
		Success Rate	52.6%	52.6%	52.6%	0	N.
	Advanced	Leavers	19	19	19	0	
		Success Rate	52.6%	52.6%	52.6%		
	Higher	Leavers	19	19	19	$\sim$	
		Success Rate	52.6%	52.6%	52.6%	$\sim$	
	Total	Leavers	19	19	19		
		Success Rate	52.6%	52.6%	52.6%		
Arab	Intermediate	Leavers	19	19	19		
		Success Rate	52.6%	52.6%	52.6%		
-	Advanced	Leavers	19	19	19		
		Success Rate	52.6%	52.6%	52.6%		
	Higher	Leavers	19	19	19		
		Success Rate	52.6%	52.6%	52.6%		
	Total	Leavers	19	19	19		
		Success Rate	52.6%	52.6%	52.6%		
Bangladeshi	Intermediate	Leavers	19	19	19		
		Success Rate	52.6%	52.6%	52.6%		
	Advanced	Leavers	19	19	19		
		Success Rate	52.6%	52.6%	52.6%		
	Higher	Leavers	19	19	19		
	•	Success Rate	52.6%	52.6%	52.6%		
	Total	Leavers	19	19	19		
		Success Rate	52.6%	52.6%	52.6%		
Caribbean	Intermediate	Leavers	19	19	19		
	A QX	Success Rate	52.6%	52.6%	52.6%		
	Advanced	Leavers	19	19	19		
. 0		Success Rate	52.6%	52.6%	52.6%		
Le	Higher	Leavers	19	19	19		
N.		Success Rate	52.6%	52.6%	52.6%		
Example	Total	Leavers	19	19	19		
10		Success Rate	52.6%	52.6%	52.6%		

Repeated for each ethnicity. There will **not** be a grand total for all ethnicities.

# Apprenticeship Qualification Success Rates 2013/14AgencyProvider:EXAMPLE PROVIDERUKPRN:Organisation Type:General FE College Incl Tertiary CollegeUPIN:100001Provider Group:

#### 8. Qualification Success Rates by Gender and Apprenticeship Level

		]			Overall		
		-	Provider Full Year			Provider Group	National
		-	2011/12	2012/13	2013/14	2013/14	2013/14
Male	Intermediate	Leavers	19	19	19		5
		Success Rate	52.6%	52.6%	52.6%		2
	Advanced	Leavers	19	19	19		ア
		Success Rate	52.6%	52.6%	52.6%		
	Higher	Leavers	19	19	19	2	
		Success Rate	52.6%	52.6%	52.6%	$\sim$	
	Total	Leavers	19	19	19		
		Success Rate	52.6%	52.6%	52.6%		
Female	Intermediate	Leavers	19	19	19		
		Success Rate	52.6%	52.6%	52.6%		
	Advanced	Leavers	19	19	<b>7</b> 19		
		Success Rate	52.6%	52.6%	52.6%		
	Higher	Leavers	19	19	19		
		Success Rate	52.6%	52.6%	52.6%		
	Total	Leavers	19	19	19		
		Success Rate	52.6%	52.6%	52.6%		

example Report Lawouts

Skills Funding Agency	Apprenticeship Qualification Success Rates 2	2013/14	
Provider:	EXAMPLE PROVIDER	UKPRN:	999999999
Organisation Type:	General FE College Incl Tertiary	UPIN:	100001
Provider Group:	General FE College and Tertiary College		

#### 9. Qualification Success Rates by Learning Difficulties / Disabilities

				Overall		
		Provider Full Year			Provider Group	National
		2011/12	2012/13	2013/14	2013/14	2013/14
LLD - Yes	Leavers	19	19	19		0
	Success Rate	52.6%	52.6%	52.6%		
LLD - No	Leavers	19	19	19		7
	Success Rate	52.6%	52.6%	52.6%		
LLD - Unknown	Leavers	19	19	19	2	
	Success Rate	52.6%	52.6%	52.6%		

Example Report Layouts

Skills Funding Agency	Apprenticeship Qualification Success Rates 2	2013/14	
Provider:	EXAMPLE PROVIDER	UKPRN:	999999999
Organisation Type:	General FE College Incl Tertiary	UPIN:	100001
Provider Group:	General FE College and Tertiary College		

10. Qualification Success Rates by Disability

				Overall		
		Pro	ovider Full Ye	ar	Provider Group	Nationa
		2011/12	2012/13	2013/14	2013/14	2013/14
Aspergers syndrome	Leavers	19	19	19		
	Success Rate	52.6%	52.6%	52.6%		<u> </u>
Disability affecting mobility	Leavers	19	19	19		7
	Success Rate	52.6%	52.6%	52.6%		
Emotional/behavioural difficulties	Leavers	19	19	19	~	
	Success Rate	52.6%	52.6%	52.6%	$\langle \cdot \rangle$	
Hearing impairment	Leavers	19	19	-9		
	Success Rate	52.6%	52.6%	52.6%		
etc	Leavers	19	19	19		
	Success Rate	52.6%	52.6%	52.6%		
	X	sí.				
	will not be a grand t	S.				

Skills Funding Agency	Apprenticeship Qualification Success Rates 2	oprenticeship Qualification Success Rates 2013/14			
Provider:	EXAMPLE PROVIDER	UKPRN:	999999999		
Organisation Type:	General FE College Incl Tertiary	UPIN:	100001		
Provider Group:	General FE College and Tertiary College				

11. Qualification Success Rates by Learning Difficulty

				Overall		
		Pro	ovider Full Ye	ar	Provider Group	Nationa
		2011/12	2012/13	2013/14	2013/14	2013/14
Autism spectrum disorder	Leavers	19	19	19		$\mathbf{A}$
	Success Rate	52.6%	52.6%	52.6%		Nº
Dyscalculia	Leavers	19	19	19	~~~~~~~~~~~~~~~~~~~~~~~~~~~~~~~~~~~~~~~	7
	Success Rate	52.6%	52.6%	52.6%		
Dyslexia	Leavers	19	19	19	~	
	Success Rate	52.6%	52.6%	52.6%	$\langle \cdot \rangle$	
Moderate learning difficulty	Leavers	19	19	-19		
	Success Rate	52.6%	52.6%	52.6%		
etc	Leavers	19	19	19		
	Curana Data	52.6%	52.6%	52.6%		
	×	ۍ چ				
	Ity. There will not be a	s,				

Skills Funding Agency	Apprenticeship Qualification Success Rates	Apprenticeship Qualification Success Rates 2013/14					
Provider:	EXAMPLE PROVIDER	UKPRN:	99999999				
Organisation Type:	General FE College Incl Tertiary	UPIN:	100001				
Provider Group:	General FE College and Tertiary College						

12. Qualification Success Rates by Apprenticeship Framework and Apprenticeship Level

		[	Overall				
			Prov	ider Full Ye	ear	Provider Group	National
			2011/12	2012/13	2013/14	2013/14	2013/14
1 Health, Public Service and Care 1.3 Health and Social Care						X2	
473 - Health Clinical Healthcare Support	Intermediate	Leavers	19	19	19	7.0	
		Success Rate	52.6%	52.6%	52.6%		
	Advanced	Leavers	19	19	19		
		Success Rate	52.6%	52.6%	62.6%		
	Higher	Leavers	19	19	19		
		Success Rate	52.6%	52.6%	67.6%		
	Total	Leavers	19	19	19		
		Success Rate	52.6%	52.6%	52.6%		
478 - Health Allied Health Profession Support	Intermediate	Leavers	19	19	19		
		Success Rate	52.6%	52.6%	72.6%		
	Advanced	Leavers	19	19	19		
		Success Rate	52.6%	52.6%	51.4%		
	Higher	Leavers	19	19	19		
		Success Rate	52.6%	52.6%	58.6%		
	Total	Leavers	19	19	19		
		Success Rate	52.6%	52.6%	52.6%		
479 - Health Dental Nursing	Intermediate	Leavers	19	19	19		
		Success Rate	52.6%	52.6%	52.1%		
	Advanced	Leavers	19	19	19		
		Success Rate	52.6%	52.6%	62.6%		
	Higher	Leavers	19	19	19		
		Success Rate	52.6%	52.6%	48.0%		
X	Total	Leavers	19	19	19		
		Success Rate	52.6%	52.6%	52.6%		
.00							
505 - Sustainable Resource Management	Intermediate	Leavers	19	19	19		
$\sim$		Success Rate	52.6%	52.6%	72.6%		
	Advanced	Leavers	19	19	19		
		Success Rate	52.6%	52.6%	72.6%		
Å.	Higher	Leavers	19	19	19		
		Success Rate	52.6%	52.6%	72.6%		
	Total	Leavers	19	19	19		
		Success Rate	52.6%	52.6%	52.6%		

etc... for each framework.

There will not be grand totals for Sector Subject Area tier 1 or Sector Subject Area tier 2.

The 2013/14 leavers and success rate values are coloured red if the success rate of the framework falls below the minimum standard tolerance

Apprenticeship Qualification Success Rates 2013/14	
--	--

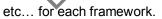
Agency Provider: EXAMPLE PROVIDER Organisation Type: General FE College Incl Tertiary Provider Group: General FE College and Tertiary College

**Skills Funding** 

**UKPRN:** 99999999 UPIN: 100001

13. Qualification Success Rates by Apprenticeship Framework and Age

					Overall		
			Prov	/ider Full Ye	ear	Provider Group	Nationa
			2011/12	2012/13	2013/14	2013/14	2013/14
1 Health, Public Service and Care 1.3 Health and Social Care						X2	
473 - Health Clinical Healthcare Support	16-18	Leavers	19	19	19	7.0	
		Success Rate	52.6%	52.6%	52.6%		
	19-23	Leavers	19	19	19		
		Success Rate	52.6%	52.6%	62.6%		
	24+	Leavers	19	19	19		
		Success Rate	52.6%	52.6%	67.6%		
	Total	Leavers	19	19	19		
		Success Rate	52.6%	52.6%	52.6%		
478 - Health Allied Health Profession Support	16-18	Leavers	19	19	19		
		Success Rate	52.6%	52.6%	72.6%		
	19-23	Leavers	19	19	19		
		Success Rate	52.6%	52.6%	51.4%		
	24+	Leavers	19	19	19		
		Success Rate	52.6%	52.6%	58.6%		
	Total	Leavers	19	19	19		
		Success Rate	52.6%	52.6%	52.6%		
479 - Health Dental Nursing	16-18	Leavers	19	19	19		
		Success Rate	52.6%	52.6%	52.1%		
	19-23	Leavers	19	19	19		
		Success Rate	52.6%	52.6%	62.6%		
	24+	Leavers	19	19	19		
		Success Rate	52.6%	52.6%	48.0%		
X	Total	Leavers	19	19	19		
		Success Rate	52.6%	52.6%	52.6%		
1.5 - Public Services							
505 - Sustainable Resource Management	16-18	Leavers	19	19	19		
		Success Rate	52.6%	52.6%	72.6%		
	19-23	Leavers	19	19	19		
		Success Rate	52.6%	52.6%	72.6%		
	24+	Leavers	19	19	19		
		Success Rate	52.6%	52.6%	72.6%		
Examplet	Total	Leavers	19	19	19		
1+		Success Rate	52.6%	52.6%	52.6%		



There will not be grand totals for Sector Subject Area tier 1 or Sector Subject Area tier 2.

Skills Funding Agency	Apprenticeship Qualification Success Rates 2	2013/14	
Provider:	EXAMPLE PROVIDER	UKPRN:	99999999
Organisation Type:	General FE College Incl Tertiary	UPIN:	100001
Provider Group:	General FE College and Tertiary College		

#### **Region and Local Authority Qualification Success Rates**

### myDate for the Overall Qualification Success Rate

tains

#### **Reports:**

- 14. Qualification Success Rates by Region and Delivery Local Authority District
- 15. Qualification Success Rates by Region, Delivery Local Authority District and Sector Subject Area
- 16. Qualification Success Rates by Region, Delivery Local Authority District, Age and Apprenticeship Level

The data relating to the National Qualification Success Rate is for the internal use of the provider only. This data cannot be published or shared outside the provider until after the publication of the Statistical First example Repl **Release in January 2015** 

AgencyProvider:EXAMPLE PROVIDEROrganisation Type:General FE College Incl TertiaryProvider Group:General FE College and Tertiary College

**Skills Funding** 

UKPRN: 999999999 UPIN: 100001

#### 14. Qualification Success Rates by Region and Delivery Local Authority District

					Overall		
			Pro	vider Full Y	ear	Provider Group	National
			2011/12	2012/13	2013/14	2013/14	2013/14
North East							$\delta$
County Durham		Leavers	19	19	19		
		Success Rate	52.6%	52.6%	52.6%	$\langle \rangle$	
Darlington		Leavers	19	19	19		
		Success Rate	52.6%	52.6%	52.6%	3	
Newcastle upon Tyne		Leavers	19	19	19		
		Success Rate	52.6%	52.6%	52.6%		
Northumberland		Leavers	19	19	19		
		Success Rate	52.6%	52.6%	52.6%		
Stockton on Tees		Leavers	19	<b>S</b> 19	19		
		Success Rate	52.6%	52.6%	52.6%		
North East Total		Leavers	19	19	19		
		Success Rate	52.6%	52.6%	52.6%		
West Midlands		C					
Birmingham		Leavers	19	19	19		
		Success Rate	52.6%	52.6%	52.6%		
Coventry		Leavers	19	19	19		
		Success Rate	52.6%	52.6%	52.6%		
Dudley		Leavers	19	19	19		
		Success Rate	52.6%	52.6%	52.6%		
Walsall	. 0.	Leavers	19	19	19		
		Success Rate	52.6%	52.6%	52.6%		
Wolverhampton		Leavers	19	19	19		
	•	Success Rate	52.6%	52.6%	52.6%		
West Midlands Total		Leavers	19	19	19		
		Success Rate	52.6%	52.6%	52.6%		

Leavers Not Allocated To A Region

		Overall		
			vider Full Y	ear
		2011/12	2012/13	2013/14
No Region for Postcode	Leavers	1	132	26
No Postcode	Leavers	128	48	0
Postcode outside England	Leavers	10	11	12
Total not Allocated	Leavers	139	191	38

etc... for each region. There is no all regions total.

Apprenticeship Qualification	Success Rates 2013/14
------------------------------	-----------------------

Agency Provider: EXAMPLE PROVIDER Organisation Type: General FE College Incl Tertiary Provider Group: General FE College and Tertiary College

**Skills Funding** 

UKPRN: 99999999 UPIN: 100001

15. Qualification Success Rates by Delivery Local Authority District and Sector Subject Area

					Overall		
			Prov	/ider Full Ye	ear	Provider Group	National
			2011/12	2012/13	2013/14	2013/14	2013/14
West Midlands						.0	
Birmingham	01 - Health, Public Services and Care	Leavers	19	19	19		
		Success Rate	52.6%	52.6%	52.6%	20	
	03 - Agriculture, Horticulture and Animal Care	Leavers	19	19	19		
		Success Rate	52.6%	52.6%	52.6%	_	
	04 - Engineering and Manufacturing Technologies	Leavers	19	19	19		
		Success Rate	52.6%	52.6%	52.6%		
	05 - Construction, Planning and the Built Environment	Leavers	19	19	19		
		Success Rate	52.6%	52.6%	52.6%		
	06 - Information and Communication Technology	Leavers	19	19	19		
		Success Rate	52.6%	52.6%	52.6%		
	07 - Retail and Commercial Enterprise	Leavers	19	19	19		
		Success Rate	52.6%	52.6%	52.6%		
	08 - Leisure, Travel and Tourism	Leavers	19	19	19		
		Success Rate	52.6%	52.6%	52.6%		
	13 - Education and Training	Leavers	19	19	19		
	S.	Success Rate	52.6%	52.6%	52.6%		
	15 - Business, Administration and Law	Leavers	19	19	19		
		Success Rate	52.6%	52.6%	52.6%		
Coventry	01 - Health, Public Services and Care	Leavers	19	19	19		
		Success Rate	52.6%	52.6%	52.6%		
	03 - Agriculture, Horticulture and Animal Care	Leavers	19	19	19		
		Success Rate	52.6%	52.6%	52.6%		
	04 - Engineering and Manufacturing Technologies	Leavers	19	19	19		
		Success Rate	52.6%	52.6%	52.6%		
	05 - Construction, Planning and the Built Environment	Leavers	19	19	19		
		Success Rate	52.6%	52.6%	52.6%		
	06 - Information and Communication Technology	Leavers	19	19	19		
<u>А</u>		Success Rate	52.6%	52.6%	52.6%		
	07 - Retail and Commercial Enterprise	Leavers	19	19	19		
1		Success Rate	52.6%	52.6%	52.6%		

kills Funding Agency	Apprenticeship Qualification Success Rates 2	2013/14	
Provider:	EXAMPLE PROVIDER	UKPRN:	99999999
Organisation Type:	General FE College Incl Tertiary	UPIN:	100001
Provider Group:	General FE College and Tertiary College		

15. Qualification Success Rates by Delivery Local Authority District and Sector Subject Area

			Overall				
			Prov	ider Full Ye	ear	Provider Group	National
			2011/12	2012/13	2013/14	2013/14	2013/14
Vest Midlands							
Coventry	08 - Leisure, Travel and Tourism	Leavers	19	19	19		
		Success Rate	52.6%	52.6%	52.6%	2.0	
	13 - Education and Training	Leavers	19	19	19		
		Success Rate	52.6%	52.6%	52.6%	*	
	15 - Business, Administration and Law	Leavers	19	19	19		
		Success Rate	52.6%	52.6%	52.6%		

etc. for each region and local authority district. There is no all regions total.

etc. for each region and local authority district. There is no all regions total. A local authority district is only output on this report if it has 10 or more leavers in 2019/14.

Date Produced: 14/12/2014

Apprenticeshi	p Qualification	Success	Rates 2013/14	1
Аррісписсоп	p squameation	0000033		г .

\_\_\_\_

AgencyProvider:EXAMPLE PROVIDEROrganisation Type:General FE College Incl TertiaryProvider Group:General FE College and Tertiary College

16. Qualification Success Rates by Delivery Local Authority District, Age and Apprenticeship Level

Overall				
Provider Full Year				
2011/12	2012/13	2013/14		

**UKPRN:** 

UPIN:

99999999

100001

#### West Midlands

**Skills Funding** 

West Midlands							
Birmingham	16-18	Intermediate	Leavers	19	19	19	X
			Success Rate	52.6%	52.6%	52.6%	$\sim$
		Advanced	Leavers	19	19	19	$\langle \rangle$
			Success Rate	52.6%	52.6%	52.6%	
		Higher	Leavers	19	19	19	3
			Success Rate	52.6%	52.6%	52.6%	
		Total	Leavers	19	19	19	
			Success Rate	52.6%	52.6%	52.6%	
	19-23	Intermediate	Leavers	19	19	19	
			Success Rate	52.6%	52.6%	52.6%	
		Advanced	Leavers	19	19	19	
			Success Rate	52.6%	52.6%	52.6%	
		Higher	Leavers	19	19	19	
			Success Rate	52.6%	52.6%	52.6%	
		Total	Leavers	19	19	19	
			Success Rate	52.6%	52.6%	52.6%	
	24+	Intermediate	Leavers	19	19	19	
			Success Rate	52.6%	52.6%	52.6%	
		Advanced	Leavers	19	19	19	
			Success Rate	52.6%	52.6%	52.6%	
		Higher	Leavers	19	19	19	
			Success Rate	52.6%	52.6%	52.6%	
		Total	Leavers	19	19	19	
			Success Rate	52.6%	52.6%	52.6%	
Coventry	16-18	Intermediate	Leavers	19	19	19	
	20		Success Rate	52.6%	52.6%	52.6%	
	$\mathbf{X}$	Advanced	Leavers	19	19	19	
Coventry	5		Success Rate	52.6%	52.6%	52.6%	
	-	Higher	Leavers	19	19	19	
			Success Rate	52.6%	52.6%	52.6%	
		Total 16-18	Leavers	19	19	19	
1+			Success Rate	52.6%	52.6%	52.6%	
N.	19-23	Intermediate	Leavers	19	19	19	
$\bullet$			Success Rate	52.6%	52.6%	52.6%	

Skills Funding Agency	Apprenticeship Qualification Success Rates 2	2013/14	
Provider:	EXAMPLE PROVIDER	UKPRN:	99999999
Organisation Type:	General FE College Incl Tertiary	UPIN:	100001
Provider Group:	General FE College and Tertiary College		

16. Qualification Success Rates by Delivery Local Authority District, Age and Apprenticeship Level

Overall				
Provider Full Year				
2011/12	2012/13	2013/14		

#### West Midlands

Coventry	19-23	Advanced	Leavers	19	19	19	X
			Success Rate	52.6%	52.6%	52.6%	$\sim 0^{\circ}$
		Higher	Leavers	19	19	19	$\mathbf{\nabla}$
			Success Rate	52.6%	52.6%	52.6%	1
		Total	Leavers	19	19	19	
			Success Rate	52.6%	52.6%	52.6%	
	24+	Intermediate	Leavers	19	19	19	
			Success Rate	52.6%	52.6%	<b>V</b> 52.6%	
		Advanced	Leavers	19	19	19	
			Success Rate	52.6%	52.6%	52.6%	
		Higher	Leavers	19	19	19	
			Success Rate	52.6%	52.6%	52.6%	
		Total	Leavers	19	19	19	
			Success Rate	52.6%	52.6%	52.6%	

etc. for each region and local authority district. There is no all regions total.

A local authority district is only output on this report if it has 10 or more leavers for 2013/14.

or if ishe

Apprenticeship Qualification Success Rates 2013/14AgencyProvider:EXAMPLE PROVIDERUKPRN:99999999Organisation Type:General FE College Incl TertiaryProvider Group:General FE College and Tertiary College

#### Qualification Success Rate and Minimum Standards Reports

# for the Timely Success Ratenmy

#### **Reports:**

- 17. Timely Qualification Success Rates by Apprenticeship Level and Age
- 18. Timely Qualification Success Rates by Age and Apprenticeship Level
- 19. Timely Qualification Success Rates by Sector Subject Area
- 20. Timely Qualification Success Rates by Sector Subject Area, Apprenticeship Level and Age
- 21. Timely Qualification Success Rates by Sector Subject Area, Age and Apprenticeship Level
- 22. Timely Qualification Success Rates by Ethnicity and Apprenticeship Level
- 23. Timely Qualification Success Rates by Gender and Apprenticeship Level
- 24. Timely Qualification Success Rates by Learning Difficulties/Disabilities
- 25. Timely Qualification Success Rates by Disability
- 26. Timely Qualification Success Rates by Learning Difficulty
- 27. Timely Qualification Success Rates for Apprenticeship Framework and Apprenticeship Level
- 28. Timely Qualification Success Rates for Apprenticeship Framework and Age

The data relating to the National Qualification Success Rate is for the internal use of the provider only. This data cannot be published or shared outside the provider until after the publication of the Statistical First Release in January 2015

AgencyProvider:EXAMPLE PROVIDEROrganisation Type:General FE College Incl TertiaryProvider Group:General FE College and Tertiary College

**Skills Funding** 

UKPRN: 999999999 UPIN: 100001

17. Timely Qualification Success Rates by Apprenticeship Level and Age

					Timely		
			Prov	vider Full Y	′ear	Provider Group	National
			2011/12	2012/13	2013/14	2013/14	2013/14
Intermediate	16-18	Leavers	19	19	19		$\mathbf{a}$
		Success Rate	52.6%	52.6%	52.6%		5
	19-23	Leavers	19	19	19	0	
		Success Rate	52.6%	52.6%	52.6%	$\mathbf{\nabla}$	
	24+	Leavers	19	19	19	4	
		Success Rate	52.6%	52.6%	52.6%	,	
	Total	Leavers	19	19	19		
		Success Rate	52.6%	52.6%	52.6%		
Advanced	16-18	Leavers	19	19	19		
		Success Rate	52.6%	52.6%	52.6%		
	19-23	Leavers	19	19	19		
		Success Rate	52.6%	52.6%	52.6%		
	24+	Leavers	19	19	19		
		Success Rate	52.6%	52.6%	52.6%		
	Total	Leavers	19	19	300	1	
		Success Rate	52.6%	52.6%	52.6%		
Higher	16-18	Leavers	19	19	19		
		Success Rate	52.6%	52.6%	52.6%		
	19-23	Leavers	19	19	19		
		Success Rate	52.6%	52.6%	52.6%		
	24+	Leavers	19	19	19		
		Success Rate	52.6%	52.6%	52.6%		
	Total	Leavers	19	19	19		
		Success Rate	52.6%	52.6%	52.6%		
Total		Leavers	19	19	300		
		Success Rate	52.6%	52.6%	52.6%		

AgencyProvider:EXAMPLE PROVIDEROrganisation Type:General FE College Incl TertiaryProvider Group:General FE College and Tertiary College

**Skills Funding** 

UKPRN: 999999999 UPIN: 100001

#### 18. Timely Qualification Success Rates by Age and Apprenticeship Level

					Timely		
			Prov	vider Full Y	′ear	Provider Group	National
			2011/12	2012/13	2013/14	2013/14	2013/14
16-18	Intermediate	Leavers	19	19	19	A. (	$\mathbf{\delta}$
		Success Rate	52.6%	52.6%	52.6%		
	Advanced	Leavers	19	19	19	0.0	
		Success Rate	52.6%	52.6%	52.6%		
	Higher	Leavers	19	19	19	4	
		Success Rate	52.6%	52.6%	52.6%		
	Total	Leavers	19	19	19		
		Success Rate	52.6%	52.6%	52.6%		
19-23	Intermediate	Leavers	19	19	19		
		Success Rate	52.6%	52.6%	52.6%		
	Advanced	Leavers	19	19	19		
		Success Rate	52.6%	52.6%	52.6%		
	Higher	Leavers	19	19	19		
		Success Rate	52.6%	52.6%	52.6%		
	Total	Leavers	19	19	300		
		Success Rate	52.6%	52.6%	52.6%		
24+	Intermediate	Leavers	19	19	19		
		Success Rate	52.6%	52.6%	52.6%		
	Advanced	Leavers	19	19	19		
		Success Rate	52.6%	52.6%	52.6%		
	Higher	Leavers	19	19	19		
		Success Rate	52.6%	52.6%	52.6%		
	Total	Leavers	19	19	19		
		Success Rate	52.6%	52.6%	52.6%		

Example Repu

AgencyProvider:EXAMPLE PROVIDEROrganisation Type:General FE College Incl TertiaryProvider Group:General FE College and Tertiary College

**Skills Funding** 

UKPRN: 999999999 UPIN: 100001

19. Timely Qualification Success Rates by Sector Subject Area

				Timely		
		Pro	ovider Full Ye	ear	Provider Group	National
		2011/12	2012/13	2013/14	2013/14	2013/14
01 - Health, Public Services and Care	Leavers	19	19	19		2
	Success Rate	52.6%	52.6%	52.6%		
02 - Science and Mathematics	Leavers	19	19	19	0.0	
	Success Rate	52.6%	52.6%	52.6%		
03 - Agriculture, Horticulture and Animal	Leavers	19	19	19	7	
Care	Success Rate	52.6%	52.6%	52.6%		
04 - Engineering and Manufacturing Technologies	Leavers	19	19	19		
	Success Rate	52.6%	52.6%	52.6%		
05 - Construction, Planning and the Built Environment	Leavers	19	<b>1</b> 9	19		
	Success Rate	52.6%	52.6%	52.6%		
06 - Information and Communication Technology	Leavers	19	19	19		
	Success Rate	52.6%	52.6%	52.6%		
07 - Retail and Commercial Enterprise	Leavers	19	19	19		
	Success Rate	52.6%	52.6%	52.6%		
08 - Leisure, Travel and Tourism	Leavers	19	19	19		
	Success Rate	52.6%	52.6%	52.6%		
09 - Arts, Media and Publishing	Leavers	19	19	19		
	Success Rate	52.6%	52.6%	52.6%		
13 - Education and Training	Leavers	19	19	19		
	Success Rate	52.6%	52.6%	52.6%		
15 - Business, Administration and Law 🗙	Leavers	19	19	19		
	Success Rate	52.6%	52.6%	52.6%		

There is **not** a grand total for all Sector Subject Areas

Skills Funding Agency	Apprenticeship Qualification Success Rates 2	2013/14	
Provider:	EXAMPLE PROVIDER	UKPRN:	999999999
Organisation Type:	General FE College Incl Tertiary	UPIN:	100001
Provider Group:	General FE College and Tertiary College		

20. Timely Qualification Success Rates by Sector Subject Area and Apprenticeship Level

					Timel	v	
			Pro	vider Full Y		Provider Group	National
			2011/12	2012/13	2013/14	2013/14	2013/14
1 Health, Public Service and Care						×	>
1.3 Health and Social Care	Intermediate	Leavers	19	19	19		
		Success Rate	52.6%	52.6%	52.6%	$\sim$	
	Advanced	Leavers	19	19	489		
		Success Rate	52.6%	52.6%	52.6%	1	
	Higher	Leavers	19	19	489		
		Success Rate	52.6%	52.6%	52.6%		
	Total	Leavers	19	19	19		
		Success Rate	52.6%	52.6%	52.6%		
1.5. Child Development and Well Being	Intermediate	Leavers	19	19	19		
		Success Rate	52.6%	52.6%	52.6%		
	Advanced	Leavers	19	- 19	489		
		Success Rate	52.6%	52.6%	52.6%		
	Higher	Leavers	19	19	489		
		Success Rate	52.6%	52.6%	52.6%		
	Total	Leavers	19	19	19		
		Success Rate	52.6%	52.6%	52.6%		
1 Health, Public Service and Care Total	Intermediate	Leavers	19	19	19		
		Success Rate	52.6%	52.6%	52.6%		
	Advanced	Leavers	19	19	489		
		Success Rate	52.6%	52.6%	52.6%		
	Higher	Leavers	19	19	489		
		Success Rate	52.6%	52.6%	52.6%		
2 Science and Mathematics							
2.1 Science	Intermediate	Leavers	19	19	19		
	, 	Success Rate	52.6%	52.6%	52.6%		
	Advanced	Leavers	19	19	489		
$\sim$		Success Rate	52.6%	52.6%	52.6%		
×-	Higher	Leavers	19	19	489		
$\sim Q_1$		Success Rate	52.6%	52.6%	52.6%		
	Total	Leavers	19	19	19		
<sup>2</sup>		Success Rate	52.6%	52.6%	52.6%		
2 Science and Mathematics Total	Intermediate	Leavers	19	19	19		
		Success Rate	52.6%	52.6%	52.6%		
	Advanced	Leavers	19	19	489		
		Success Rate	52.6%	52.6%	52.6%		
	Higher	Leavers	19	19	489		
		Success Rate	52.6%	52.6%	52.6%		

Repeated for each Sector Subject Area tier 1 and Sector Subject Area tier 2. There will **not** be a grand total for all Sector Subject Areas.

AgencyProvider:EXAMPLE PROVIDEROrganisation Type:General FE College Incl TertiaryProvider Group:General FE College and Tertiary College

**Skills Funding** 

UKPRN: 999999999 UPIN: 100001

21. Timely Qualification Success Rates by Sector Subject Area and Age

					Timely	1	
			Pro	vider Full Ye	ear	Provider Group	National
1 Health, Public Service and Care			2011/12	2012/13	2013/14	2013/14	2013/14
1.3 Health and Social Care	16 19	Laguaro	10	19	10		<u>}</u>
T.S Realifiand Social Cale	16-18	Leavers Success Rate	19 52.6%	52.6%	19 52.6%		
	19-23	Leavers	52.0 <i>%</i>	52.0 <i>%</i>	489	$\left( \right)^{\bullet}$	
	15 25	Success Rate	52.6%	52.6%	52.6%		
	24+	Leavers	19	19	489		
	271	Success Rate	52.6%	52.6%	52.6%	*	
	Total	Leavers	52.0% 19	52.0%	19		
	Total	Success Rate	52.6%	52.6%	52.6%		
1.5. Child Development and Well Being	16-18	Leavers	19	19	19		
	10-10	Success Rate	52.6%	52.6%	52.6%		
	19-23	Leavers	19	19	489		
	19-25	Success Rate	52.6%	52.6%	52.6%		
	24+	Leavers	19	52.078 19	489		
	241	Success Rate	52.6%	52.6%	52.6%		
	Total	Leavers	19	19	19		
	Total	Success Rate	52.6%	52.6%	52.6%		
Health, Public Service and Care Total	16-18	Leavers	19	19	19		
		Success Rate	52.6%	52.6%	52.6%		
	19-23	Leavers	19	19	489		
		Success Rate	52.6%	52.6%	52.6%		
	24+	Leavers	19	19	489		
		Success Rate	52.6%	52.6%	52.6%		
2 Science and Mathematics	.V						
2.1 Science	16-18	Leavers	19	19	19		
$\circ$	•	Success Rate	52.6%	52.6%	52.6%		
	19-23	Leavers	19	19	489		
$\sim^{\circ}$		Success Rate	52.6%	52.6%	52.6%		
	24+	Leavers	19	19	489		
		Success Rate	52.6%	52.6%	52.6%		
	Total	Leavers	19	19	19		
		Success Rate	52.6%	52.6%	52.6%		
2 Science and Mathematics Total	16-18	Leavers	19	19	19		
		Success Rate	52.6%	52.6%	52.6%		
	19-23	Leavers	19	19	489		
		Success Rate	52.6%	52.6%	52.6%		
	24+	Leavers	19	19	489		
		Success Rate	52.6%	52.6%	52.6%		

Repeated for each Sector Subject Area tier 1 and Sector Subject Area tier 2. There will **not** be a grand total for all Sector Subject Areas.

AgencyProvider:EXAMPLE PROVIDEROrganisation Type:General FE College Incl TertiaryProvider Group:General FE College and Tertiary College

**Skills Funding** 

UKPRN: 999999999 UPIN: 100001

22. Timely Qualification Success Rates by Ethnicity and Apprenticeship Level

					Timely		
			Pr	ovider Full Ye	ar	Provider Group	Nationa
		-	2011/12	2012/13	2013/14	2013/14	2013/14
African	Intermediate	Leavers	19	19	19		Ś.
		Success Rate	52.6%	52.6%	52.6%	0	V I
	Advanced	Leavers	19	19	19		<i>r</i>
		Success Rate	52.6%	52.6%	52.6%		
	Higher	Leavers	19	19	19	$\sim$	
		Success Rate	52.6%	52.6%	52.6%		
	Total	Leavers	19	19	19		
		Success Rate	52.6%	52.6%	52.6%		
Arab	Intermediate	Leavers	19	19	19		
		Success Rate	52.6%	52.6%	52.6%		
	Advanced	Leavers	19	19	19		
		Success Rate	52.6%	52.6%	52.6%		
	Higher	Leavers	19	19	19		
		Success Rate	52.6%	52.6%	52.6%		
	Total	Leavers	19	- 19	19		
		Success Rate	52.6%	52.6%	52.6%		
Bangladeshi	Intermediate	Leavers	19	19	19		
		Success Rate	52.6%	52.6%	52.6%		
	Advanced	Leavers	19	19	19		
		Success Rate	52.6%	52.6%	52.6%		
	Higher	Leavers	19	19	19		
	•	Success Rate	52.6%	52.6%	52.6%		
	Total	Leavers	19	19	19		
		Success Rate	52.6%	52.6%	52.6%		
Caribbean	Intermediate	Leavers	19	19	19		
	OX	Success Rate	52.6%	52.6%	52.6%		
	Advanced	Leavers	19	19	19		
	2	Success Rate	52.6%	52.6%	52.6%		
~	Higher	Leavers	19	19	19		
	·	Success Rate	52.6%	52.6%	52.6%		
Example	Total	Leavers	19	19	19		
		Success Rate	52.6%	52.6%	52.6%		

Repeated for each Ethnicity. There will **not** be a grand total for all ethnicities.

AgencyProvider:EXAMPLE PROVIDEROrganisation Type:General FE College Incl TertiaryProvider Group:General FE College and Tertiary College

**Skills Funding** 

UKPRN: 999999999 UPIN: 100001

#### 23. Timely Qualification Success Rates by Gender and Apprenticeship Level

		Γ			Timely		
		-	Provider Full Year			Provider Group	National
		-	2011/12	2012/13	2013/14	2013/14	2013/14
Male	Intermediate	Leavers	19	19	19		<b>A</b>
		Success Rate	52.6%	52.6%	52.6%		~
	Advanced	Leavers	19	19	19		7
		Success Rate	52.6%	52.6%	52.6%		
	Higher	Leavers	19	19	19	2	
		Success Rate	52.6%	52.6%	52.6%	$\sim$	
	Total	Leavers	19	19	19		
		Success Rate	52.6%	52.6%	52.6%		
Female	Intermediate	Leavers	19	19	19		
		Success Rate	52.6%	52.6%	52.6%		
	Advanced	Leavers	19	19	<b>7</b> 19		
		Success Rate	52.6%	52.6%	52.6%		
	Higher	Leavers	19	19	19		
		Success Rate	52.6%	52.6%	52.6%		
	Total	Leavers	19	19	19		
		Success Rate	52.6%	52.6%	52.6%		

ereport Lawouts

Skills Funding Agency	Apprenticeship Qualification Success Rates 2	2013/14	
Provider:	EXAMPLE PROVIDER	UKPRN:	99999999
Organisation Type:	General FE College Incl Tertiary	UPIN:	100001
Provider Group:	General FE College and Tertiary College		

#### 24. Timely Qualification Success Rates by Learning Difficulties / Disabilities

				Timely		
		Pro	ovider Full Ye	ar	Provider Group	National
		2011/12	2012/13	2013/14	2013/14	2013/14
LLD - Yes	Leavers	19	19	19		
	Success Rate	52.6%	52.6%	52.6%		Nº N
LLD - No	Leavers	19	19	19		7
	Success Rate	52.6%	52.6%	52.6%		
LLD - Unknown	Leavers	19	19	19	2	
	Success Rate	52.6%	52.6%	52.6%		

Example Report Layouts

Skills Funding Agency	Apprenticeship Qualification Success Rates 2	2013/14	
Provider:	EXAMPLE PROVIDER	UKPRN:	999999999
Organisation Type:	General FE College Incl Tertiary	UPIN:	100001
Provider Group:	General FE College and Tertiary College		

#### 25. Timely Qualification Success Rates by Disability

				Timely		
		Pro	ovider Full Yea	ar	Provider Group	Nationa
		2011/12	2012/13	2013/14	2013/14	2013/14
Aspergers syndrome	Leavers	19	19	19		0
	Success Rate	52.6%	52.6%	52.6%		Nº
Disability affecting mobility	Leavers	19	19	19		7
	Success Rate	52.6%	52.6%	52.6%		
Emotional/behavioural difficulties	Leavers	19	19	19	2	
	Success Rate	52.6%	52.6%	52.6%	$\sim$	
Hearing impairment	Leavers	19	19	19		
	Success Rate	52.6%	52.6%	52.6%		
etc	Leavers	19	19	19		
	Success Rate	52.6%	52.6%	52.6%		
	×	ۍ چ				
	will not be a grand t	s,				

Skills Funding Agency	Apprenticeship Qualification Success Rates 2	2013/14	
Provider:	EXAMPLE PROVIDER	UKPRN:	99999999
Organisation Type:	General FE College Incl Tertiary	UPIN:	100001
Provider Group:	General FE College and Tertiary College		

26. Timely Qualification Success Rates by Learning Difficulty

				Timely		
		Pro	ovider Full Ye	ar	Provider Group	Nationa
		2011/12	2012/13	2013/14	2013/14	2013/14
Autism spectrum disorder	Leavers	19	19	19		
	Success Rate	52.6%	52.6%	52.6%		<u> </u>
Dyscalculia	Leavers	19	19	19		7
	Success Rate	52.6%	52.6%	52.6%		
Dyslexia	Leavers	19	19	19	2	
	Success Rate	52.6%	52.6%	52.6%	$\langle \cdot \rangle$	
Moderate learning difficulty	Leavers	19	19	9		
	Success Rate	52.6%	52.6%	52.6%		
etc	Leavers	19	19	19		
	Success Rate	52.6%	52.6%	52.6%		
	Juccess Rate	•				

Appr	enticeship Qualifi	cation Success	Rates 2013/14

Agency Provider: EXAMPLE PROVIDER Organisation Type: General FE College Incl Tertiary Provider Group: General FE College and Tertiary College

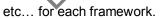
**Skills Funding** 

**UKPRN:** 99999999 UPIN:

100001

27. Timely Qualification Success Rates by Apprenticeship Framework and Apprenticeship Level

		[			Timely		
			Prov	ider Full Ye	ear	Provider Group	Nationa
			2011/12	2012/13	2013/14	2013/14	2013/14
1 Health, Public Service and Care 1.3 Health and Social Care						X2	>
473 - Health Clinical Healthcare Support	Intermediate	Leavers	19	19	19	20	
		Success Rate	52.6%	52.6%	52.6%		
	Advanced	Leavers	19	19	- 19		
		Success Rate	52.6%	52.6%	62.6%		
	Higher	Leavers	19	19	19		
		Success Rate	52.6%	52.6%	67.6%		
	Total	Leavers	19	19	19		
		Success Rate	52.6%	52.6%	52.6%		
478 - Health Allied Health Profession Support	Intermediate	Leavers	19	19	19		
		Success Rate	52.6%	52.6%	72.6%		
	Advanced	Leavers	19	19	19		
		Success Rate	52.6%	52.6%	51.4%		
	Higher	Leavers	19	19	19		
		Success Rate	52.6%	52.6%	58.6%		
	Total	Leavers	19	19	19		
		Success Rate	52.6%	52.6%	52.6%		
479 - Health Dental Nursing	Intermediate	Leavers	19	19	19		
		Success Rate	52.6%	52.6%	52.1%		
	Advanced	Leavers	19	19	19		
		Success Rate	52.6%	52.6%	62.6%		
	Higher	Leavers	19	19	19		
		Success Rate	52.6%	52.6%	48.0%		
X	Total	Leavers	19	19	19		
		Success Rate	52.6%	52.6%	52.6%		
1.5 - Public Services							
505 - Sustainable Resource Management	Intermediate	Leavers	19	19	19		
		Success Rate	52.6%	52.6%	72.6%		
	Advanced	Leavers	19	19	19		
		Success Rate	52.6%	52.6%	72.6%		
Å.	Higher	Leavers	19	19	19		
		Success Rate	52.6%	52.6%	72.6%		
Examplet	Total	Leavers	19	19	19		
1.+		Success Rate	52.6%	52.6%	52.6%		



There will not be a grand totals for Sector Subject Area tier 1 or Sector Subject Area tier 2.

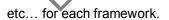
Agency Provider: EXAMPLE PROVIDER Organisation Type: General FE College Incl Tertiary Provider Group: General FE College and Tertiary College

**Skills Funding** 

UKPRN: 99999999 UPIN: 100001

28. Timely Qualification Success Rates by Apprenticeship Framework and Age

					Timely		
			Prov	ider Full Ye	ear	Provider Group	Nationa
			2011/12	2012/13	2013/14	2013/14	2013/
1 Health, Public Service and Care 1.3 Health and Social Care						X	
473 - Health Clinical Healthcare Support	16-18	Leavers	19	19	19	~0	
		Success Rate	52.6%	52.6%	52.6%		
	19-23	Leavers	19	19	- 19		
		Success Rate	52.6%	52.6%	62.6%		
	24+	Leavers	19	19	19		
		Success Rate	52.6%	52.6%	67.6%		
	Total	Leavers	19	19	19		
		Success Rate	52.6%	52.6%	52.6%		
478 - Health Allied Health Profession Support	16-18	Leavers	19	19	19		
		Success Rate	52.6%	52.6%	72.6%		
	19-23	Leavers	19	19	19		
		Success Rate	52.6%	52.6%	51.4%		
	24+	Leavers	19	19	19		
		Success Rate	52.6%	52.6%	58.6%		
	Total	Leavers	19	19	19		
		Success Rate	52.6%	52.6%	52.6%		
479 - Health Dental Nursing	16-18	Leavers	19	19	19		
_		Success Rate	52.6%	52.6%	52.1%		
	19-23	Leavers	19	19	19		
	V,	Success Rate	52.6%	52.6%	62.6%		
	24+	Leavers	19	19	19		
	<u> </u>	Success Rate	52.6%	52.6%	48.0%		
x	Total	Leavers	19	19	19		
		Success Rate	52.6%	52.6%	52.6%		
1.5 - Public Services							
505 - Sustainable Resource Management	16-18	Leavers	19	19	19		
		Success Rate	52.6%	52.6%	72.6%		
	19-23	Leavers	19	19	19		
		Success Rate	52.6%	52.6%	72.6%		
Å, V	24+	Leavers	19	19	19		
		Success Rate	52.6%	52.6%	72.6%		
Example	Total	Leavers	19	19	19		
1+		Success Rate	52.6%	52.6%	52.6%		



There will not be a grand totals for Sector Subject Area tier 1 or Sector Subject Area tier 2.

Skills Funding Agency	Apprenticeship Qualification Success Rates 2	2013/14	
Provider:	EXAMPLE PROVIDER	UKPRN:	999999999
Organisation Type:	General FE College Incl Tertiary	UPIN:	100001
Provider Group:	General FE College and Tertiary College		

#### Large Employer Outcome Pilot Qualification Success Rates

### for the Overall Qualification Success Rate

**Reports:** 

29. Qualification Success Rates for LEOP by Age and Apprenticeship Level

The data relating to the National Qualification Success Rate is for the internal use of the provider only. This data cannot be published or shared outside the provider until after the publication of the Statistical First Release in January 2015

Agency Provider: EXAMPLE PROVIDER Organisation Type: General FE College Incl Tertiary Provider Group: General FE College and Tertiary College

**Skills Funding** 

UKPRN: 99999999 UPIN: 100001

#### 29. Qualification Success Rates for LEOP by Age and Apprenticeship Level

					Ove	erall		
				Provider F	ull Year		Provider Group	Nationa
			LEOP 2011/12	LEOP 2012/13	LEOP 2013/14	Provider Excluding LEOP 2013/14	2013/14	2013/14
16-18	Intermediate	Leavers	19	19	19	19	00	
		Success Rate	52.6%	52.6%	52.6%	52.6%		
	Advanced	Leavers	19	19	19	19	7	
		Success Rate	52.6%	52.6%	52.6%	52.6%		
	Higher	Leavers	19	19	19	19		
	-	Success Rate	52.6%	52.6%	52.6%	52.6%		
	Total	Leavers	19	19	19	19		
		Success Rate	52.6%	52.6%	52.6%	52.6%		
19-23	Intermediate	Leavers	19	19	19	19		
		Success Rate	52.6%	52.6%	52.6%	52.6%		
	Advanced	Leavers	19	19	19	19		
		Success Rate	52.6%	52.6%	52.6%	52.6%		
	Higher	Leavers	19	19	19	19		
		Success Rate	52.6%	52.6%	52.6%	52.6%		
	Total	Leavers	19	19	19	19		
		Success Rate	52.6%	52.6%	52.6%	52.6%		
24+	Intermediate	Leavers	19	19	19	19		
		Success Rate	52.6%	52.6%	52.6%	52.6%		
	Advanced	Leavers	19	19	19	19		
		Success Rate	52.6%	52.6%	52.6%	52.6%		
	Higher	Leavers	19	19	19	19		
		Success Rate	52.6%	52.6%	52.6%	52.6%		
	Total	Leavers	19	19	19	19		
		Success Rate	52.6%	52.6%	52.6%	52.6%		
Total		Leavers	19	19	19	19		
		Success Rate	52.6%	52.6%	52.6%	52.6%		

#### Contents of the data file

Data Field	Success Rates Dataset Data Item
UPIN	UPIN
UKPRN	UKPRN
Learner_Reference	LearnRefNumber
ULN	ULN
Academic_Year	Set to 2013/14
Data_Source	Datasource.
Programme_Type	Set to 'Intermediate Level Apprenticeship' if ProgType = 03 Set to 'Advanced Level Apprenticeship' if ProgType = 02 Set to 'Higher Apprenticeship' if ProgType = 10, 20, 21, 22 or 23
Framework_Code	FworkCode
Framework_Name	Framework Description derived from FworkCode
Completion_Status	CompStatus
Learning_Outcome	Outcome
AgeGroup	Derived from Age_Band. Set to '16-18' if Age_Band = 1 Set to '19 - 23' if Age_Band = 2 Set to '24+' if Age_Band = 3
Ethnicity	Description - derived from Ethnicity
Gender	Description - derived from Sex
Learning_Difficulties	Description - derived from LLDDHealthProb
Disability	Description - derived from L_Disability
Learning_Difficulty	Description - derived from L_LearnDiff
Sector_Subject_Area_Tier_1	SectSubAreaTier1 plus the description of the SSA Tier 1
Sector_Subject_Area_Tier_2	SectSubAreaTier2 plus the description of the SSA Tier 2
Subcontractor_UKPRN	Subcontractor_UKPRN
Subcontractor_Name	Subcontractor_Name
Learner_Home_Postcode	L_PriorPcode
Delivery_Location_Postcode	DelLocPostCode
Delivery_Region	The name of the region which contains the delivery location postcode
Delivery_LA	The name of the local authority district which contains the delivery location postcode
Learning_Start_Date	LearnStartDate
Learning_Planned_End_Date	LearnPlanEndDate
Learning_Actual_End_Date	LearnActEndDate
Actual_End_Year	P_Actendyr
Expected_End_Year	P_Expendyr
Hybrid_End_Year	P_Hybridendyr
Funded	Funded
Overall_Leaver	P_Count_Overall
Overall_Achiever	P_Frm_Ach_Overall
Overall_Completer	P_Complete_Overall
Overall_Transfer	P_Trans_Overall

Overall_Planned_Break	Success Rates Dataset Data Item
	P_Plan_Break_Overall
Overall_Continuing	Set to 1 if P_Overall_Count is 0, otherwise set to 0.
Leaver_Below_MS_Threshold	Derived. Set to 1 if the framework is classified as below the minimum standards threshold. Only populated where Hybrid_End_Year is 2013. Will be blank for Hybrid_End_Year of 2011 and 2012.
Timely_Leaver	P_Count_Timely
Timely_Achiever	P_Frm_Ach_Timely
Timely_Transfer	P_Trans_Timely
Timely_Planned_Break	P_Plan_Break_Timely
	P_Plan_Break_Timely P_Plan_Break_Timely