

BRIEFING PAPER

Number 5871, 17 December 2019

Youth Unemployment Statistics

Brigid Francis-Devine

PHOTO REDACTED DUE TO THIRD PARTY RIGHTS OR OTHER LEGAL ISSUES

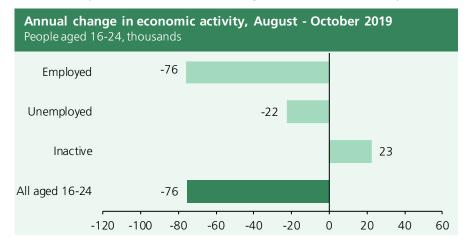
- 1. Youth Unemployment Statistics
- 2. Youth Unemployment across Europe

1. Youth Unemployment Statistics

473,000 young people aged 16-24 were unemployed in August-October 2019, a decrease of 15,000 from the previous quarter and a decrease of 22,000 from the year before. By historical standards, unemployment levels for young people are very low.1

For context, it is worth noting that the total population aged 16-24 has been declining in recent years; in the year to August-October 2019 it decreased by 76,000. The number of young people in employment also decreased by 76,000 over the same period, while the number who are economically inactive (not in or looking for work) increased by 23,000.

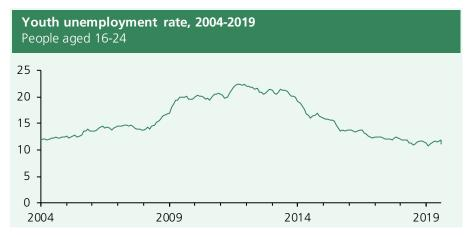
The number of unemployed young people aged 16-24 decreased by 22,000 in the last year.



Figures are based on a survey so some of the reported changes may arise from survey error rather than 'real' changes in the levels.

The **unemployment rate** (the proportion of the economically active population who are unemployed) for 16-24 year olds was 11.2% in August-October 2019. This is down slightly from 11.4% in the previous quarter and from 11.4% a year before.

The **inactivity rate** for young people is 38.6%. Three quarters of young people who are economically inactive are in full-time education.



The youth unemployment rate was 11.2%, compared to an unemployment rate of 3.8% for the whole population.

All data are from ONS Labour Market Statistics bulletins and are seasonally adjusted.

Unemployment and education status

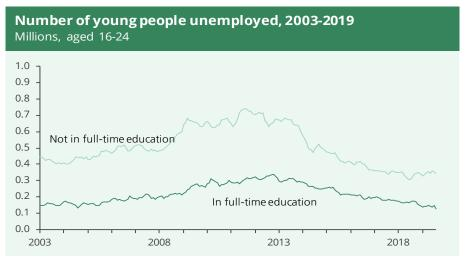
127,000 unemployed young people were in full-time education (27% of all unemployed young people) in August-October 2019, a decrease of 17,000 from the previous quarter and a decrease of 45,000 from a year before.

Excluding those in full-time education, 346,000 people aged 16-24 were unemployed. This is little changed from the previous quarter and an increase of 23,000 from a year before.

The unemployment rate for 16-24 year olds in full-time education was 13.0%, down from 16.1% a year before.

For those not in full-time education, the unemployment rate was 10.6%, up from 9.9% a year before.

27% of unemployed young people are in full-time education.



Unemployment by age

386,000 18-24 year olds were unemployed, while 1.70 million were economically inactive. 3.41 million were in work. The unemployment rate for people aged 18-24 was 10.2% in August-October 2019, at the same level as a year before.

87,000 16-17 year olds were unemployed (65% of whom were in full-time education), while 965,000 were economically inactive and 348,000 were in work.²

Long term youth unemployment

65,000 people aged 16-24 had been unemployed for **over 12 months** in August-October 2019. This was 14% of unemployed 16-24 year olds.

Men and women

278,000 men aged 16-24 were unemployed in August-October 2019, a small decrease from a year ago. The unemployment rate for men of this age was 12.6%, up from 12.5% a year before.

195,000 women aged 16-24 were unemployed, little change from a year before. The unemployment rate for women aged 16-24 was 9.6%, compared to 10.2% a year before.

The fall in youth unemployment over the past year was due to a rise among men.

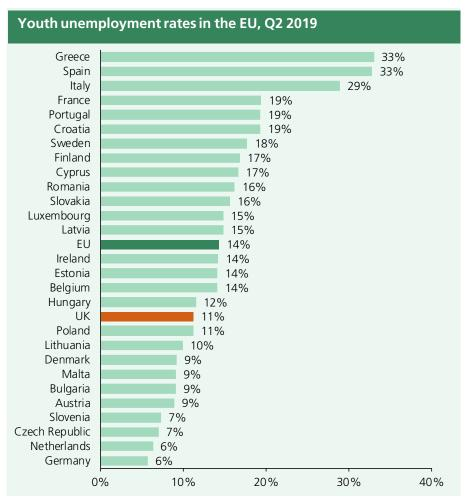
² The estimates for 16-17 year olds are more volatile than those for 18-24 year olds, since they are based on a smaller number of survey responses.

2. Youth Unemployment across Europe

The chart below shows the youth unemployment rate across European Union countries. Figures are published by Eurostat (the EU's statistical authority) and therefore may differ from what is published elsewhere in this briefing.

Greece had the highest rate of youth unemployment in April-June 2019 at 33.0%. Germany had the lowest youth unemployment rate at 5.7%.

The UK youth unemployment rate was 11.2%, compared to 14.3% for the European Union as a whole.



Notes: Seasonally adjusted. Rate refers to the percentage of economically active young people aged 15-24 who are unemployed (16-24 year olds in UK, Italy and Spain).

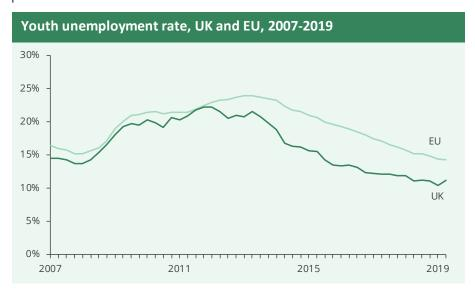
Source: Eurostat

Recent trend in youth unemployment in the EU

The UK's youth unemployment rate has consistently been lower than the rate across the EU as a whole.

Since 2013, the youth unemployment rate has been on a downward trend in both the UK and for the EU as a whole. However, in April-June 2019, there was a slight increase of the UK unemployment rate from the last quarter. There was little change for the EU unemployment rate over the same period.

The youth unemployment rate fell by 5.5% points in the UK between April-June 2014 and April-June 2019, compared to a decrease of 8.0% points for the EU.



Notes: Seasonally adjusted. Rate refers to the percentage of economically active young people aged 15-24 who are unemployed (16-24 year olds in UK, Italy and Spain). Source: Eurostat

About the Library

The House of Commons Library research service provides MPs and their staff with the impartial briefing and evidence base they need to do their work in scrutinising Government, proposing legislation, and supporting constituents.

As well as providing MPs with a confidential service we publish open briefing papers, which are available on the Parliament website.

Every effort is made to ensure that the information contained in these publically available research briefings is correct at the time of publication. Readers should be aware however that briefings are not necessarily updated or otherwise amended to reflect subsequent changes.

If you have any comments on our briefings please email <u>papers@parliament.uk</u>. Authors are available to discuss the content of this briefing only with Members and their staff.

If you have any general questions about the work of the House of Commons you can email hcinfo@parliament.uk.

Disclaimer

This information is provided to Members of Parliament in support of their parliamentary duties. It is a general briefing only and should not be relied on as a substitute for specific advice. The House of Commons or the author(s) shall not be liable for any errors or omissions, or for any loss or damage of any kind arising from its use, and may remove, vary or amend any information at any time without prior notice.

The House of Commons accepts no responsibility for any references or links to, or the content of, information maintained by third parties. This information is provided subject to the <u>conditions of the Open Parliament Licence</u>.