

Coronavirus (COVID-19) Guidance and support

Home > Society and culture > Arts and culture > Library services > Taking Part 2019/20: annual child release



Heritage - Taking Part Survey

National Statistics

2019/20 Published 16 September 2020

100

The Taking Part survey asks questions on whether respondents have engaged

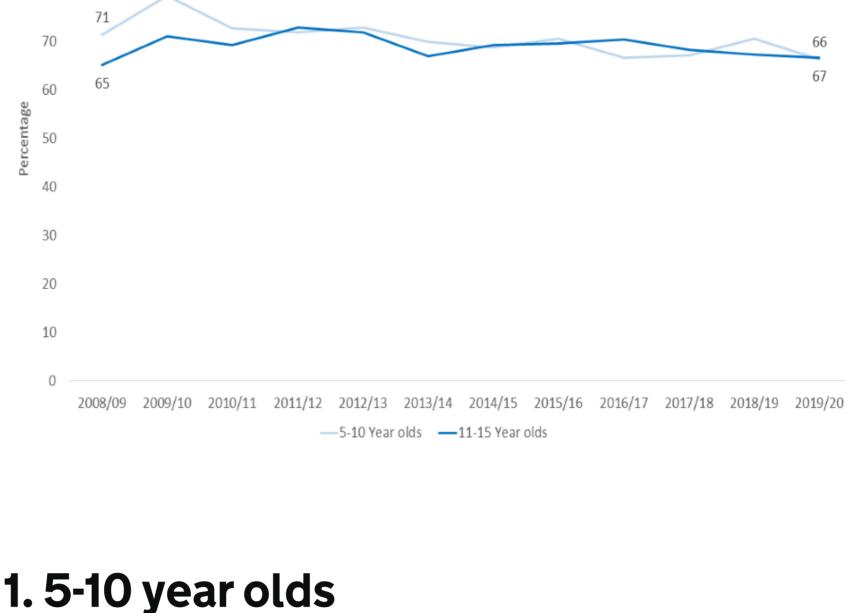
school only. The interview for 11-15 year olds is conducted with the young person themselves and the questions cover engagement done both in school lessons and outside of school. In 2019/20, 66% of all children (aged 5-15) had visited a heritage site in the last 12 months, a similar proportion to 2018/19 (69%). Figure 2.1: Heritage engagement in the last 12 months by age group

with the heritage sector. The survey questions for 5-10 year olds are completed

by an adult on behalf of the child and ask about activities done outside of

2008/09 to 2019/20

90 80



visited a heritage site outside of school in the last 12 months. This is similar to 2018/19 for both boys and girls (70% and 71% respectively).

In 2019/20, 66% of children aged 5-10 had visited a heritage site in the last 12

In 2019/20, a similar proportion of boys (67%) and girls (66%) aged 5-10 had

months. This is a similar proportion to 2018/19 (71%).

2. 11-15 year olds There was no change in the proportion of children aged 11-15 who had visited a

In 2019/20, a similar proportion of boys (64%) and girls (69%) aged 11-15 had

heritage site in the last 12 months in 2019/20 (67%) compared to 2018/19

visited a heritage site in the last 12 months. This is a similar level to 2018/19 for both boys and girls (67% and 68% respectively).

(67%).

100

90

Percentage

2019/20

2018/19

8

2.1 Type of heritage site visited

Children aged 11-15 who had visited a heritage site in the last 12 months were

• 46% had visited a historic building, garden or landscape open to the public

• 34% had visited a historic monument or site of archaeological interest

also asked which types of heritage sites they had visited:

• 46% had visited a city or town with historic character

• 22% had visited an important modern building or public space

- There were no significant changes in the percentage of children aged 11-15 who had visited any of the above sites since 2018/19.
- Figure 2.2: Proportion of children aged 11-15 years old who had visited different types of heritage sites in the last 12 months, 2017/18 and 2018/19
 - 70

30

42

45

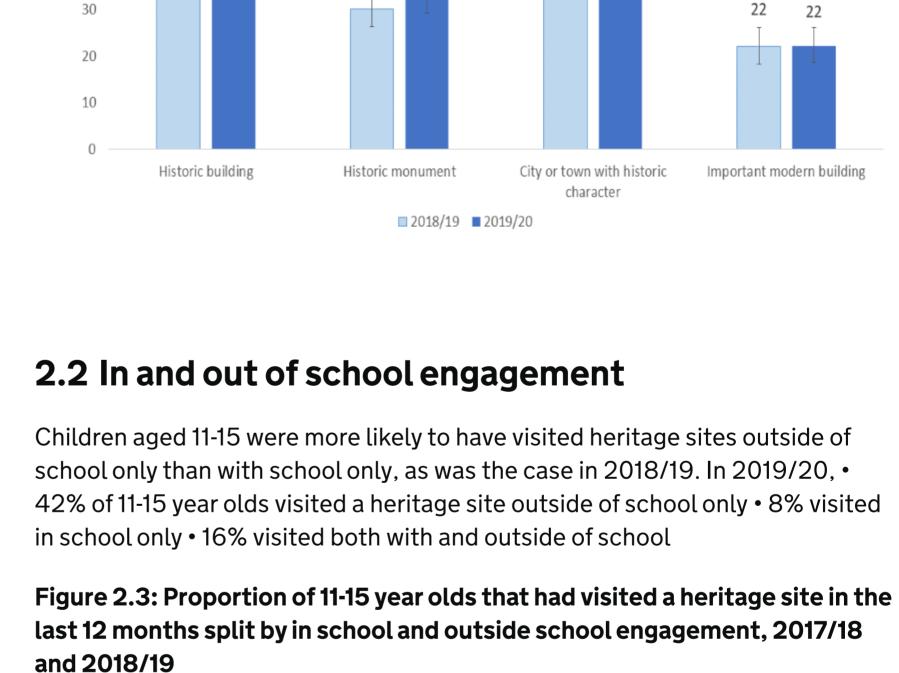
43

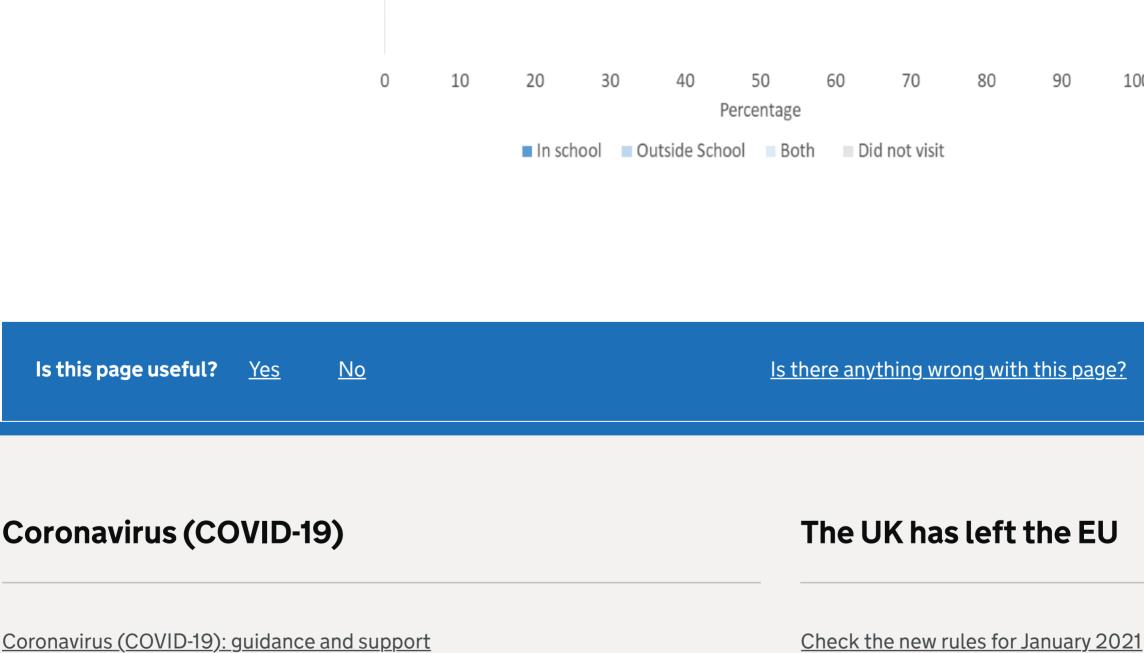
16

14

33

33





Is this page useful? <u>Yes</u>

Departments and policy

How government works

Benefits Births, deaths, marriages and care

Services and information

Childcare and parenting Citizenship and living in the UK

Crime, justice and the law Disabled people

Business and self-employed

otherwise stated

Driving and transport

Environment and countryside Housing and local services

Money and tax

Education and learning

Employing people

Passports, travel and living abroad Visas and immigration

Working, jobs and pensions

<u>Services</u>

Worldwide

Departments

Guidance and regulation News and communications

Policy papers and consultations

Research and statistics

<u>Transparency</u> and freedom of information releases

Help Privacy Cookies Contact Accessibility statement Terms and conditions