



Key Stage 3

National Strategy

Access and engagement in history

Teaching pupils for whom English is an additional language

and Assessment

Heads of history and EMA teachers

Status: Recommended Date of issue: 11/02 Ref: DfES 0656/2002



About this guidance

The guidance is in two parts.

Sections 1 to 4 are intended for subject leaders of history and ethnic minority achievement (EMA) in secondary schools. These sections are designed to support a departmental meeting focused on reviewing the attainment of pupils learning English as an additional language (EAL), and should be read in conjunction with the later sections.

Sections 5 to 8 are for all history teachers and their EMA colleagues. They aim to help teachers support pupils learning EAL in the classroom, particularly those working at levels 3 to 4 and who have been learning in English for a minimum of two years, in order to raise their attainment in history lessons.

Contents

For subject leaders

1	Introduction	page 2
2	Securing progress for pupils learning EAL	page 3
3	Pupils learning English: some considerations	page 5
4	Frequently asked questions	page 8

For all teachers

5	Supporting teaching and learning	page 9
6	Speaking and listening	page 14
7	Reading	page 16
8	Writing	page 18
Re	esources and further reading	page 20

Acknowledgements

In this booklet EMA advisers, EMA teachers and history teachers describe how they have supported pupils learning EAL in history classrooms. We would particularly like to thank:

Penny Travers, Alison Heap and the Language and Curriculum Access Service, Enfield LEA

Steve Cooke, Centre for Multicultural Education, Leicester City Council

Lesley Taggart, Mulberry School, Tower Hamlets, London

Martyn Pendergast, Plumstead Manor School, Greenwich, London

Introduction

The Key Stage 3 National Strategy is based on four important principles:

- **Expectations**: establishing high expectations for all pupils and setting challenging targets for them to achieve;
- **Progression**: strengthening the transition from Key Stage 2 to Key Stage 3 and ensuring progression in teaching and learning across Key Stage 3;
- **Engagement**: promoting approaches to teaching and learning that engage and motivate pupils and demand their active participation;
- **Transformation**: strengthening teaching and learning through a programme of professional development and practical support.

This guidance applies these principles to the teaching and learning of history for pupils learning EAL. It suggests strategies to help teachers support pupils at different points of learning English:

- to develop their understanding and use of the English language;
- to enhance their learning in history lessons.

The guidance also considers how pupils' self-esteem can be developed. Pupils cannot derive full benefit from their history lessons unless social aspects of their learning are taken into account.

The Strategy has high expectations for *all* pupils, and the inclusion of pupils learning EAL is a fundamental principle.

The Ofsted report Managing support for the attainment of pupils from ethnic minority groups (October 2001) identifies factors that enable bilingual learners to develop their English successfully:

- joint planning between mainstream and specialist ethnic minority achievement (EMA) staff;
- a focus on the content of the lesson, ensuring appropriate cognitive challenge;
- a parallel focus on the language necessary to complete the task;
- activities that enable pupils to rehearse and explore the language they need;
- opportunities to use and build on their first-language skills, where appropriate;
- continuing support with writing through, for example, the use of matrices for organising information and writing frames for more extended contributions.

Acquisition of academic language can take considerably longer to develop than social language. This advanced level of proficiency in the language for learning is crucial to the attainment of pupils for whom English is an additional language in all subjects of the curriculum.

The report draws attention to the 'considerable evidence that once proficiency in English was achieved, the progress for pupils with EAL across the curriculum was rapid and their attainment on a par with or higher than that of their monolingual peers'.

Securing progress for pupils learning EAL

The role of the subject leader

Success for pupils learning EAL depends on close monitoring of their academic and personal targets. Meeting their needs should be an integral part of a departmental development plan. The Key Stage 3 Strategy booklet Securing improvement: the role of subject leaders identifies three core roles for subject leaders in securing the progress of pupils:

1 Judging standards, including:

- analysing and interpreting data on pupils' attainment;
- reviewing with teachers their assessments of progress for classes, identified groups and individuals;
- sampling pupils' work;
- discussing work, progress and attitudes with sample groups of pupils.

2 Evaluating teaching and learning:

- evaluating the Key Stage 3 schemes of work to ensure they focus on effective teaching and learning;
- observing teaching and giving feedback to colleagues;
- reviewing teachers' planning.

3 Leading sustainable improvements:

- leading departmental discussions about priorities for the subject;
- agreeing targets for raising pupils' attainment;
- leading the improvement of teaching quality;
- leading the review, construction and resourcing of the curriculum.

Part of the role of the head of history is to ensure that there is an effective learning environment across the department – one which promotes an ethos where pupils learning EAL can feel secure and know that their contributions are valued.

A supportive learning environment

Schools implementing the Key Stage 3 Strategy will provide a supportive, inclusive learning environment based on the following features:

- structured lessons that draw pupils in from the start of the lesson;
- active and engaging tasks which encourage all pupils to participate;
- teaching and learning strategies that are oral and interactive;
- an emphasis on short-term planning, which includes planning for input and support from other adults in the classroom, to ensure the learning opportunities are maximised;
- subject-specific language skills and conventions of particular forms of writing, which are made explicit and demonstrated by the teacher;
- planned opportunities for oral rehearsal in pairs and in small groups;
- a requirement that pupils apply learning, supported by group work, before moving to independent activity.

The use of first languages in history lessons

It is an advantage to be multilingual; teachers can acknowledge this in the way they encourage and respond to the use of first languages. Pupils learning EAL are likely to have a better understanding of grammars and the ways in which languages work because they have the advantage of being able to compare languages.

The appropriate use of pupils' first languages in history lessons can be crucial to their attainment. Engagement and access to history can be impeded if a pupil's first language is not appropriately supported. Here are some golden rules for first-language use.

Pupils should be encouraged to use their first language in lessons when:

- the cognitive challenge is likely to be high: problem solving and critical thinking are difficult in a second language, even when the target language has been learnt for several years;
- they are still developing proficiency in English: it is particularly supportive if pupils try out ideas in their first language before writing in English;
- oral rehearsal will help reflection: for example, before responding to a text, artefact or historical source.

It may not be appropriate for pupils to use their first language when:

- pupils need to practise the target language to improve fluency;
- pupils need oral rehearsal in the target language so that they are prepared for writing tasks;
- pupils need to practise expressing themselves quickly in English, for examination preparation.

discussion points

Securing progress for pupils learning EAL

These questions could be used to begin a departmental review of how pupils learning EAL are currently supported.

- Does the current marking policy support diagnostic marking and the identification of targets for pupils?
- Are language-learning targets for pupils learning EAL clearly identified?
- Where a teacher works with an EMA colleague, do both have a clearly defined and negotiated role in delivering the lesson?
- Are opportunities for planned talk maximised in group tasks and plenary sessions?
- Does planning allow all pupils to contribute or give feedback over the course of a half-term?
- Do teachers provide a frame or other structure to help pupils to listen and make sense of what they hear?
- Is there enough support to help pupils with reading and writing in history?
- Which features of a supportive learning environment occur in lessons you teach or observe within the department? Which require further development?
- What is the departmental policy on the effective use of pupils' first languages in lessons?
- How do teachers plan for the use of first languages to move pupils into proficient use of English in history lessons?

Pupils learning English: some considerations

Pupils for whom English is an additional language are not a homogenous group. Extra planning and support may be required to take their specific learning needs into account. Many pupils learning EAL will not reach their maximum attainment without planned intervention in their English language development. Consideration of their learning needs will be essential to maximise their inclusion in classroom activities.

This section focuses on the following:

- pupils' prior experience of learning English;
- composition of peer groups;
- pupils' prior experiences of learning;
- availability of classroom support.

Pupils' prior experience of learning English

Pupils learning EAL in your classes are likely to be at different points along a continuum of experience in learning English.

Pupils relatively new to learning in English

Beginner learners of English will have minimal or no reading and writing skills in English. They are likely to have been living in England for a very short period of time. Their speaking and listening skills in English may also be at an early stage of development. However, they will all be competent and fluent speakers of their own first languages.

Pupils becoming familiar with English

Typically pupils at this stage will have increased their fluency in spoken English. They are able to understand instructions and conversations and can participate in learning activities if the context is clear. They may appear to be superficially competent with oral language in English (social talk) but lack the development of English for formal academic purposes, both orally and in reading and writing activities in the classroom. The pupils' facility with 'playground' English sometimes misleads teachers into thinking that the pupils understand and can produce more than is the case. Academic English can take much longer to develop and therefore needs to be planned for, explicitly taught and learning reinforced in meaningful and purposeful contexts.

Pupils growing in confidence as users of English

Pupils at this stage need continuing support to develop their skills as readers and writers. Pupils may decode text accurately when reading but not process all texts at the necessary level of understanding or speed. Errors in writing will still occur as a result of the different syntaxes of English and the pupils' first languages.

Fluent English users

These pupils will be competent, knowledgeable and fluent users of English, as well as other languages in most social and learning contexts. They will often be high attainers and literate in other languages. They will have gained explicit understanding of how more than one language is structured. This can put them at a considerable advantage as learners in history lessons.

Composition of peer groups

The classrooms in which pupils learning EAL will be taught will differ in terms of the languages and literacies prevalent in the peer group. In your school, pupils learning EAL may be in history classes with peer groups similar to the following.

A first language shared by a majority

The *majority* of pupils *share* a common home language and cultural identity other than English. This is a common experience in many inner-city schools. The first language then becomes the *lingua franca* of the school and there is a particular onus on teachers who become the sole role models of spoken standard English for the pupils in their classes. Using their first language may be helpful for pupils in the early months of acquiring English. Clear expectations that *all* pupils rehearse and use English as the target language for learning in the classroom need to be established.

A first language in common

There are just one or two other pupils with a shared home language in common in the class. Such pupils may be able to support each other's understanding through use of their first language to explore concepts and ideas before moving into use of English.

A range of languages and cultures

There are other pupils learning EAL in the class but from *different language* and cultural groups. The teacher will be able to maximise discussions about how different languages work and for all pupils to use their knowledge to compare them in developing English.

'Isolated learners'

The pupil is the *only* learner of EAL in the class or a speaker of a language not represented elsewhere in the school – an 'isolated learner'. The pupil will be totally immersed in an English-speaking environment at school but may not feel included. It may be some time before the pupil builds the confidence to risk saying anything in English.

Pupils' prior experiences of learning

The rate at which a pupil learning EAL is likely to make progress in history classrooms can be determined by their prior experiences of learning.

Little or no prior formal schooling

Pupils may be disadvantaged though their lack of knowledge and understanding about expectations of learning at school. They may not be literate in a standard first language so will be learning to read and write for the first time in an additional language. Some pupils entering Key Stage 3 classes may also be asylum seekers and have limited or interrupted experiences of schooling.

Some education in the UK or overseas, but with significant gaps in formal schooling

Pupils may require considerable support to consolidate and transfer key English skills.

Experience of different education systems in two or more countries

Pupils may not be used to expectations that they play an active part in lessons.

Full primary schooling (six years or longer) in the UK

The pupils should be as literate and fluent in English as their peer group, although their spoken and written English may still show some non-native errors.

Full formal education abroad

Pupils who have received full education abroad are likely to be fluent and literate in a standard language. This advantage will support a speedy transfer into history lessons.

Availability of classroom support

History teachers *may* have the added bonus of additional support for EAL learners in their classes. The provision of support in terms of personnel and frequency will vary from school to school.

Support from an EMA-funded specialist teacher

Agree who are the targeted pupils for support. Plan jointly for a full partnership role for both teachers. Decide who will do what during the course of the lesson (e.g. model writing, devise and resource starter, guided groups). Share evaluation, marking and target setting.

Support from an EMA-funded classroom assistant in the lesson

Negotiate with the assistant a clear, agreed role in supporting you with teaching, supporting and assessing targeted pupils learning EAL.

Support from someone who speaks the pupil's home language in the lesson

This is valuable in supporting pupils who are inexperienced in English and in helping you to assess what they know and can do in their first language.


Support from teacher/adviser with planning and resources outside the lessonUtilise their expertise and knowledge of pupils learning EAL to help you plan for inclusion.

Support for all lessons with a particular class or year group for a specified period of time

This resource should give considerable added value to the pupils in the class. Maximise the opportunities to plan, teach and assess collaboratively as above.

Support for some history lessons with one class in the week

Plan specific activities particularly relevant for pupils learning EAL within this lesson.



discussion points

Pupils learning English: some considerations

- A school's population can change over time. Which of the descriptions on pages 5 and 6 most closely fit pupils learning EAL in your school? Are these the same in all classes across Years 7, 8 and 9?
- What support is available to your department at Key Stage 3? How is this allocated? How is it used by the department or individual teachers?



Frequently asked questions

This section looks at some frequently asked questions and possible answers.

- **Q** What provision and support can be made for 'new arrivals' in and outside history lessons?
- An induction programme including being paired with a 'buddy' and being given a booklet introducing pupils to the school's staff, rules and routines can be organised. In addition, a dictionary and support materials for key history lessons, including visuals and sentence starters, can be used.
- **Q** We don't have any support in class. How can we help pupils learning EAL in our lessons?
- A It is often the case that there are no support teachers or assistants working in history lessons. However, it will be possible to use the expertise and personnel in the EMA team in school or in the LEA to help you plan ways in which pupils learning EAL can reach their maximum levels of attainment in history.
- **Q** How can teachers find time to plan alongside support teachers and assistants who support them for part of the week?
- A It is difficult to find time for planning, but even a short discussion or brief planning session can be beneficial. If time cannot be found, sharing medium-term plans with support staff can help them to understand the context of their work. In addition, if short-term plans state how support staff should be deployed and how they should work in lessons, this can greatly enhance their effectiveness.
- **Q** Can flexible groupings be provided to ensure that pupils learning EAL are not constantly placed in lower-ability groups or with pupils who have special educational needs in class or withdrawn from lessons inappropriately?
- A This is a key issue: groupings should always be flexible, determined by the objective of the lesson and how pupils can be supported in achieving it. For example, it is unlikely that the reading, writing, speaking and listening groups would be the same for many pupils, but this will be particularly true for pupils learning EAL, who will be more proficient in spoken English.
 - It is also of paramount importance that pupils who are learning English have the opportunity to hear positive English language models. Groupings need to be managed carefully to ensure that this happens.
- **Q** Pupils often use their first language between themselves in class. I know that in theory this is OK but I have a feeling that often they do so to exclude others. Neither am I sure that they are 'on task' all the time. What is appropriate?
- A Class rules, including those for talk tasks, need to be crystal clear and negotiated with pupils. The use of English as the target language for learning is expected at all times unless you expressly suggest that particular pupils work in their first language for a clearly defined purpose.



Supporting teaching and learning

Here are some suggestions to ensure that teaching supports pupils learning EAL in history lessons. They are focused on pupils who have been learning English for a minimum of two years and who are underperforming. Most of the suggestions do not require separate planning or provision but are examples of effective teaching and learning that will be particularly supportive of pupils learning EAL. In each section additional suggestions are made for where extra support is available.

Before the lesson

- Seek advice from specialist staff; plan together where possible (see the school example below).
- Check that learning objectives are clearly planned to build on prior attainment. Display them and refer to them during the lesson.
- With additional support it may be appropriate to pre-teach key vocabulary, read a piece of text in advance, or provide additional visual materials. This is particularly helpful when the reading of text during the lesson is going to be fairly rapid, for example, when reading a section in a textbook.
- Plan for the deployment of additional adults. Short-term planning should clearly define the roles of all adults and with whom they will be working; this is especially helpful when planning guided work.
- Plan structured lessons that offer additional support for pupils learning EAL to enable them to meet the lesson objectives and expected outcomes.
- Decide how to group pupils for the main part of the lesson. Identify targeted pupils.
- Identify talk activities, ensuring groups provide peer support wherever possible. Assign roles carefully and support active listening. Module 7 of the *Literacy across the curriculum* training file offers many helpful examples of pupil groupings and strategies.
- Select which pupils or groups to ask to feed back to the class in the plenary (remember to tell the pupils at the start of the lesson).
- Provide additional support and plan questions for the plenary to enable pupils to contribute a full response, rather than a one-word answer.

school example


Using support from an EAL department in planning for pupils learning EAL

Departments in Plumstead Manor School, in Greenwich, London, bid for support from the language development department. This support can take place in classrooms and also can help subject teachers plan for pupils learning EAL.

The history department bid for support in planning to develop Year 9 pupils' literacy skills in history. The support focused on the development of visual materials to aid the learning of new words and ideas in the context of the study of the twentieth-century world. The department particularly wanted to broaden teaching skills and awareness of what was needed to develop the learning of history and promote the highest levels of attainment for pupils learning EAL. There was no support in lessons, but the help with preparing appropriate materials contributed to supporting pupils learning EAL to raise their attainment in history.

During starter activities

- Pair a pupil learning EAL with a 'buddy' or sympathetic peer so that the pupil can receive help with 'oral rehearsal' of contributions.
- Make the starter activity 'concrete': for example, matching vocabulary or grouping similar words. Whiteboards are useful as they provide a link between talk and writing, allowing pupils to try out their ideas without errors being permanent.
- Differentiate questioning to ensure that all are engaged and appropriately challenged or supported.



With classroom support

- Ask an additional adult to pre-teach and prompt for 'show me' activities; correct and ask the pupil to try again.
- Ask the additional teacher or assistant to run the starter activity while you work with a group of pupils learning EAL.
- Ask an additional adult to assess pupils' responses while you run the starter.

During main teaching activities

Teacher introduction

- Make clear the context for learning and relate this to pupils' prior knowledge and experience where possible.
- Use visual clues and pictures to help make the meaning clear.
- Make the introduction interactive so that it encourages questioning and discussion.
- Build in opportunities for pupils to have oral language modelled and to rehearse what they will say before they are expected to respond to the whole class.
- Build in brief 'thinking time': it allows pupils learning EAL to reflect on the question before answering. The 'Questioning' module of the Key Stage 3 Strategy foundation subjects training materials includes some helpful guidance.

With classroom support

- Work collaboratively model speaker/listener roles to pupils and make explicit the criteria for successful speaking and listening.
- Use the expertise of specialist staff to model language features of shared reading or writing.
- Set explicit listening tasks using key words or a listening frame.
- Read text with pupils in advance of the lesson.
- Provide a copy of the text or extract with key words and features already highlighted in colour for pupils.
- Where appropriate, the support teacher could encourage pupils to use their first language.

Development: the main part of the lesson

- Group pupils thoughtfully and with different pupils for different purposes, such as providing a good peer model of language use.
- Planning for a guided group with pupils learning EAL will allow them to show what they know through more extended talk in a small supportive group. It will also enable focused teaching and assessment of learning needs.
- Make clear to groups what individual contributions are expected allocate roles carefully. This is especially important in group discussion or in other group work, where a teacher may not be supporting.
- Allow pupils, particularly at the early stages of fluency in English, to talk or write in their first language, particularly when planning writing or attempting to respond to questions on a text.
- Ensure that purposeful talk and rehearsal are built into tasks.
- Provide matching, grid or DARTs type activities with some completed parts as a model. Make sure that the task requires some collaborative investigation and is not too easy.
- In group writing, provide appropriate support, writing frames, talk frames, word lists etc. These are particularly helpful when pupils are developing an extended piece of writing, where the language may be unfamiliar.
- Avoid worksheet tasks that limit talk or investigation and inadvertently result in independent work.

With classroom support

- Work collaboratively with specialist staff in preparing group activities and in allocating pupils to groups.
- Be explicit about the role of the additional adult for example, running a second guided group, supporting a pupil within a group, or working generally with the whole class.

classroom example

Using a writing frame

The history department at Mulberry School in Tower Hamlets, London, was developing the idea of 'bias' as part of their work on understanding interpretations of the past. They worked with the EAL department to produce the following frame to help pupils in Year 7 select the most appropriate vocabulary to complete a newspaper report on the Battle of Hastings.

A newspaper report of the Battle of Hastings


Vocabulary for a biased report

Use some of these words and phrases to improve your report.

A Saxon report	A Norman report
glorious victory over Hardraada	our brave/brilliant leader
poor Harold	clever plans/strategy
tired/exhausted	resisted the first attack
Harold's brave men	our ingenious (very clever) trick
courageous fighting	crafty cavalry
took up a strong position	slow Saxons
at a disadvantage	the weak English army
even though	defenceless
In spite of	lost/wasted their advantage
hateful/sly/wicked/evil Normans	superior tactics
foreigners	glorious victory

During plenaries

- Ensure pupils have a role and opportunity to contribute to feedback.
- Tell individual pupils at the beginning of the lesson if they are going to be expected to speak in the plenary. This will give them time to plan for it.
- Make explicit how presentations to the rest of class are delivered for example, standing up, facing the class and speaking so that others can hear.
- Encourage pupils to talk about what they have learned and how they learned ituse talk prompts or frames.
- Differentiate questioning.
- Use 'sentence starters' to encourage pupils to summarise what they have learned and record it.
- Use opportunities to revise and consolidate new and/or key vocabulary.



discussion points

Supporting teaching and learning

- Identify which of the suggestions for starter activities, for main teaching activities and for plenaries are already strong features of teaching history to pupils learning EAL in your school.
- Identify which suggestions you would like to develop further in your teaching.
- Prioritise these suggestions and agree how you will put them into action.

Speaking and listening

Talk is a vital part of the acquisition of any language. As part of the process, oral rehearsal is essential to support the development of English use for pupils learning EAL. It is also an important factor in developing thinking and understanding. Pupils who engage in exploratory talk, using the metacognitive process of 'thinking out loud' by sharing their reasoning with their peers, are more likely to understand, develop and internalise related concepts.

Typical exchanges during collaborative tasks might include rehearsal of language structures for questioning, explaining, advising, arguing a case, reflecting, predicting, empathising or formulating hypotheses. These will need to be modelled by the teacher beforehand.

Involve pupils in establishing clear organisational routines and ground rules for talk activities in your classroom early in the year and reinforce them regularly.

Strategies to develop speaking and listening

- Make oral language structures explicit in lesson objectives and planning.
- Model and explain the purpose and form of language structures involved in talk activities.
- Set expectations for using formal language in presentations and model it first.
- Ensure your questions encourage full responses rather than one-word answers.
- Wait more than 15 seconds for a pupil learning EAL to answer questions or, better still, ask them to rehearse a response quickly with a talk partner and come back to them.
- Suggest that peer first-language speakers rehearse ideas in their first language before moving into English.
- Group and regroup pupils with clear criteria related to the lesson's objectives and available peer support.
- Use drama to support pupils' understanding of and engagement in reading.
- Create opportunities for pupils to be active listeners: invite comments from a range of pupils, asking questions and expecting pupils to ask questions for themselves.
- Provide a purpose for listening. For example, pupils watching a video could be told to listen for certain things: 'This part of the video gives three reasons why William of Normandy won the battle of Hastings. Listen carefully to see if you can spot them.'
- Provide a listening frame for pupils to use if they have to listen for a prolonged length of time, such as when watching a video.

classroom

Using a listening frame

Pupils in Year 9 have been studying life in the trenches during the 1914 – 18 war. They are working in pairs to plan written accounts of life in the trenches. The teacher has modelled the specific vocabulary needed for the task and important words are displayed in the classroom.

Pupils are now going to watch a video about life in the trenches. Each pupil learning EAL has been paired with a pupil who is fluent in English. Each pair has been given a listening frame to help them focus on the information they need. Working in pairs supports language development through discussion.

Life in the trenches

This grid will help you to take notes from the video.

- READ the questions before you start watching and listening to the video.
- THINK about what you have to find out.
- FILL in the grid with your partner.
- REMEMBER to write in note form.

Sentry duty Why did the lookouts have to use a periscope?	Write as many reasons as you can.
Night-time activities Groups of men carried out essential activities at night. Four of the groups were: • ration party • water party • wiring party • patrol	Write here what each party of men did.
Weather What does one speaker say about the effects of the weather on conditions in the trenches?	
Movement One speaker says it took his detachment 3 hours to move only 3 miles. Why did it take so long?	

discussion points

Speaking and listening

- How do you currently involve your bilingual pupils in speaking and listening activities?
- Do you build in appropriate opportunities for pupils to use their first language?
- Discuss ways in which you could strengthen speaking and listening skills and agree on at least three approaches that could be further developed in history lessons in your school.

Reading

Pupils learning history are often expected to read texts in order to extract information from them. Reading for information requires the reader to be able to focus on the specific information they need to complete the task they have been set. Many pupils learning EAL are likely to need continuing support to access meaning and use the information in the texts provided in history lessons. The *Literacy across the curriculum* folder has two useful modules on reading that provide further guidance: module 5, 'Active reading strategies', and module 6, 'Reading for information'.

Pupils learning EAL will need structured support and active tasks to help them to begin to engage with text and to utilise a range of strategies for reading for different purposes. Depending on their previous experience, confusions can arise with the following:

- cultural references for example, references to common aspects of life in Britain today and in the past, which may be unfamiliar;
- the use of written sources from periods in the past where the use of English is different from the way the language is used today;
- reference in text, where meaning is carried across sentences and paragraphs through reference (to previously stated nouns) using pronouns (it, they, he, she);
- meaning carried through the use of complex sentences or clause construction in some texts;
- imagery metaphors, similes, idiomatic phrases;
- use of the passive voice, particularly in history textbooks and reference materials;
- contextual definitions of words that can have different meanings from those encountered elsewhere, such as depression;
- subject-specific vocabulary and technical terms which have very specific meanings.

Strategies to develop reading

- Model strategies for reading texts for example, skimming, scanning, reading on, using images, subheadings etc. during whole-class sessions and in guided reading groups. Be explicit in describing the strategies you are using as you model them. For example, draw reference links with arrows or mark textual clues in colour. Relate this to the lesson objectives and to the purpose for reading.
- Provide a 'translation' of a linguistically complex written historical source opposite the source itself.
- Use strategies which help to structure reading, such as DARTs (directed activities related to text). These help pupils to access text and focus on the information they need. They also allow pupils' reading skills and needs to be assessed. DARTs should be used as part of interactive whole-class teaching and collaborative group and paired work so that pupils can try out their ideas orally. Examples of DARTs include:
 - sequencing;
 - prioritising;
 - matching pictures to text;
 - matching phrases to definitions;
 - matching examples of cause and effect;
 - filling in gaps in text;

- the use of true/false statements;
- matching concepts to examples;
- sorting to determine which information is not needed for a piece of work;
- grouping information together to identify similarities and differences between key words and phrases.

classroom example

Supporting pupils in grouping and classifying written information

Year 9 pupils studying the 1914–18 war have been provided with an 'odd one out' activity to help them sort information and identify similarities and differences between them.

Pupils, working in pairs, are given a series of numbered cards with information about aspects of life in the trenches and a grid with groups of three numbers identified.

Statements	Odd one out	Extra statement	Group heading
3, 12, 6			
1, 5, 9			
2, 4, 7			
8, 10, 11			

They have to discuss the information provided in the groups of three cards and decide which card doesn't fit and why. They enter this number in the 'Odd one out' column. They then include statements of their own which match the two they have grouped together; they could find this extra statement from textbooks or other written material. They then have to decide on a group heading for each set of cards.

This encourages the pairs to talk and helps pupils to become more familiar with the meanings of subject-specific words and phrases. At a simple level it helps pupils to classify and categorise what the statements on the cards have in common. At a more advanced level it helps pupils to see the 'big picture' by helping them to identify similarities and differences between key features of the topic being studied.

discussion points

Reading

- Which aspects of reading do your pupils learning EAL find particularly challenging?
- What do you currently do to support them with reading tasks in your lessons?
- Do you provide opportunities for analysis of text to promote more independent study for pupils learning EAL?
- Identify which suggestions listed above could be developed further in your teaching.

Writing

Many pupils learning EAL may experience and demonstrate particular difficulty in their writing. Oral language use may be more fluent and mislead teachers as to the amount of specific targeted teaching required for written expression. In general, as for formal speaking and reading, the processes of writing need to be explicitly modelled by the teacher and supported through collaborative activities and guided group work. After this experience, carefully planned frames and sentence starters can support pupils toward independent writing.

Pupils will also need to experience reading good clear examples of the kind of writing which is required for the task. Writing activity needs to be preceded by purposeful talk so that pupils can hear and rehearse some of the sentences they will need in order to develop a mental model ('a voice in the head') of the English structures required.

Pupils learning EAL may show patterns of error when writing in English in their history lessons which are related to their experience of the structures of their first language. Teachers should sample pupils' work and read it carefully in order to detect any patterns of error which can then be discussed with the pupil concerned.

Strategies to develop writing

- Modelled writing: demonstrate how writing is composed and refined, especially at word and sentence levels.
- Shared writing: include pupils in a shared writing activity to which they contribute, to support and shape their first attempts at writing in a whole-class context.
- Shared reading of pupils' writing: explicitly identify successful conventions.
- Guided writing: this allows pupils' writing targets to be addressed through interactive focused teaching.
- "Scaffold" writing through writing frames etc. It is important that 'scaffolding' is scaled down and removed once it is no longer necessary.
- Structured questions will allow answers to be combined as continuous prose.
- Provide paragraph headings.
- Diagnostic marking: ascertain the most commonly made errors by close-marking pupils' work. These can indicate writing targets for individuals or groups of pupils.



classroom example

A 'scaffold' to help pupils prepare for extended writing

Pupils in Year 8 are preparing to write about King Philip of Spain's reasons for sending the Armada. They have been given information about the Armada on cards before they complete the grid below. The task is in three stages:

- a sorting exercise in which pupils are given information on cards to sort into the different reasons why Philip of Spain sent the Armada to Britain;
- a stage where they sort the cards into more important and less important points;
- writing about their findings (some pupils would be given a writing frame to help them to structure their writing).

King Philip of Spain's reasons for sending the Armada to Britain

Personal reasons	Political reasons
Economic reasons	Religious reasons

King Philip sent the Armada to Britain for a number of reasons.

• Firstly, there were **personal** reasons. These were _____

Next, there were **political** reasons.
 These were ______

• Then there were **economic** reasons. These were _____

• Lastly, there were **religious** reasons. These were _____

The most important of these reasons is _____

I think this because _____

discussion points

Writing

- Which aspects of writing do your pupils learning EAL find particularly challenging?
- What do you currently do to support them with writing tasks in your lessons?
- Identify which suggestions listed above could be developed further in your teaching.

Resources and further reading

Educational inequality: mapping race, class and gender, D. Gilborn and H. Mirza (Ofsted, 2000; ref: HMI 232)

Inclusive schools, inclusive society, R. Richardson and A. Woods (Trentham Books, 1999)

Literacy across the curriculum (DfES ref: 0235/2001)

Key Stage 3 National Strategy *The foundation subjects training folder* (DfES ref: 0350/2002)

Managing support for the attainment of pupils from minority ethnic groups (Ofsted, 2001)

Planning for bilingual learners, Maggie Gravelle (ed.) (Trentham Books, 2000)

Raising aspects of ethnic minority achievement (DfES ref: 0639/2001)

Securing improvement: the role of subject leaders (DfES ref: 0102/2002)

Supporting bilingual learners in schools, Maggie Gravelle (Trentham Books, 2001)

Supporting refugees in 21st century Britain, J. Rutter (Trentham Books, 2001)

Websites

This small selection of websites offers a range of different types of support. Numerous commercial materials can be found via the Internet by using one of the commonly used search engines and searching for 'inclusion'.

General advice on inclusion and availability of resources

www.becta.org.uk inclusion.ngfl.gov.uk

Resource materials, including translation sites and foreign-language resources such as newspapers

www.linguanet.org.uk

www.bbc.co.uk

www.yourdictionary.com

www.onlinenewspapers.com

Disclaimer

The Department for Education and Skills wishes to make clear that the Department and its agents accept no responsibility for the actual content of any of the materials suggested as information sources within this document, whether these are in the form of printed publications or on a website.



DfES Publications Tel: 0845 60 222 60 Fax: 0845 60 333 60 Textphone: 0845 60 555 60 Email: dfes@prolog.uk.com Ref: DfES 0656/2002

© Crown copyright 2002

Produced by the Department for Education and Skills

Extracts from this document may be reproduced for non-commercial or training purposes on the condition that the source is acknowledged

www.standards.dfes.gov.uk/keystage3 www.dfes.gov.uk







